

第3 水産物部

1 平成27年度概況

(1) 総取扱高

本年度の開市日数は270日、総取扱数量は14,214,949kgで前年度対比は97.7%、総取扱金額は14,540,940,052円で前年度対比は101.9%であった。

一ヶ月平均取扱数量は1,184,579kgで、最高は12月の1,418,618kg、最低は1月の917,750kgであった。

また、一日平均取扱数量は52,648kgで、一日平均取扱金額は53,855,334円であった。

種別取扱数量では、鮮魚は6,512,934kgで前年度対比92.3%、冷凍は3,806,283kgで前年度対比104.1%、塩干・加工品は3,895,732kgで前年度対比101.6%となっている。

また、種別取扱金額では、鮮魚は5,896,868,576円で前年度対比100.3%、冷凍は4,306,686,219円で前年度対比105.0%、塩干・加工品は4,337,385,257円で前年度対比101.2%となっている。

(2) 出荷地別取扱状況

順位	取扱数量		取扱金額	
	出荷地	割合	出荷地	割合
1	宮城	25.3	宮城	22.0
2	東京	12.7	東京	17.5
3	福島	11.8	福島	11.9
4	千葉	11.4	千葉	8.8
5	茨城	6.4	北海道	6.6
6	青森	5.7	茨城	5.5
7	北海道	4.9	青森	4.8
8	岩手	3.2	静岡	3.9
9	静岡	3.2	新潟	2.1
10	新潟	2.3	岩手	2.1
11	群馬	1.4	三重	1.4
12	三重	1.2	兵庫	1.4
13	愛媛	1.1	福岡	1.3
14	兵庫	1.0	愛媛	1.2
15	福岡	0.9	沖縄	1.1
	計	92.5	計	91.6

(3) kgあたりの平均単価

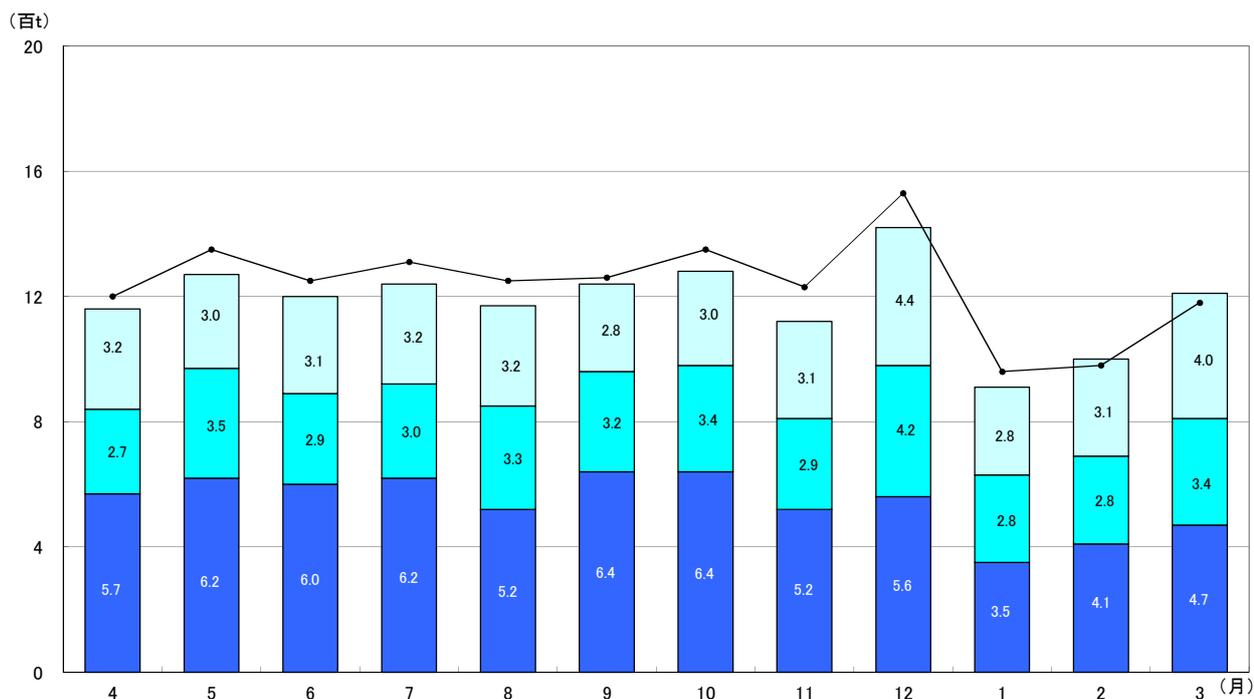
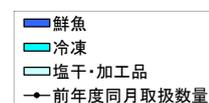
本年度の総平均単価は1,023円で前年度対比104.3%、種別にみると鮮魚は905円で前年度対比108.5%、冷凍は1,131円で前年度対比100.9%、塩干・加工品は1,113円で前年度対比99.6%となっている。

2 取扱

(1) 総括表

区分		合計	4月	5月	6月	7月	8月
開市日数		270日	22日	22日	22日	24日	23日
合計	年間取扱高	数量 14,214,949 金額 14,540,940,052 単価 1,023	数量 1,166,249 金額 1,150,732,795 単価 987	数量 1,267,649 金額 1,194,469,515 単価 942	数量 1,198,805 金額 1,125,622,156 単価 939	数量 1,239,810 金額 1,249,052,785 単価 1,007	数量 1,171,383 金額 1,295,677,003 単価 1,106
	一日平均取扱高	数量 52,648 金額 53,855,334	数量 53,011 金額 52,306,036	数量 57,620 金額 54,294,069	数量 54,491 金額 51,164,643	数量 51,659 金額 52,043,866	数量 50,930 金額 56,333,783
鮮魚	数量	6,512,934	572,681	617,173	601,003	618,120	520,906
	金額	5,896,868,576	496,770,238	521,995,742	477,746,603	478,479,060	536,793,409
	単価	905	867	846	795	774	1,030
冷凍	数量	3,806,283	272,533	349,157	288,210	303,901	327,083
	金額	4,306,686,219	306,963,584	341,431,636	317,575,030	417,009,116	384,808,382
	単価	1,131	1,126	978	1,102	1,372	1,176
塩干・加工品	数量	3,895,732	321,035	301,319	309,592	317,789	323,394
	金額	4,337,385,257	346,998,973	331,042,137	330,300,523	353,564,609	374,075,212
	単価	1,113	1,081	1,099	1,067	1,113	1,157

ア 月別取扱数量推移図

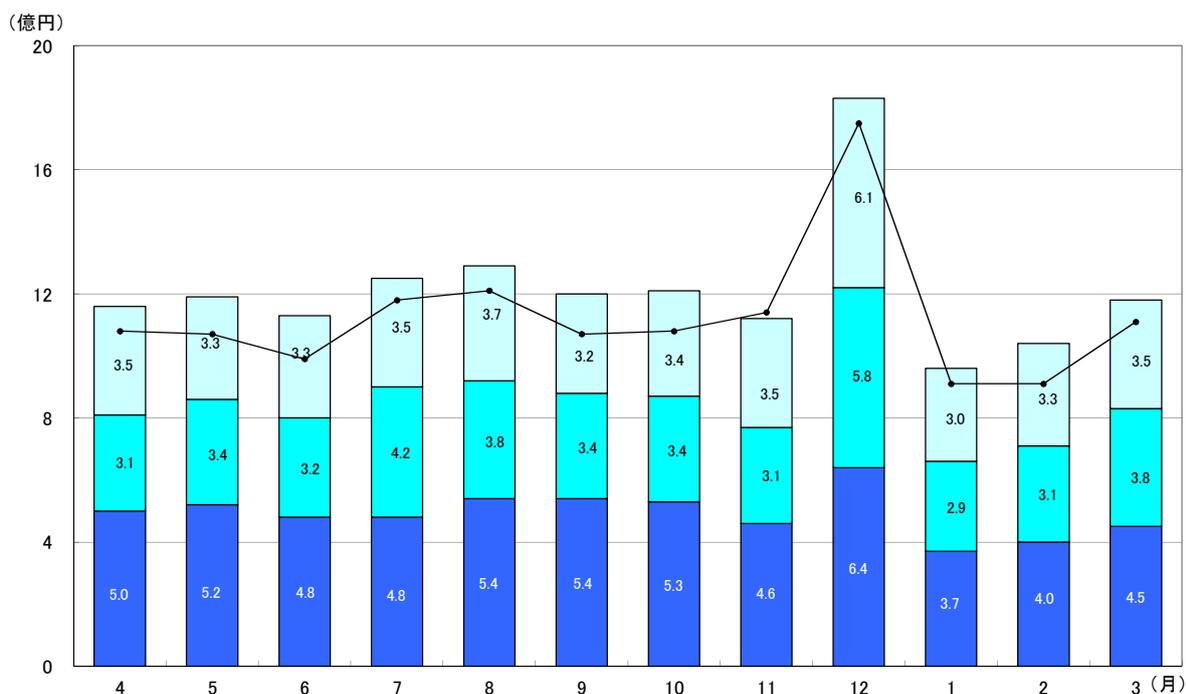
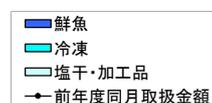


概況

単位：数量…kg／金額・単価…円

9 月	10 月	11 月	12 月	1 月	2 月	3 月
23 日	24 日	21 日	25 日	20 日	21 日	23 日
1,245,163	1,280,071	1,114,147	1,418,618	917,750	991,530	1,203,774
1,194,664,157	1,211,515,375	1,120,632,427	1,827,817,456	956,229,818	1,034,874,665	1,179,651,900
959	946	1,006	1,288	1,042	1,044	980
54,138	53,336	53,055	56,745	45,888	47,216	52,338
51,941,920	50,479,807	53,363,449	73,112,698	47,811,491	49,279,746	51,289,213
637,523	643,759	520,314	555,982	350,240	408,191	467,042
540,558,199	531,241,742	458,632,350	635,810,822	368,677,958	396,423,454	453,738,999
848	825	881	1,144	1,053	971	972
323,797	336,331	286,251	417,813	284,949	277,945	338,313
337,413,522	337,896,097	311,902,939	579,701,836	285,234,573	308,337,252	378,412,252
1,042	1,005	1,090	1,387	1,001	1,109	1,119
283,843	299,981	307,582	444,823	282,561	305,394	398,419
316,692,436	342,377,536	350,097,138	612,304,798	302,317,287	330,113,959	347,500,649
1,116	1,141	1,138	1,377	1,070	1,081	872

イ 月別取扱金額推移図



(2) 県内・県外別取扱高表

区 分		合 計	4 月	5 月	6 月	7 月	8 月	
合 計	数量	14,214,949	1,166,249	1,267,649	1,198,805	1,239,810	1,171,383	
	金額	14,540,940,052	1,150,732,795	1,194,469,515	1,125,622,156	1,249,052,785	1,295,677,003	
小 計	県 内	数量	1,678,050	133,662	138,240	151,358	145,124	135,756
		金額	1,726,068,081	129,292,142	142,877,804	133,575,065	139,672,518	160,310,852
	県 外	数量	12,536,899	1,032,587	1,129,409	1,047,447	1,094,686	1,035,627
		金額	12,814,871,971	1,021,440,653	1,051,591,711	992,047,091	1,109,380,267	1,135,366,151
鮮 魚	県 内	数量	687,958	47,388	58,627	76,325	70,494	56,651
		金額	589,674,789	42,477,752	49,556,657	50,950,940	51,132,999	60,789,192
	県 外	数量	5,824,976	525,293	558,546	524,678	547,626	464,255
		金額	5,307,193,787	454,292,486	472,439,085	426,795,663	427,346,061	476,004,217
冷 凍	県 内	数量	561,100	52,333	46,733	41,849	41,740	45,077
		金額	575,627,599	46,126,667	50,696,143	41,830,217	45,458,033	53,377,384
	県 外	数量	3,245,183	220,200	302,424	246,361	262,161	282,006
		金額	3,731,058,620	260,836,917	290,735,493	275,744,813	371,551,083	331,430,998
塩 干 加工品	県 内	数量	428,992	33,941	32,880	33,184	32,890	34,028
		金額	560,765,693	40,687,723	42,625,004	40,793,908	43,081,486	46,144,276
	県 外	数量	3,466,740	287,094	268,439	276,408	284,899	289,366
		金額	3,776,619,564	306,311,250	288,417,133	289,506,615	310,483,123	327,930,936

(3) 委託・買付別取扱高表

区 分		合 計	4 月	5 月	6 月	7 月	8 月	
合 計	数量	14,214,949	1,166,249	1,267,649	1,198,805	1,239,810	1,171,383	
	金額	14,540,940,052	1,150,732,795	1,194,469,515	1,125,622,156	1,249,052,785	1,295,677,003	
小 計	委 託	数量	6,004,563	515,889	584,586	579,530	568,803	475,058
		金額	4,844,763,648	406,203,046	441,804,521	411,325,917	383,317,880	424,082,132
	買 付	数量	8,210,386	650,360	683,063	619,275	671,007	696,325
		金額	9,696,176,404	744,529,749	752,664,994	714,296,239	865,734,905	871,594,871
鮮 魚	委 託	数量	4,997,313	429,441	502,666	498,103	495,716	398,490
		金額	3,886,959,760	327,273,515	366,135,364	336,620,241	314,002,137	348,610,796
	買 付	数量	1,515,621	143,240	114,507	102,900	122,404	122,416
		金額	2,009,908,816	169,496,723	155,860,378	141,126,362	164,476,923	188,182,613
冷 凍	委 託	数量	40,420	2,134	4,081	3,261	2,606	4,673
		金額	29,349,397	1,619,681	2,968,429	2,304,842	2,014,457	3,341,566
	買 付	数量	3,765,863	270,399	345,076	284,949	301,295	322,410
		金額	4,277,336,822	305,343,903	338,463,207	315,270,188	414,994,659	381,466,816
塩 干 加工品	委 託	数量	966,830	84,314	77,839	78,166	70,481	71,895
		金額	928,454,491	77,309,850	72,700,728	72,400,834	67,301,286	72,129,770
	買 付	数量	2,928,902	236,721	223,480	231,426	247,308	251,499
		金額	3,408,930,766	269,689,123	258,341,409	257,899,689	286,263,323	301,945,442

単位：数量…kg／金額…円

9 月	10 月	11 月	12 月	1 月	2 月	3 月
1,245,163	1,280,071	1,114,147	1,418,618	917,750	991,530	1,203,774
1,194,664,157	1,211,515,375	1,120,632,427	1,827,817,456	956,229,818	1,034,874,665	1,179,651,900
119,128	153,559	137,258	196,575	114,073	121,804	131,513
126,135,536	135,136,711	124,896,463	240,610,950	124,867,956	131,864,721	136,827,363
1,126,035	1,126,512	976,889	1,222,043	803,677	869,726	1,072,261
1,068,528,621	1,076,378,664	995,735,964	1,587,206,506	831,361,862	903,009,944	1,042,824,537
47,670	83,101	66,880	63,221	35,286	36,418	45,897
44,387,531	54,748,127	43,034,856	73,286,141	37,530,900	35,712,900	46,066,794
589,853	560,658	453,434	492,761	314,954	371,773	421,145
496,170,668	476,493,615	415,597,494	562,524,681	331,147,058	360,710,554	407,672,205
40,193	37,918	38,431	68,404	44,989	54,186	49,247
41,883,567	37,531,164	40,390,171	68,858,128	44,814,612	55,657,917	49,003,596
283,604	298,413	247,820	349,409	239,960	223,759	289,066
295,529,955	300,364,933	271,512,768	510,843,708	240,419,961	252,679,335	329,408,656
31,265	32,540	31,947	64,950	33,798	31,200	36,369
39,864,438	42,857,420	41,471,436	98,466,681	42,522,444	40,493,904	41,756,973
252,578	267,441	275,635	379,873	248,763	274,194	362,050
276,827,998	299,520,116	308,625,702	513,838,117	259,794,843	289,620,055	305,743,676

単位：数量…kg／金額…円

9 月	10 月	11 月	12 月	1 月	2 月	3 月
1,245,163	1,280,071	1,114,147	1,418,618	917,750	991,530	1,203,774
1,194,664,157	1,211,515,375	1,120,632,427	1,827,817,456	956,229,818	1,034,874,665	1,179,651,900
555,190	583,732	452,755	509,725	345,430	389,431	444,434
431,320,797	442,947,343	372,941,663	517,449,008	309,598,928	331,989,046	371,783,367
689,973	696,339	661,392	908,893	572,320	602,099	759,340
763,343,360	768,568,032	747,690,764	1,310,368,448	646,630,890	702,885,619	807,868,533
482,498	503,249	374,813	387,192	261,331	303,561	360,253
364,139,705	367,615,623	299,439,530	376,249,960	235,700,867	256,079,928	295,092,094
155,025	140,510	145,501	168,790	88,909	104,630	106,789
176,418,494	163,626,119	159,192,820	259,560,862	132,977,091	140,343,526	158,646,905
3,846	2,513	3,223	4,619	2,350	3,128	3,986
2,727,731	1,883,640	2,398,158	3,292,020	1,722,869	2,289,112	2,786,892
319,951	333,818	283,028	413,194	282,599	274,817	334,327
334,685,791	336,012,457	309,504,781	576,409,816	283,511,704	306,048,140	375,625,360
68,846	77,970	74,719	117,914	81,749	82,742	80,195
64,453,361	73,448,080	71,103,975	137,907,028	72,175,192	73,620,006	73,904,381
214,997	222,011	232,863	326,909	200,812	222,652	318,224
252,239,075	268,929,456	278,993,163	474,397,770	230,142,095	256,493,953	273,596,268

3 種 別 ・ 出 荷

種別 出荷地別	合計		鮮 魚		冷 凍		塩干・加工品	
	数 量	金 額	数 量	金 額	数 量	金 額	数 量	金 額
福島	1,678,051	1,726,068,081	687,959	589,674,789	561,103	575,627,599	428,989	560,765,693
北海道	696,071	959,844,049	514,646	611,249,041	42,083	68,318,263	139,342	280,276,745
青森	814,746	692,940,102	609,260	440,782,999	88,327	61,293,252	117,159	190,863,851
岩手	457,685	298,245,875	438,803	245,770,565	10,247	26,609,173	8,635	25,866,137
宮城	3,593,350	3,197,606,602	1,195,535	958,024,852	1,293,250	1,144,066,754	1,104,565	1,095,514,996
秋田	40,205	25,861,372	12,785	8,052,525	17,052	8,909,568	10,368	8,899,279
山形	31,038	23,166,177	14,018	9,060,257			17,020	14,105,920
茨城	908,201	796,505,630	315,532	251,749,501	113,373	139,795,110	479,296	404,961,019
栃木	12,905	13,379,120	40	83,160	5,352	4,642,784	7,513	8,653,176
群馬	202,875	91,077,822	21	10,962	16,100	36,082,888	186,754	54,983,972
埼玉	21,420	26,585,805	6,269	2,497,508	5,096	4,822,410	10,055	19,265,887
千葉	1,618,558	1,283,615,886	1,222,360	881,891,695	63,633	73,361,952	332,565	328,362,239
東京	1,799,277	2,544,747,642	449,320	770,260,865	1,078,178	1,291,064,537	271,779	483,422,240
神奈川	111,399	122,433,420	38,722	42,649,793	2,603	9,657,100	70,074	70,126,527
新潟	331,698	301,417,668	14,221	9,107,786	15,808	28,014,482	301,669	264,295,400
富山	32,891	16,734,651	32,652	15,916,867			239	817,784
石川	6,535	10,197,936	1,559	1,483,424	231	374,274	4,745	8,340,238
福井	54,077	33,472,555	4,277	4,015,332			49,800	29,457,223
山梨	1,471	2,647,112	63	535,107	77	136,080	1,331	1,975,925
長野	351	874,130			351	874,130		
岐阜	35,308	69,201,588	125	366,768	35,135	68,605,062	48	229,758
静岡	457,512	561,222,175	91,500	64,711,671	258,624	366,338,937	107,388	130,171,567
愛知	69,760	81,311,766	38,569	40,151,843	64	270,907	31,127	40,889,016
三重	164,299	207,804,438	43,271	35,608,054	94,612	137,456,762	26,416	34,739,622
滋賀	2,186	1,251,143			54	19,440	2,132	1,231,703
京都	17,306	33,165,582	16,872	32,030,891	394	1,077,192	40	57,499
大阪	41,915	68,782,028	13,391	19,368,005	27,863	45,914,906	661	3,499,117
兵庫	142,090	207,574,738	53,716	73,464,463	47,046	81,278,059	41,328	52,832,216
奈良								
和歌山	741	1,374,440	369	627,102			372	747,338
鳥取	17,931	27,962,433	4,462	6,710,072	2,916	8,363,311	10,553	12,889,050
島根	10,787	12,574,133	9,346	9,896,504	649	829,122	792	1,848,507
岡山	722	782,032					722	782,032
広島	53,746	145,141,207	37,226	41,772,401	13,726	97,329,269	2,794	6,039,537
山口	63,357	69,287,847	17,112	29,874,129	448	1,229,958	45,797	38,183,760
徳島	792	932,958	792	932,958				
香川	3,602	3,545,291	584	1,226,923	1,464	795,562	1,554	1,522,806
愛媛	162,998	173,933,085	158,290	162,274,681	3,226	6,847,946	1,482	4,810,458

地 別 取 扱 高 表

単位：kg・円

種別 出荷地別	合計		鮮 魚		冷 凍		塩干・加工品	
	数 量	金 額	数 量	金 額	数 量	金 額	数 量	金 額
高知	3,875	1,091,339	3,875	1,091,339				
福岡	133,162	191,391,685	61,959	56,207,267	571	882,647	70,632	134,301,771
佐賀	25,191	77,871,352	25,131	77,842,192	60	29,160		
長崎	53,321	58,822,731	50,356	50,446,584	2,705	8,137,261	260	238,886
熊本	26,613	40,343,779	22,443	32,726,227			4,170	7,617,552
大分	47,513	40,356,445	41,948	26,557,634			5,565	13,798,811
宮崎	57,114	45,647,889	55,099	41,680,887	2,015	3,967,002		
鹿児島	90,053	92,395,693	90,053	92,395,693				
沖縄	120,255	159,750,620	118,404	156,087,260	1,851	3,663,360		
総 計	14,214,949	14,540,940,052	6,512,934	5,896,868,576	3,806,283	4,306,686,219	3,895,732	4,337,385,257
平均単価		1,023		905		1,131		1,113

4 品目別取扱高順位表

(1) (鮮魚)

数量 順位	品 目	数量(Kg)	比率(%)	金額 順位	金 額	比率(%)	平均単価
1	か つ お	1,284,389	19.7	1	757,540,051	12.8	590
2	さ ん ま	634,359	9.7	4	342,470,229	5.8	540
3	め ば ち	508,660	7.8	2	739,617,985	12.5	1,454
4	い か 類	465,825	7.2	5	273,701,347	4.6	588
5	か れ い 類	400,566	6.2	6	264,768,404	4.5	661
6	は ま ち	298,752	4.6	7	260,780,164	4.4	873
7	た い	228,146	3.5	9	220,829,350	3.7	968
8	ま ぐ ろ	206,116	3.2	3	476,029,921	8.1	2,310
9	あ じ	174,053	2.7	13	129,960,519	2.2	747
10	た こ 類	144,473	2.2	10	189,719,936	3.2	1,313
11	さ ば 類	139,223	2.1	26	49,550,056	0.8	356
12	あ さ り	125,639	1.9	18	80,842,924	1.4	643
13	ほ た て	124,518	1.9	15	113,855,318	1.9	914
14	か き	123,788	1.9	14	115,528,602	2.0	933
15	さ け	120,821	1.9	12	132,740,202	2.3	1,099
16	い わ し	120,416	1.8	23	50,986,877	0.9	423
17	た ら 類	100,182	1.5	21	51,830,017	0.9	517
18	あ ん こ う	99,077	1.5	16	107,624,561	1.8	1,086
19	し じ み	88,056	1.4	20	55,696,953	0.9	633
20	ほ っ き	81,168	1.2	25	50,395,431	0.9	621
21	き ち じ	74,815	1.1	11	152,099,328	2.6	2,033
22	ひ ら め	69,165	1.1	19	78,482,947	1.3	1,135
23	ど ん こ	57,846	0.9	32	22,134,395	0.4	383
24	は ま ぐ り	54,837	0.8	30	37,084,632	0.6	676
25	か に 類	53,331	0.8	17	91,360,949	1.5	1,713
26	わ か め	46,587	0.7	22	51,272,676	0.9	1,101
27	す ず き	36,594	0.6	31	26,097,212	0.4	713
28	き わ だ	31,884	0.5	29	39,460,608	0.7	1,238
29	う に 類	27,409	0.4	8	238,400,593	4.0	8,698

(1) (鮮魚)

数量 順位	品 目	数量(K g)	比率(%)	金額 順位	金 額	比率(%)	平均単価
30	か じ き 類	24,497	0.4	33	19,152,317	0.3	782
31	ほ う ぼ う 類	16,444	0.3	38	5,903,733	0.1	359
32	え び 類	12,555	0.2	28	43,232,877	0.7	3,443
33	こ ん ぶ	11,283	0.2	39	5,560,574	0.1	493
34	貝 焼	10,505	0.2	27	48,997,527	0.8	4,664
35	に し ん	10,182	0.2	42	3,849,146	0.1	378
36	い し も ち	9,830	0.2	43	3,109,939	0.1	316
37	さ ぎ え	9,101	0.1	35	11,319,801	0.2	1,244
38	あ わ び	7,845	0.1	24	50,738,313	0.9	6,468
39	め ん け 類	7,119	0.1	34	11,702,587	0.2	1,644
40	あ ゆ	5,230	0.1	36	7,023,605	0.1	1,343
41	こ の し ろ	3,359	0.1	40	4,291,674	0.1	1,278
42	は た は た	2,189	0.0	46	837,761	0.0	383
43	し ら う お	1,795	0.0	41	4,034,567	0.1	2,248
44	どじょう(うなぎ)	1,357	0.0	37	7,018,272	0.1	5,172
45	ま す	1,084	0.0	45	1,320,918	0.0	1,219
46	な ま こ	917	0.0	44	1,941,193	0.0	2,117
1	そ の 他 鮮 魚	259,186	4.0	1	252,175,815	4.3	973
2	そ の 他 貝 類	108,252	1.7	2	103,981,161	1.8	961
3	そ の 他 藻 類	70,568	1.1	3	67,102,225	1.1	951
4	そ の 他	18,944	0.3	4	42,712,384	0.7	2,255
	鮮 魚 計	6,512,934	100.0		5,896,868,576	100.0	905

(2) (冷凍)

数量 順位	品 目	数量(K g)	比率(%)	金額 順位	金 額	比率(%)	平均単価
1	冷 ほ っ け	461,649	12.1	5	230,607,629	5.4	500
2	冷 赤 魚	416,846	11.0	4	254,800,061	5.9	611
3	冷 さ ば	339,546	8.9	9	141,451,033	3.3	417
4	冷 か れ い	238,869	6.3	8	176,152,877	4.1	737
5	冷 さ ん ま	212,925	5.6	13	77,931,824	1.8	366

(2) (冷凍)

数量 順位	品 目	数量 (K g)	比率 (%)	金額 順位	金 額	比率 (%)	平均単価
6	冷 か つ お	194,821	5.1	7	201,333,909	4.7	1,033
7	冷 え び	192,625	5.1	1	471,273,525	10.9	2,447
8	冷 凍 め ば ち	169,624	4.5	2	352,454,152	8.2	2,078
9	冷 い か	132,998	3.5	10	130,409,152	3.0	981
10	冷 さ け	124,284	3.3	11	121,528,596	2.8	978
11	冷 凍 ま ぐ ろ 類	113,563	3.0	6	210,911,753	4.9	1,857
12	冷 か に	97,875	2.6	3	267,508,470	6.2	2,733
13	冷 き ん き	53,404	1.4	16	53,475,738	1.2	1,001
14	冷 ま す	52,244	1.4	14	72,414,460	1.7	1,386
15	冷 ほ た て	51,353	1.3	12	79,258,357	1.8	1,543
16	冷 た ら	44,544	1.2	15	68,828,346	1.6	1,545
17	冷 あ じ	41,198	1.1	22	15,011,446	0.3	364
18	冷 た い	32,299	0.8	17	40,792,374	0.9	1,263
19	冷 凍 か じ き 類	30,887	0.8	18	31,969,901	0.7	1,035
20	冷 に し ん	21,956	0.6	25	5,773,286	0.1	263
21	冷 凍 き わ だ	20,064	0.5	19	21,973,085	0.5	1,095
22	冷 た こ	15,476	0.4	20	21,679,437	0.5	1,401
23	冷 さ わ ら	10,802	0.3	23	9,252,924	0.2	857
24	冷 き す	8,545	0.2	21	17,108,960	0.4	2,002
25	冷 め ん け	7,479	0.2	24	6,541,135	0.2	875
26	冷 ブ ロ イ ラ ー	2,836	0.1	26	3,620,722	0.1	1,277
27	冷 イ ン ド ま ぐ ろ	1,141	0.0	28	1,056,672	0.0	926
28	冷 く じ ら	820	0.0	27	2,647,521	0.1	3,229
29	冷 あ ゆ	700	0.0	29	1,014,228	0.0	1,449
30	冷 メ ル ル ー サ	446	0.0	30	619,074	0.0	1,388
31	冷 す り み	48	0.0	31	43,544	0.0	907
1	冷 食 品	518,466	13.6	1	801,622,054	18.6	1,546
2	そ の 他 冷 凍	120,980	3.2	2	234,622,242	5.4	1,939
3	そ の 他 冷 貝 類	74,976	2.0	3	180,997,732	4.2	2,414

(2) (冷凍)

	冷 凍 計	3,806,283	100.0		4,306,686,219	100.0	1,131
--	-------	-----------	-------	--	---------------	-------	-------

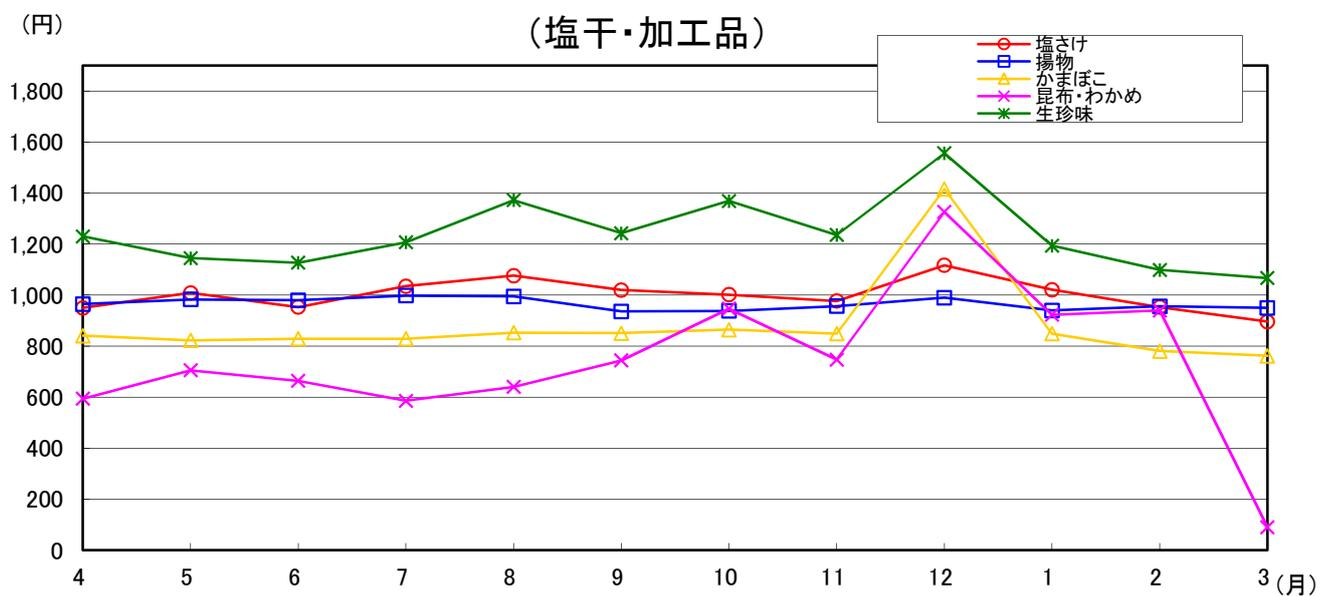
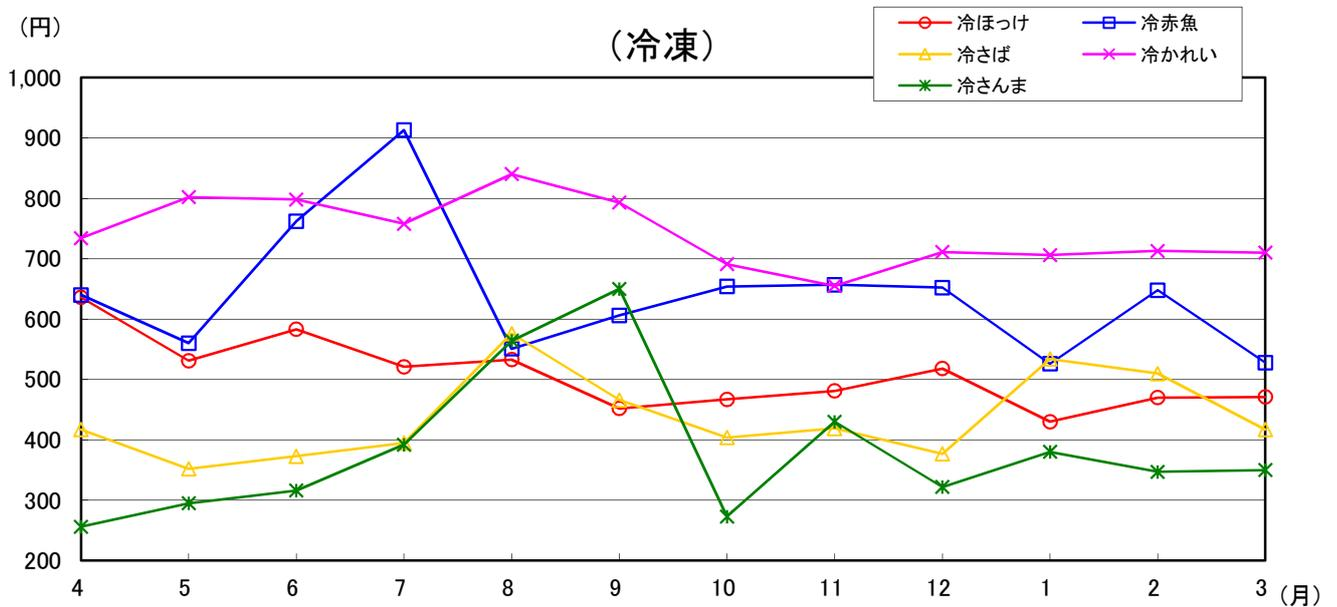
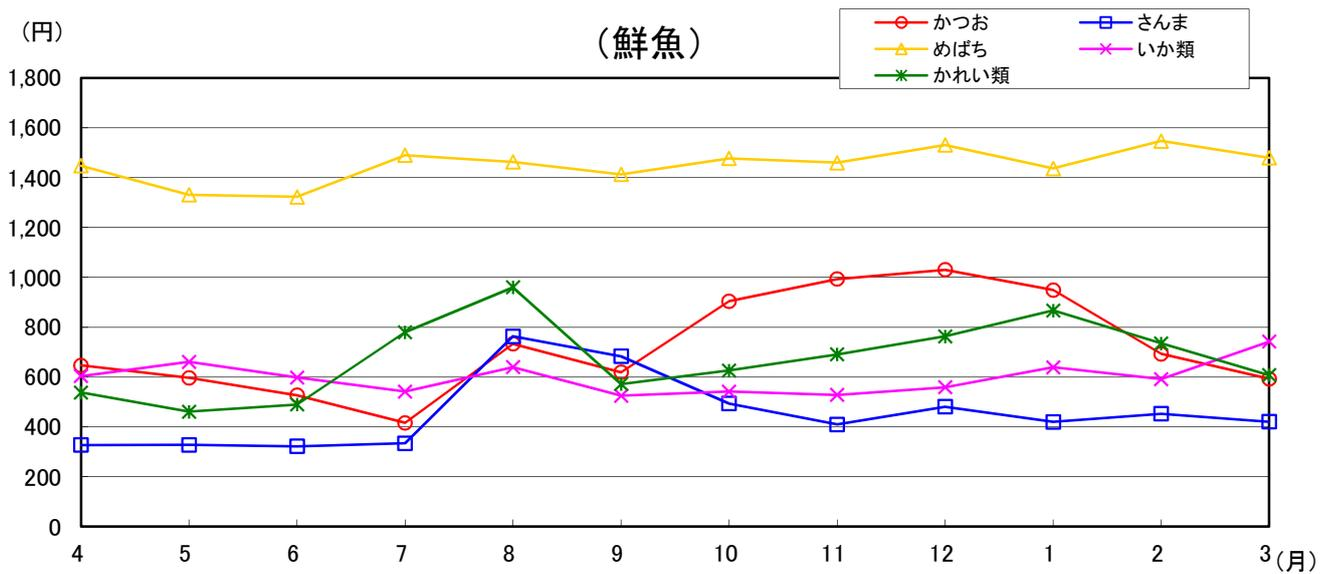
(3) (塩干・加工品)

数量 順位	品 目	数量(Kg)	比率(%)	金額 順位	金 額	比率(%)	平均単価
1	塩 さ け	491,803	12.6	1	496,895,804	11.5	1,010
2	揚 物	414,787	10.6	2	399,989,923	9.2	964
3	か ま ぼ こ	262,436	6.7	4	240,913,735	5.6	918
4	昆 布 ・ わ か め	193,204	5.0	10	93,966,732	2.2	486
5	生 珍 味	158,839	4.1	6	196,429,435	4.5	1,237
6	助 子	129,812	3.3	3	243,362,569	5.6	1,875
7	開 干 ほ っ け	116,604	3.0	9	157,891,405	3.6	1,354
8	切 身 み り ん	94,004	2.4	14	73,122,262	1.7	778
9	塩 か ら	85,886	2.2	11	92,807,438	2.1	1,081
10	筋 子	80,771	2.1	5	215,615,229	5.0	2,669
11	ち く わ	76,623	2.0	20	51,524,698	1.2	672
12	煮 干	74,477	1.9	8	164,671,981	3.8	2,211
13	開 干 あ じ	73,488	1.9	12	78,551,003	1.8	1,069
14	切 身 粕	60,735	1.6	13	73,711,252	1.7	1,214
15	開 干 さ ん ま	59,237	1.5	18	55,054,776	1.3	929
16	佃 煮 ・ 漬 物	57,366	1.5	16	67,174,076	1.5	1,171
17	丸 干 い わ し	46,834	1.2	25	27,143,056	0.6	580
18	切 身 も ろ み	44,694	1.1	19	54,060,700	1.2	1,210
19	す る め	36,766	0.9	15	72,018,046	1.7	1,959
20	い く ら	35,580	0.9	7	176,165,966	4.1	4,951
21	開 干 さ ば	34,952	0.9	24	30,896,619	0.7	884
22	焼 物	26,941	0.7	21	48,072,448	1.1	1,784
23	み り ん 干	25,974	0.7	22	38,473,149	0.9	1,481
24	な る と	25,861	0.7	26	26,122,151	0.6	1,010
25	数 の 子	24,922	0.6	17	58,770,612	1.4	2,358
26	塩 ほ っ け	18,553	0.5	29	13,765,807	0.3	742
27	干 珍 味	15,813	0.4	23	38,248,387	0.9	2,419

(3) (塩干・加工品)

数量 順位	品 目	数量(K g)	比率(%)	金額 順位	金 額	比率(%)	平均単価
28	身 欠 に し ん	14,307	0.4	30	13,356,266	0.3	934
29	た こ 類	8,361	0.2	28	15,424,817	0.4	1,845
30	開 干 き ち じ	8,056	0.2	27	17,464,257	0.4	2,168
31	塩 ま す	7,612	0.2	31	8,470,050	0.2	1,113
32	切 身 し ょ う が	5,591	0.1	32	6,070,461	0.1	1,086
33	丸 干 さ ん ま	4,136	0.1	33	4,425,774	0.1	1,070
34	ハム・ソーセージ	235	0.0	34	293,260	0.0	1,248
1	そ の 他 練 製 品	689,333	17.7	1	532,511,256	12.3	773
2	そ の 他 干 物	141,159	3.6	2	155,757,773	3.6	1,103
3	そ の 他 切 身	140,674	3.6	3	155,228,203	3.6	1,103
4	そ の 他	109,285	2.8	4	142,847,755	3.3	1,307
	塩 干 ・ 加 工 品 計	3,895,732	100.0		4,337,385,257	100.0	1,113

5 主要品目月別平均単価推移図



6 種別・出荷地

種別・出荷地	計	4月	5月	6月	7月	8月
福島	1,678,050	133,661	138,240	151,359	145,125	135,757
合計	1,726,068,081	129,292,142	142,877,804	133,575,065	139,672,518	160,310,852
鮮魚	687,959	47,388	58,626	76,326	70,494	56,651
	589,674,789	42,477,752	49,556,657	50,950,940	51,132,999	60,789,192
冷凍	561,103	52,332	46,734	41,849	41,741	45,077
	575,627,599	46,126,667	50,696,143	41,830,217	45,458,033	53,377,384
塩干・加工品	428,988	33,941	32,880	33,184	32,890	34,029
	560,765,693	40,687,723	42,625,004	40,793,908	43,081,486	46,144,276
北海道	696,073	58,662	37,183	36,421	36,851	71,071
合計	959,844,049	68,959,814	58,551,099	55,204,083	65,742,644	98,872,424
鮮魚	514,646	44,664	24,867	20,684	21,544	53,456
	611,249,041	46,773,035	35,932,058	31,545,370	36,582,075	66,954,600
冷凍	42,085	2,180	2,524	5,310	4,061	4,391
	68,318,263	3,850,308	4,598,821	6,336,446	6,587,427	6,769,208
塩干・加工品	139,342	11,818	9,792	10,427	11,246	13,224
	280,276,745	18,336,471	18,020,220	17,322,267	22,573,142	25,148,616
青森	814,751	57,279	50,982	56,439	78,124	63,681
合計	692,940,102	51,959,557	58,064,772	54,125,429	70,892,559	60,871,133
鮮魚	609,260	42,690	35,793	39,798	58,854	42,858
	440,782,999	35,740,923	40,361,267	35,708,515	49,305,641	38,789,602
冷凍	88,329	5,915	6,934	7,440	7,991	10,728
	61,293,252	2,929,596	4,198,721	4,252,576	4,412,103	6,490,443
塩干・加工品	117,162	8,674	8,255	9,201	11,279	10,095
	190,863,851	13,289,038	13,504,784	14,164,338	17,174,815	15,591,088
岩手	457,688	8,597	9,090	8,188	14,506	17,881
合計	298,245,875	7,596,155	8,580,971	7,874,034	11,813,325	17,270,984
鮮魚	438,803	7,466	7,861	7,327	12,825	15,034
	245,770,565	4,424,890	5,242,142	5,446,702	6,884,859	9,610,188
冷凍	10,249	305	381	245	828	2,070
	26,609,173	1,015,067	892,048	803,080	1,745,159	4,915,559
塩干・加工品	8,636	826	848	616	853	777
	25,866,137	2,156,198	2,446,781	1,624,252	3,183,307	2,745,237
宮城	3,593,352	215,390	292,736	337,944	433,198	370,818
合計	3,197,606,602	211,039,915	245,299,275	268,185,833	326,173,270	327,996,247
鮮魚	1,195,535	51,457	71,718	155,319	247,945	153,454
	958,024,852	44,952,639	58,112,480	102,179,835	136,722,039	127,836,436
冷凍	1,293,251	77,728	135,432	93,555	92,901	129,763
	1,144,066,754	81,285,879	106,185,576	83,394,095	102,890,289	108,693,928
塩干・加工品	1,104,566	86,205	85,586	89,070	92,352	87,601
	1,095,514,996	84,801,397	81,001,219	82,611,903	86,560,942	91,465,883
秋田	40,206	2,705	3,362	4,112	3,101	2,548
合計	25,861,372	1,683,277	2,009,636	3,116,785	2,677,885	1,337,272
鮮魚	12,786	365	1,062	1,836	883	140
	8,052,525	323,804	670,440	1,361,601	968,483	165,466
冷凍	17,052	1,524	1,512	1,344	1,368	1,764
	8,909,568	796,392	789,696	702,648	715,392	921,672
塩干・加工品	10,368	816	788	932	850	644
	8,899,279	563,081	549,500	1,052,536	994,010	250,134
山形	31,040	2,035	4,847	6,184	2,562	3,158
合計	23,166,177	1,637,653	2,617,506	4,104,393	2,128,301	3,216,800
鮮魚	14,020	378	3,586	5,111	1,467	1,681
	9,060,257	320,135	1,592,696	2,989,228	1,111,286	1,774,796
塩干・加工品	17,020	1,657	1,261	1,073	1,095	1,477
	14,105,920	1,317,518	1,024,810	1,115,165	1,017,015	1,442,004
茨城	908,204	85,276	82,704	68,382	61,532	64,705
合計	796,505,630	73,022,674	67,998,488	60,174,772	55,873,796	60,690,084
鮮魚	315,533	34,885	27,526	19,325	12,310	11,795
	251,749,501	25,480,992	21,187,349	15,632,717	11,004,700	12,551,035
冷凍	113,375	11,712	14,805	8,727	8,239	9,629
	139,795,110	13,576,817	12,798,995	11,238,157	10,455,743	12,682,230
塩干・加工品	479,296	38,679	40,373	40,330	40,983	43,281
	404,961,019	33,964,865	34,012,144	33,303,898	34,413,353	35,456,819

別・月別取扱高表

単位 上段：数量=kg
下段：金額=円

9月	10月	11月	12月	1月	2月	3月
119,128	153,558	137,259	196,574	114,073	121,803	131,513
126,135,536	135,136,711	124,896,463	240,610,950	124,867,956	131,864,721	136,827,363
47,669	83,102	66,881	63,221	35,287	36,417	45,897
44,387,531	54,748,127	43,034,856	73,286,141	37,530,900	35,712,900	46,066,794
40,193	37,918	38,432	68,404	44,990	54,186	49,247
41,883,567	37,531,164	40,390,171	68,858,128	44,814,612	55,657,917	49,003,596
31,266	32,538	31,946	64,949	33,796	31,200	36,369
39,864,438	42,857,420	41,471,436	98,466,681	42,522,444	40,493,904	41,756,973
121,332	65,458	61,006	87,755	34,749	42,852	42,733
122,859,361	83,709,335	88,575,153	145,450,890	54,152,618	53,883,661	63,882,967
108,862	51,402	43,882	58,522	26,230	33,434	27,099
97,033,443	52,321,882	55,575,496	83,474,915	35,600,993	33,920,631	35,534,543
3,628	4,549	3,835	4,346	1,995	2,702	2,564
5,699,588	7,573,647	6,258,556	7,465,997	3,558,634	4,786,214	4,833,417
8,842	9,507	13,289	24,887	6,524	6,716	13,070
20,126,330	23,813,806	26,741,101	54,509,978	14,992,991	15,176,816	23,515,007
69,095	92,546	99,129	100,633	41,506	45,641	59,696
48,440,067	60,346,775	66,460,138	94,200,071	37,069,218	38,731,063	51,779,320
52,753	76,422	81,416	72,406	30,932	34,036	41,302
29,860,083	41,276,043	47,043,931	48,759,768	22,385,640	22,937,753	28,613,833
8,307	7,692	8,155	8,031	3,677	4,774	8,685
5,122,581	5,321,172	5,871,769	7,475,440	3,379,179	4,095,219	7,744,453
8,035	8,432	9,558	20,196	6,897	6,831	9,709
13,457,403	13,749,560	13,544,438	37,964,863	11,304,399	11,698,091	15,421,034
106,826	163,535	75,963	17,425	12,186	10,807	12,684
71,057,581	81,597,621	34,768,407	17,316,135	13,973,189	11,970,704	14,426,769
103,542	161,122	74,715	15,809	11,353	10,122	11,627
64,169,006	76,266,816	31,285,694	10,228,928	11,051,527	9,750,604	11,409,209
2,601	1,457	558	711	319	237	537
5,434,972	3,112,105	1,257,636	3,186,992	1,553,110	1,022,231	1,671,214
683	956	690	905	514	448	520
1,453,603	2,218,700	2,225,077	3,900,215	1,368,552	1,197,869	1,346,346
367,116	281,857	240,524	325,255	246,045	232,255	250,214
298,037,937	265,901,767	239,386,974	356,403,761	209,559,241	211,703,115	237,919,267
141,273	77,190	53,713	75,878	50,665	61,151	55,772
109,850,249	81,773,017	61,684,571	75,309,588	48,434,633	55,698,366	55,470,999
143,836	112,250	89,786	124,825	112,522	77,786	102,867
106,639,010	92,689,662	80,235,511	131,292,326	81,960,312	68,048,273	100,751,893
82,007	92,417	97,025	124,552	82,858	93,318	91,575
81,548,678	91,439,088	97,466,892	149,801,847	79,164,296	87,956,476	81,696,375
5,151	3,844	3,616	4,217	2,147	2,319	3,084
2,740,464	1,865,244	1,894,619	3,015,196	1,162,958	1,502,363	2,855,673
3,045	1,883	1,679	1,347	225	37	284
1,727,170	936,798	988,133	544,279	65,232	41,256	259,863
1,488	1,272	1,200	1,740	1,164	1,320	1,356
777,816	664,632	626,400	908,280	608,472	689,688	708,480
618	689	737	1,130	758	962	1,444
235,478	263,814	280,086	1,562,637	489,254	771,419	1,887,330
2,169	1,864	1,101	1,262	1,182	1,569	3,107
1,534,622	1,405,314	971,427	1,262,042	867,746	1,413,319	2,007,054
692	368	55	235			447
420,495	291,691	41,667	202,780			315,483
1,477	1,496	1,046	1,027	1,182	1,569	2,660
1,114,127	1,113,623	929,760	1,059,262	867,746	1,413,319	1,691,571
68,988	70,140	73,699	85,374	80,587	82,171	84,646
63,219,174	61,822,049	61,200,423	87,766,519	65,292,078	68,003,884	71,441,689
22,679	24,905	30,445	28,339	34,588	34,396	34,340
19,826,268	19,466,733	21,723,143	25,177,898	25,397,481	27,205,739	27,095,446
7,695	7,233	6,660	17,456	6,430	5,988	8,801
9,129,860	9,430,424	9,269,691	27,222,846	7,529,409	6,346,901	10,114,037
38,614	38,002	36,594	39,579	39,569	41,787	41,505
34,263,046	32,924,892	30,207,589	35,365,775	32,365,188	34,451,244	34,232,206

種別・出荷地	計	4月	5月	6月	7月	8月
栃木	12,907	1,138	739	1,039	945	1,080
合計	13,379,120	942,260	658,815	995,385	1,148,534	1,342,790
鮮魚	40			10		30
	83,160			5,400		77,760
冷凍	5,353	440	320	470	270	545
	4,642,784	333,720	249,480	359,532	216,000	672,246
塩干・加工品	7,514	698	419	559	675	505
	8,653,176	608,540	409,335	630,453	932,534	592,784
群馬	202,876	13,717	10,993	11,641	10,592	11,004
合計	91,077,822	7,728,673	8,401,635	8,855,112	5,720,053	6,860,109
鮮魚	21	21				
	10,962	10,962				
冷凍	16,100	1,020	1,470	1,310	540	1,070
	36,082,888	2,588,598	3,559,032	4,029,912	1,499,257	2,496,874
塩干・加工品	186,755	12,676	9,523	10,331	10,052	9,934
	54,983,972	5,129,113	4,842,603	4,825,200	4,220,796	4,363,235
埼玉	21,419	1,894	1,763	1,936	1,973	1,846
合計	26,585,805	2,271,127	2,163,109	2,193,573	2,325,220	2,495,467
鮮魚	6,269	616	632	606	518	560
	2,497,508	331,914	247,762	185,337	157,859	151,644
冷凍	5,096	484	355	455	375	339
	4,822,410	449,364	300,087	439,882	361,561	280,540
塩干・加工品	10,054	794	776	875	1,080	947
	19,265,887	1,489,849	1,615,260	1,568,354	1,805,800	2,063,283
千葉	1,618,559	211,159	284,474	188,857	128,664	98,376
合計	1,283,615,886	162,087,821	198,995,757	122,877,409	83,470,274	82,041,309
鮮魚	1,222,360	183,132	257,734	165,060	95,358	67,186
	881,891,695	126,685,636	165,855,405	97,942,481	49,639,268	47,960,349
冷凍	63,633	1,995	3,254	1,061	4,802	3,144
	73,361,952	8,465,662	9,763,214	3,394,412	5,048,228	5,822,370
塩干・加工品	332,566	26,032	23,486	22,736	28,504	28,046
	328,362,239	26,936,523	23,377,138	21,540,516	28,782,778	28,258,590
東京	1,799,276	142,633	169,310	154,742	157,884	139,351
合計	2,544,747,642	184,500,684	191,921,988	193,716,966	233,247,719	218,639,492
鮮魚	449,319	34,105	40,820	38,595	35,537	43,192
	770,260,865	53,899,320	57,446,394	59,144,647	59,619,796	76,540,585
冷凍	1,078,178	82,573	107,850	93,658	100,744	73,944
	1,291,064,537	89,055,399	96,205,846	98,392,785	136,237,358	102,027,781
塩干・加工品	271,779	25,955	20,640	22,489	21,603	22,215
	483,422,240	41,545,965	38,269,748	36,179,534	37,390,565	40,071,126
神奈川	111,403	13,243	12,806	15,515	10,652	10,713
合計	122,433,420	10,401,628	12,154,350	13,726,382	10,402,021	12,758,454
鮮魚	38,723	4,168	3,928	5,694	2,524	2,899
	42,649,793	2,759,866	4,507,233	5,244,951	3,026,325	3,312,228
冷凍	2,605	128	120	152	123	657
	9,657,100	270,859	226,321	267,646	133,164	2,474,162
塩干・加工品	70,075	8,947	8,758	9,669	8,005	7,157
	70,126,527	7,370,903	7,420,796	8,213,785	7,242,532	6,972,064
新潟	331,698	24,661	27,045	27,318	24,770	25,502
合計	301,417,668	22,459,097	23,064,053	25,099,967	22,519,829	23,614,649
鮮魚	14,220	536	1,671	809	988	315
	9,107,786	400,053	1,073,002	555,314	879,821	312,066
冷凍	15,808	1,186	1,151	1,155	1,359	1,627
	28,014,482	2,011,320	2,078,752	2,062,339	2,340,091	2,881,815
塩干・加工品	301,670	22,939	24,223	25,354	22,423	23,560
	264,295,400	20,047,724	19,912,299	22,482,314	19,299,917	20,420,768
富山	32,890	6,606	3,116	1,440	1,487	989
合計	16,734,651	4,218,112	2,036,344	474,012	574,344	351,956
鮮魚	32,651	6,579	3,086	1,427	1,479	989
	15,916,867	4,141,951	1,977,852	441,396	548,165	351,956
塩干・加工品	239	27	30	13	8	
	817,784	76,161	58,492	32,616	26,179	

9月	10月	11月	12月	1月	2月	3月
622	1,266	1,086	1,700	903	996	1,393
633,702	1,160,269	1,061,340	2,165,889	800,127	1,069,643	1,400,366
126	588	437	583	488	504	582
102,384	459,916	398,292	525,592	420,761	434,370	470,491
496	678	649	1,117	415	492	811
531,318	700,353	663,048	1,640,297	379,366	635,273	929,875
10,218	8,641	10,536	11,584	7,281	9,752	86,917
7,002,556	5,825,713	6,578,471	11,902,372	5,647,927	8,530,804	8,024,397
885	435	1,400	3,440	1,450	1,750	1,330
2,628,742	1,370,898	2,397,060	6,555,276	2,487,996	3,918,348	2,550,895
9,333	8,206	9,136	8,144	5,831	8,002	85,587
4,373,814	4,454,815	4,181,411	5,347,096	3,159,931	4,612,456	5,473,502
1,830	1,774	1,501	2,057	1,587	1,417	1,841
2,427,273	2,351,738	1,938,729	3,093,626	1,796,087	1,532,425	1,997,431
424	434	350	599	450	432	648
125,287	110,430	100,988	378,613	227,583	189,913	290,178
474	498	339	539	360	450	428
469,218	477,468	315,553	526,198	350,610	416,214	435,715
932	842	812	919	777	535	765
1,832,768	1,763,840	1,522,188	2,188,815	1,217,894	926,298	1,271,538
87,486	95,101	70,357	127,470	95,958	108,104	122,553
73,277,374	79,076,143	71,077,134	138,217,186	82,095,564	88,370,245	102,029,670
60,947	46,130	45,046	79,042	60,266	70,629	91,830
46,636,399	50,011,848	44,231,840	74,740,665	50,063,353	56,877,748	71,246,703
2,823	25,189	2,043	4,771	5,733	5,917	2,901
3,851,423	4,844,982	2,526,979	15,490,487	6,821,302	4,082,204	3,250,689
23,716	23,782	23,268	43,657	29,959	31,558	27,822
22,789,552	24,219,313	24,318,315	47,986,034	25,210,909	27,410,293	27,532,278
132,328	147,894	143,462	204,746	117,566	129,513	159,847
192,536,148	205,933,848	190,641,667	365,382,020	165,097,764	186,540,990	216,588,356
34,681	33,824	32,119	51,154	33,113	33,914	38,265
60,632,031	62,466,333	54,947,501	106,686,046	58,487,375	56,369,541	64,021,296
78,754	94,888	87,496	115,203	66,921	75,735	100,412
99,904,317	110,190,765	94,775,002	183,798,033	75,291,952	93,389,777	111,795,522
18,893	19,182	23,847	38,389	17,532	19,864	21,170
31,999,800	33,276,750	40,919,164	74,897,941	31,318,437	36,781,672	40,771,538
7,070	6,549	5,983	9,610	5,251	6,022	7,989
7,847,823	8,029,899	7,929,107	16,756,221	5,607,942	7,481,215	9,338,378
2,293	2,371	2,851	3,791	2,619	3,052	2,533
2,977,706	3,144,345	3,678,054	4,016,435	2,694,155	3,748,791	3,539,704
31	63	165	946	31	129	60
77,404	295,056	732,780	4,701,046	70,524	276,772	131,366
4,746	4,115	2,967	4,873	2,601	2,841	5,396
4,792,713	4,590,498	3,518,273	8,038,740	2,843,263	3,455,652	5,667,308
27,218	29,246	28,374	37,141	25,372	26,737	28,314
23,861,825	25,507,631	24,404,556	41,503,751	22,061,983	23,672,345	23,647,982
2,169	2,502	3,533	868	5	135	689
1,225,037	1,544,650	1,811,166	636,888	3,240	125,755	540,794
1,435	1,333	1,253	1,655	1,028	1,263	1,363
2,592,151	2,382,643	2,243,483	2,897,371	1,820,961	2,233,590	2,469,966
23,614	25,411	23,588	34,618	24,339	25,339	26,262
20,044,637	21,580,338	20,349,907	37,969,492	20,237,782	21,313,000	20,637,222
1,604	2,036	2,577	1,215	949	4,049	6,822
574,888	639,932	960,050	662,472	547,745	2,221,775	3,473,021
1,584	2,032	2,553	1,130	921	4,049	6,822
524,680	625,028	843,410	300,240	467,393	2,221,775	3,473,021
20	4	24	85	28		
50,208	14,904	116,640	362,232	80,352		

種別・出荷地	計	4月	5月	6月	7月	8月
石川	6,534	793	654	519	520	527
合計	10,197,936	1,303,318	916,313	827,378	868,277	842,649
鮮魚	1,559	172	291	115	137	82
	1,483,424	210,276	280,855	99,360	200,221	58,644
冷凍	231	48	64	8		48
	374,274	75,168	100,224	25,056		75,168
塩干・加工品	4,744	573	299	396	383	397
	8,340,238	1,017,874	535,234	702,962	668,056	708,837
福井	54,078	6,681	4,478	3,928	2,987	4,957
合計	33,472,555	4,171,554	2,788,044	2,207,601	1,686,045	2,557,013
鮮魚	4,277	1,589	871	9	12	167
	4,015,332	1,339,254	825,498	27,216	36,288	139,968
塩干・加工品	49,801	5,092	3,607	3,919	2,975	4,790
	29,457,223	2,832,300	1,962,546	2,180,385	1,649,757	2,417,045
山梨	1,471	120	50	137	161	87
合計	2,647,112	199,840	73,610	233,860	279,284	111,582
鮮魚	63	8		8	8	
	535,107	48,600		48,600	48,600	
冷凍	77	2	15	10	30	
	136,080	9,720	29,160	19,440	58,320	
塩干・加工品	1,331	110	35	119	123	87
	1,975,925	141,520	44,450	165,820	172,364	111,582
長野	351	10	30	20	15	15
合計	874,130	51,840	49,680	62,294	57,240	58,320
冷凍	351	10	30	20	15	15
	874,130	51,840	49,680	62,294	57,240	58,320
岐阜	35,309	3,025	2,184	2,502	5,341	2,197
合計	69,201,588	5,414,196	4,310,440	4,936,721	9,745,360	4,371,329
鮮魚	125	125				
	366,768	366,768				
冷凍	35,136	2,896	2,179	2,497	5,334	2,190
	68,605,062	5,024,684	4,283,938	4,910,089	9,721,967	4,339,229
塩干・加工品	48	4	5	5	7	7
	229,758	22,744	26,502	26,632	23,393	32,100
静岡	457,514	44,273	38,390	32,432	28,583	33,497
合計	561,222,175	50,807,113	44,102,563	37,266,242	42,570,918	45,970,608
鮮魚	91,500	14,471	15,387	10,749	5,594	4,868
	64,711,671	9,276,830	8,763,203	5,507,320	5,443,650	5,377,453
冷凍	258,626	18,504	13,930	13,136	13,758	18,970
	366,338,937	28,081,112	23,580,930	20,430,688	25,001,103	27,977,426
塩干・加工品	107,388	11,298	9,073	8,547	9,231	9,659
	130,171,567	13,449,171	11,758,430	11,328,234	12,126,165	12,615,729
愛知	69,763	6,632	8,867	5,823	4,778	3,735
合計	81,311,766	7,837,345	8,204,125	6,418,456	5,877,707	5,420,978
鮮魚	38,572	3,652	5,958	3,412	2,162	1,192
	40,151,843	4,366,541	5,087,260	3,485,001	2,756,186	2,077,967
冷凍	64			14	10	16
	270,907			27,540	97,200	76,982
塩干・加工品	31,127	2,980	2,909	2,397	2,606	2,527
	40,889,016	3,470,804	3,116,865	2,905,915	3,024,321	3,266,029
三重	164,301	11,312	8,911	12,885	11,615	12,739
合計	207,804,438	12,706,117	11,513,178	15,064,478	14,390,805	18,133,799
鮮魚	43,272	1,795	1,936	1,809	1,505	1,229
	35,608,054	1,655,878	1,883,091	1,761,910	1,301,577	992,466
冷凍	94,613	7,272	4,716	9,085	7,491	7,757
	137,456,762	7,992,127	6,504,967	10,372,854	9,585,940	13,452,553
塩干・加工品	26,416	2,245	2,259	1,991	2,619	3,753
	34,739,622	3,058,112	3,125,120	2,929,714	3,503,288	3,688,780
滋賀	2,186	195	285	177	205	147
合計	1,251,143	123,088	135,493	84,866	126,900	121,169
冷凍	54			13	41	
	19,440			4,860	14,580	
塩干・加工品	2,132	195	285	164	164	147
	1,231,703	123,088	135,493	80,006	112,320	121,169

9月	10月	11月	12月	1月	2月	3月
518	593	474	789	298	405	444
758,139	854,475	699,376	1,317,772	484,660	655,527	670,052
128	126	134	150	50	64	110
108,108	94,284	100,764	124,848	52,380	69,768	83,916
32	31					
50,112	48,546					
358	436	340	639	248	341	334
599,919	711,645	598,612	1,192,924	432,280	585,759	586,136
4,660	5,619	4,065	4,061	4,171	3,671	4,800
2,596,348	3,519,444	2,889,684	2,570,203	2,706,705	2,538,209	3,241,705
72	33	3	11	10	78	1,422
80,676	63,072	9,072	32,832	126,576	125,280	1,209,600
4,588	5,586	4,062	4,050	4,161	3,593	3,378
2,515,672	3,456,372	2,880,612	2,537,371	2,580,129	2,412,929	2,032,105
152	120	113	229	104	65	133
232,887	161,478	216,753	681,707	159,817	83,461	212,833
		6	15	10		8
		11,340	290,206	39,161		48,600
20						
19,440						
132	120	107	214	94	65	125
213,447	161,478	205,413	391,501	120,656	83,461	164,233
40	46	-6	35	35	76	35
70,848	60,912	45,684	96,120	96,120	128,952	96,120
40	46	-6	35	35	76	35
70,848	60,912	45,684	96,120	96,120	128,952	96,120
2,538	2,503	2,900	3,955	2,127	2,410	3,627
4,866,789	4,544,151	5,555,430	9,676,652	3,900,538	4,372,057	7,507,925
2,535	2,499	2,898	3,950	2,125	2,408	3,625
4,854,200	4,525,747	5,544,932	9,652,999	3,890,040	4,361,559	7,495,678
3	4	2	5	2	2	2
12,589	18,404	10,498	23,653	10,498	10,498	12,247
30,588	38,673	36,793	43,095	32,979	43,722	54,489
38,079,214	47,595,345	45,901,849	58,074,056	42,683,924	48,716,113	59,454,230
5,957	7,546	4,830	4,494	1,926	6,906	8,772
4,306,470	5,378,392	3,388,508	5,192,423	3,210,683	4,198,367	4,668,372
16,547	23,224	23,944	30,344	22,962	27,168	36,139
23,829,783	32,297,852	33,017,695	42,984,287	30,359,943	34,634,087	44,144,031
8,084	7,903	8,019	8,257	8,091	9,648	9,578
9,942,961	9,919,101	9,495,646	9,897,346	9,113,298	9,883,659	10,641,827
3,050	5,564	6,043	7,749	4,650	6,658	6,214
4,311,139	6,399,797	6,601,648	8,275,156	5,238,761	8,654,830	8,071,824
1,074	3,229	3,591	4,573	2,645	3,669	3,415
1,738,079	3,439,785	3,271,889	4,304,499	2,533,317	3,464,191	3,627,128
12		6	5	1		
23,328		11,664	32,659	1,534		
1,964	2,335	2,446	3,171	2,004	2,989	2,799
2,549,732	2,960,012	3,318,095	3,937,998	2,703,910	5,190,639	4,444,696
8,726	11,281	14,693	16,878	12,956	22,084	20,221
12,290,689	14,882,272	17,233,147	35,726,336	13,095,360	21,478,077	21,290,180
2,225	2,808	2,393	3,233	4,975	10,307	9,057
1,909,302	2,434,187	2,207,600	3,065,615	3,158,262	8,451,081	6,787,085
4,707	6,225	10,140	12,188	6,558	9,533	8,941
8,013,131	9,601,423	12,204,696	30,199,844	7,764,853	10,189,072	11,575,302
1,794	2,248	2,160	1,457	1,423	2,244	2,223
2,368,256	2,846,662	2,820,851	2,460,877	2,172,245	2,837,924	2,927,793
290	181	174	146	124	234	28
179,676	110,847	72,576	91,849	48,528	134,686	21,465
290	181	174	146	124	234	28
179,676	110,847	72,576	91,849	48,528	134,686	21,465

種別・出荷地	計	4月	5月	6月	7月	8月
京都	17,306	1,283	1,098	1,067	1,049	1,396
合計	33,165,582	2,293,221	2,019,642	1,823,398	1,873,153	2,598,500
鮮魚	16,872	1,277	1,092	1,017	1,049	1,390
	32,030,891	2,280,693	2,007,114	1,752,658	1,873,153	2,585,972
冷凍	394	6	6	50		6
	1,077,192	12,528	12,528	70,740		12,528
塩干・加工品	40					
	57,499					
大阪	41,919	1,981	1,033	2,421	4,697	7,230
合計	68,782,028	4,010,202	2,806,164	5,938,901	12,176,234	9,763,694
鮮魚	13,391	1,220	481	1,128	1,701	3,054
	19,368,005	1,465,776	830,952	1,224,828	2,929,079	4,150,386
冷凍	27,863	699	533	1,211	2,940	4,106
	45,914,906	2,145,042	1,848,636	4,442,993	8,870,343	5,163,704
塩干・加工品	665	62	19	82	56	70
	3,499,117	399,384	126,576	271,080	376,812	449,604
兵庫	142,094	7,627	8,925	7,592	8,548	11,691
合計	207,574,738	11,536,319	14,083,339	11,786,694	13,266,419	18,842,172
鮮魚	53,717	2,172	2,138	1,504	1,268	1,851
	73,464,463	4,055,419	3,831,413	2,893,595	2,805,449	3,544,858
冷凍	47,048	1,524	3,653	2,581	3,324	6,472
	81,278,059	2,748,141	6,382,431	4,883,640	6,114,331	11,117,281
塩干・加工品	41,329	3,931	3,134	3,507	3,956	3,368
	52,832,216	4,732,759	3,869,495	4,009,459	4,346,639	4,180,033
和歌山	741	21	31	25	291	30
合計	1,374,440	41,148	59,292	48,600	629,748	67,392
鮮魚	369				256	
	627,102				558,468	
塩干・加工品	372	21	31	25	35	30
	747,338	41,148	59,292	48,600	71,280	67,392
鳥取	17,932	1,766	1,053	3,143	1,432	1,083
合計	27,962,433	2,438,182	1,714,855	4,997,666	2,261,375	1,905,393
鮮魚	4,462	550	186	2,079	467	
	6,710,072	549,936	168,048	3,248,856	709,452	
冷凍	2,916	184	172	246	167	219
	8,363,311	672,704	648,218	826,297	557,897	872,047
塩干・加工品	10,554	1,032	695	818	798	864
	12,889,050	1,215,542	898,589	922,513	994,026	1,033,346
島根	10,788	913	774	493	317	1,534
合計	12,574,133	770,446	833,242	701,158	479,520	1,756,139
鮮魚	9,347	813	704	387	260	1,462
	9,896,504	517,402	676,750	440,640	352,404	1,604,140
冷凍	649					
	829,122					
塩干・加工品	792	100	70	106	57	72
	1,848,507	253,044	156,492	260,518	127,116	151,999
岡山	722	40	72	104	82	40
合計	782,032	44,064	86,314	88,063	79,273	37,454
塩干・加工品	722	40	72	104	82	40
	782,032	44,064	86,314	88,063	79,273	37,454
広島	53,746	5,655	2,919	2,318	7,492	1,808
合計	145,141,207	8,052,292	5,310,571	12,364,105	39,431,413	9,262,540
鮮魚	37,224	4,773	2,280	700	2,159	324
	41,772,401	2,428,603	856,030	598,207	884,605	394,276
冷凍	13,726	715	564	1,510	4,979	1,370
	97,329,269	5,286,243	4,281,768	11,551,194	37,799,664	8,598,129
塩干・加工品	2,796	167	75	108	354	114
	6,039,537	337,446	172,773	214,704	747,144	270,135

9月	10月	11月	12月	1月	2月	3月
1,050	1,093	1,434	3,090	1,491	1,371	1,884
2,050,106	2,205,628	2,917,783	5,959,149	3,088,045	2,680,071	3,656,886
1,050	1,043	1,194	3,090	1,467	1,359	1,844
2,050,106	2,051,728	2,244,684	5,959,149	3,036,637	2,654,151	3,534,846
	50	200		24	12	40
	153,900	615,600		51,408	25,920	122,040
		40				
		57,499				
3,456	4,250	3,235	5,369	2,035	2,454	3,758
4,425,017	4,847,168	3,211,191	9,479,240	2,517,685	4,324,711	5,281,821
1,733	886	352	797	333	457	1,249
2,592,648	1,581,228	616,204	1,217,030	390,074	646,876	1,722,924
1,714	3,311	2,803	4,392	1,692	1,966	2,496
1,769,859	3,050,102	2,311,141	7,328,604	2,031,707	3,468,722	3,484,053
9	53	80	180	10	31	13
62,510	215,838	283,846	933,606	95,904	209,113	74,844
6,609	9,688	14,534	28,262	15,014	14,214	9,390
11,593,162	15,655,408	20,819,159	37,516,184	19,301,279	17,992,485	15,182,118
944	2,024	7,556	14,622	8,286	8,287	3,065
2,248,850	3,909,300	10,444,872	16,539,347	8,897,136	9,304,397	4,989,827
3,088	4,586	3,557	9,447	3,383	2,675	2,758
5,653,340	7,395,342	5,889,963	14,769,844	6,202,575	4,797,243	5,323,928
2,577	3,078	3,421	4,193	3,345	3,252	3,567
3,690,972	4,350,766	4,484,324	6,206,993	4,201,568	3,890,845	4,868,363
30	25	25	60	81	77	45
55,728	47,304	53,136	121,176	86,443	76,993	87,480
				56	57	
				37,843	30,791	
30	25	25	60	25	20	45
55,728	47,304	53,136	121,176	48,600	46,202	87,480
1,260	1,243	1,351	1,598	1,034	1,419	1,550
1,857,008	1,905,468	2,015,437	2,916,036	1,613,570	2,228,596	2,108,847
169	106	242	60	45	247	311
134,282	106,617	313,432	380,322	143,262	516,024	439,841
153	206	194	674	249	224	228
560,833	681,957	606,962	1,404,265	531,786	552,008	448,337
938	931	915	864	740	948	1,011
1,161,893	1,116,894	1,095,043	1,131,449	938,522	1,160,564	1,220,669
600	1,630	2,160	1,090	894	189	194
765,142	2,274,593	2,276,519	1,389,254	770,386	299,581	258,153
553	1,528	2,090	411	860	128	151
656,170	2,051,033	2,121,733	492,956	706,882	157,345	119,049
	10	16	613			10
	25,920	30,240	729,762			43,200
47	92	54	66	34	61	33
108,972	197,640	124,546	166,536	63,504	142,236	95,904
68	76	104	60	9	2	65
83,312	76,982	90,073	114,697	24,494	6,156	51,150
68	76	104	60	9	2	65
83,312	76,982	90,073	114,697	24,494	6,156	51,150
3,219	2,327	4,305	5,913	5,084	5,927	6,779
7,800,571	5,436,706	10,643,717	13,713,535	9,935,849	10,943,475	12,246,433
1,251	1,691	3,463	5,038	4,639	5,244	5,662
976,467	1,977,143	6,149,479	8,072,259	6,868,071	7,060,837	5,506,424
1,743	322	426	550	295	359	893
6,309,900	2,811,218	3,780,270	4,865,238	2,695,842	3,193,020	6,156,783
225	314	416	325	150	324	224
514,204	648,345	713,968	776,038	371,936	689,618	583,226

種別・出荷地	計	4月	5月	6月	7月	8月
山口	63,359	6,078	5,471	5,532	5,066	4,578
合計	69,287,847	6,918,243	5,215,494	5,096,783	4,602,075	4,092,660
鮮魚	17,112	1,762	1,385	1,435	1,028	843
	29,874,129	2,988,092	1,768,685	1,659,293	1,202,532	812,997
冷凍	449	222				
	1,229,958	597,672				
塩干・加工品	45,798	4,094	4,086	4,097	4,038	3,735
	38,183,760	3,332,479	3,446,809	3,437,490	3,399,543	3,279,663
徳島	792	196	312	198	86	
合計	932,958	234,900	353,916	242,676	101,466	
鮮魚	792	196	312	198	86	
	932,958	234,900	353,916	242,676	101,466	
香川	3,603	211	538	128	155	161
合計	3,545,291	152,542	376,048	51,389	104,655	151,958
鮮魚	584					
	1,226,923					
冷凍	1,464	139	76	125	101	68
	795,562	50,806	27,899	46,043	36,971	26,084
塩干・加工品	1,555	72	462	3	54	93
	1,522,806	101,736	348,149	5,346	67,684	125,874
愛媛	162,998	16,007	12,016	9,914	10,438	11,174
合計	173,933,085	15,489,002	11,485,903	11,294,138	11,310,280	13,890,462
鮮魚	158,288	15,617	11,916	9,114	10,269	10,158
	162,274,681	14,426,851	11,105,287	9,216,615	10,826,600	11,525,885
冷凍	3,226	290	10	521	15	745
	6,847,946	667,591	21,773	1,209,989	34,938	1,730,052
塩干・加工品	1,484	100	90	279	154	271
	4,810,458	394,560	358,843	867,534	448,742	634,525
高知	3,875	2,931	458			
合計	1,091,339	782,543	98,757			
鮮魚	3,875	2,931	458			
	1,091,339	782,543	98,757			
福岡	133,165	18,379	9,695	7,025	7,735	16,325
合計	191,391,685	16,955,293	12,247,561	12,438,444	13,944,624	25,878,935
鮮魚	61,961	10,447	3,959	1,775	2,298	7,201
	56,207,267	4,562,071	2,556,967	2,109,737	2,793,441	7,707,179
冷凍	571	223	22	7	5	7
	882,647	233,388	65,318	43,438	40,547	43,438
塩干・加工品	70,633	7,709	5,714	5,243	5,432	9,117
	134,301,771	12,159,834	9,625,276	10,285,269	11,110,636	18,128,318
佐賀	25,194	2,086	2,110	1,839	2,347	2,338
合計	77,871,352	5,991,511	6,416,183	5,669,096	6,675,334	7,481,264
鮮魚	25,134	2,086	2,110	1,839	2,347	2,338
	77,842,192	5,991,511	6,416,183	5,669,096	6,675,334	7,481,264
冷凍	60					
	29,160					
長崎	53,322	6,799	6,021	4,142	4,306	5,096
合計	58,822,731	6,344,909	6,387,824	4,801,402	5,121,568	5,824,078
鮮魚	50,357	6,710	5,747	3,932	4,099	4,966
	50,446,584	6,140,618	5,491,511	4,120,316	4,488,775	5,506,559
冷凍	2,705	53	242	186	195	114
	8,137,261	170,856	866,592	658,796	621,648	302,659
塩干・加工品	260	36	32	24	12	16
	238,886	33,435	29,721	22,290	11,145	14,860
熊本	26,613	2,720	2,199	2,269	2,020	2,432
合計	40,343,779	3,660,918	4,142,372	3,993,244	3,427,168	4,041,379
鮮魚	22,443	2,558	1,871	1,957	1,773	2,091
	32,726,227	2,974,038	3,083,439	3,154,580	2,920,911	3,319,827
冷凍	4,170	162	328	312	247	341
	7,617,552	686,880	1,058,933	838,664	506,257	721,552

9月	10月	11月	12月	1月	2月	3月
4,733	4,536	5,868	6,551	4,701	5,698	4,547
4,448,789	5,434,415	6,207,774	9,869,724	5,468,379	6,601,641	5,331,870
907	1,100	2,257	2,836	944	1,620	995
1,419,010	2,284,924	3,401,457	6,143,619	2,513,661	3,173,989	2,505,870
		3	223			1
		5,940	624,780			1,566
3,826	3,436	3,608	3,492	3,757	4,078	3,551
3,029,779	3,149,491	2,800,377	3,101,325	2,954,718	3,427,652	2,824,434
169	248	303	307	439	417	527
186,540	311,497	358,758	397,072	411,258	415,498	628,076
45	73	73	89	87	81	136
98,928	162,000	157,032	189,216	182,088	173,664	263,995
88	88	110	96	92	144	337
36,744	36,291	42,415	37,145	37,880	111,847	305,437
36	87	120	122	260	192	54
50,868	113,206	159,311	170,711	191,290	129,987	58,644
11,954	12,306	13,313	23,044	13,206	12,903	16,723
13,739,707	13,871,824	14,219,367	23,673,484	13,583,907	13,422,719	17,952,292
11,279	12,151	13,191	22,885	12,970	12,515	16,223
12,109,208	13,438,356	13,833,577	23,174,584	13,132,372	12,682,174	16,803,172
520	51	50	88	210	326	400
1,207,440	115,965	108,486	175,585	312,345	483,396	780,386
155	104	72	71	26	62	100
423,059	317,503	277,304	323,315	139,190	257,149	368,734
		100				386
		43,200				166,839
		100				386
		43,200				166,839
7,100	9,398	10,184	14,609	7,997	10,864	13,854
11,792,884	14,070,440	14,428,081	24,972,126	11,940,285	14,588,250	18,134,762
2,449	3,675	4,792	6,896	4,372	5,957	8,140
2,724,218	2,964,613	4,004,311	8,615,565	5,023,348	5,688,984	7,456,833
5	3		10	8	3	278
41,602	5,076		49,594	62,208	5,076	292,962
4,646	5,720	5,392	7,703	3,617	4,904	5,436
9,027,064	11,100,751	10,423,770	16,306,967	6,854,729	8,894,190	10,384,967
1,239	2,002	1,969	3,295	2,175	1,604	2,190
3,803,586	5,398,518	6,271,436	10,962,787	7,342,471	5,007,587	6,851,579
1,239	2,002	1,969	3,245	2,165	1,604	2,190
3,803,586	5,398,518	6,271,436	10,938,487	7,337,611	5,007,587	6,851,579
			50	10		
			24,300	4,860		
3,615	3,662	3,695	5,032	2,402	4,252	4,300
3,936,168	4,050,500	3,693,783	6,853,096	2,790,628	5,034,283	3,984,492
3,472	3,482	3,597	3,884	2,245	4,082	4,141
3,636,582	3,640,490	3,426,635	3,673,577	2,371,880	4,376,909	3,572,732
123	116	82	1,136	149	162	147
281,011	353,160	252,288	3,168,374	411,318	649,944	400,615
20	64	16	12	8	8	12
18,575	56,850	14,860	11,145	7,430	7,430	11,145
2,077	1,987	1,669	1,951	1,496	2,024	3,769
3,299,564	3,035,524	2,495,529	2,740,806	2,390,661	2,944,480	4,172,134
1,715	1,562	1,331	1,598	1,170	1,613	3,204
2,708,283	2,481,856	2,043,437	2,269,305	1,955,541	2,392,315	3,422,695
362	425	338	353	326	411	565
591,281	553,668	452,092	471,501	435,120	552,165	749,439

種別・出荷地	計	4月	5月	6月	7月	8月
大分	47,515	3,981	3,090	3,268	2,688	4,097
合計	40,356,445	4,070,596	3,038,344	3,377,874	2,782,280	3,472,779
鮮魚	41,950	3,651	2,688	2,778	2,179	3,689
	26,557,634	3,240,616	2,028,242	2,129,588	1,482,803	2,439,500
塩干・加工品	5,565	330	402	490	509	408
	13,798,811	829,980	1,010,102	1,248,286	1,299,477	1,033,279
宮崎	57,115	10,979	955	496	1,813	3,868
合計	45,647,889	6,951,977	848,167	769,141	2,392,980	4,570,297
鮮魚	55,100	10,934	920	386	1,778	3,843
	41,680,887	6,864,983	780,505	556,489	2,325,318	4,521,967
冷凍	2,015	45	35	110	35	25
	3,967,002	86,994	67,662	212,652	67,662	48,330
鹿児島	90,054	9,214	2,359	6,522	1,625	9,798
合計	92,395,693	9,850,459	2,556,184	6,096,778	1,804,027	11,711,531
鮮魚	90,054	9,214	2,359	6,522	1,625	9,798
	92,395,693	9,850,459	2,556,184	6,096,778	1,804,027	11,711,531
沖縄	120,255	15,690	13,284	10,374	11,455	10,329
合計	159,750,620	21,729,028	16,900,295	12,641,510	16,604,365	14,070,907
鮮魚	118,404	15,510	13,214	10,224	11,335	10,119
	156,087,260	21,427,708	16,783,115	12,368,810	16,375,405	13,662,667
冷凍	1,851	180	70	150	120	210
	3,663,360	301,320	117,180	272,700	228,960	408,240
総計	14,215,007	1,166,254	1,267,652	1,198,810	1,239,813	1,171,389
合計	14,540,940,052	1,150,732,795	1,194,469,515	1,125,622,156	1,249,052,785	1,295,677,003
鮮魚	6,512,949	572,683	617,173	601,004	618,121	520,905
	5,896,868,576	496,770,238	521,995,742	477,746,603	478,479,060	536,793,409
冷凍	3,806,306	272,534	349,159	288,211	303,902	327,086
	4,306,686,219	306,963,584	341,431,636	317,575,030	417,009,116	384,808,382
塩干・加工品	3,895,752	321,037	301,320	309,595	317,790	323,398
	4,337,385,257	346,998,973	331,042,137	330,300,523	353,564,609	374,075,212

9月	10月	11月	12月	1月	2月	3月
3,663	3,637	3,522	3,867	5,572	5,613	4,517
3,038,946	3,068,506	2,771,063	2,728,383	3,994,830	4,110,943	3,901,901
3,260	3,131	3,028	3,511	5,045	5,088	3,902
2,024,892	1,802,443	1,561,702	1,854,468	2,708,896	2,843,628	2,440,856
403	506	494	356	527	525	615
1,014,054	1,266,063	1,209,361	873,915	1,285,934	1,267,315	1,461,045
1,883	4,149	5,231	3,009	541	6,935	17,256
1,642,037	3,375,687	4,294,263	4,503,362	661,753	5,521,597	10,116,628
1,868	4,089	5,231	1,994	541	6,895	16,621
1,613,039	3,259,695	4,294,263	2,540,138	661,753	5,444,269	8,818,468
15	60		1,015		40	635
28,998	115,992		1,963,224		77,328	1,298,160
5,288	17,810	11,628	6,710	2,758	3,814	12,528
4,504,082	15,266,514	12,009,787	8,282,457	3,807,221	4,468,377	12,038,276
5,288	17,810	11,628	6,710	2,758	3,814	12,528
4,504,082	15,266,514	12,009,787	8,282,457	3,807,221	4,468,377	12,038,276
8,412	10,119	8,097	13,852	6,042	6,426	6,175
10,069,748	12,743,983	9,851,566	19,405,936	7,486,118	8,953,038	9,294,126
8,232	9,979	8,027	13,501	5,992	6,316	5,955
9,719,828	12,471,823	9,715,486	18,714,736	7,373,798	8,691,678	8,782,206
180	140	70	351	50	110	220
349,920	272,160	136,080	691,200	112,320	261,360	511,920
1,245,168	1,280,075	1,114,149	1,418,624	917,757	991,535	1,203,781
1,194,664,157	1,211,515,375	1,120,632,427	1,827,817,456	956,229,818	1,034,874,665	1,179,651,900
637,523	643,761	520,316	555,984	350,245	408,192	467,042
540,558,199	531,241,742	458,632,350	635,810,822	368,677,958	396,423,454	453,738,999
323,798	336,333	286,252	417,817	284,951	277,947	338,316
337,413,522	337,896,097	311,902,939	579,701,836	285,234,573	308,337,252	378,412,252
283,847	299,981	307,581	444,823	282,561	305,396	398,423
316,692,436	342,377,536	350,097,138	612,304,798	302,317,287	330,113,959	347,500,649

7 品目別・出荷地

(1) 鮮魚

品目別・出荷地	計	4月	5月	6月	7月	8月
まぐろ	206,126	17,408	14,973	18,774	17,162	16,365
合計	476,029,921	37,133,974	38,202,465	37,844,126	37,460,669	40,608,641
平均単価	2,309	2,133	2,551	2,016	2,183	2,481
福島	32,068 100,444,695 3,132	2,617 8,447,601 3,228	3,254 10,527,113 3,235	2,278 6,741,288 2,959	2,919 8,997,844 3,083	3,486 10,252,741 2,941
北海道	79 158,031 2,000					
青森	2,050 3,356,212 1,637	32 58,018 1,813	27 40,511 1,500	441 497,081 1,127	167 270,498 1,620	28 45,544 1,627
岩手	459 850,052 1,852		150 398,061 2,654	153 228,074 1,491		54 23,328 432
宮城	41,226 52,621,892 1,276	4,628 6,027,862 1,302	2,824 4,515,916 1,599	5,329 5,993,836 1,125	4,717 5,052,681 1,071	3,442 4,703,705 1,367
秋田	250 229,348 917				250 229,348 917	
茨城	14 21,708 1,551					
千葉	29,851 28,736,233 963	3,135 3,625,768 1,157	2,495 3,785,329 1,517	1,731 1,132,974 655	1,319 577,351 438	1,036 549,413 530
東京	66,304 199,538,159 3,009	4,314 12,432,344 2,882	4,176 12,535,660 3,002	4,986 14,415,487 2,891	5,042 15,136,874 3,002	5,860 17,492,635 2,985
神奈川	295 455,648 1,545					
静岡	783 1,457,762 1,862	38 88,128 2,319	35 80,460 2,299	38 90,234 2,375	36 86,454 2,402	37 88,344 2,388
三重	384 1,513,274 3,941					
大阪	120 129,600 1,080	120 129,600 1,080				
鳥取	2,546 3,958,308 1,555			2,079 3,248,856 1,563	467 709,452 1,519	
山口	1,092 989,524 906				43 18,706 435	
愛媛	24 38,621 1,609	24 38,621 1,609				
福岡	4,377 4,830,782 1,104	486 393,233 809	12 18,792 1,566			
佐賀	23,321 76,168,570 3,266	2,014 5,892,799 2,926	2,000 6,300,623 3,150	1,739 5,496,296 3,161	1,961 6,276,976 3,201	2,238 7,376,504 3,296
長崎	425 180,912 426				241 104,485 434	184 76,427 415
宮崎	169 74,914 443					
鹿児島	128 97,314 760					

別・月別取扱高表

単位 上段：数量=kg
 中断：金額=円
 下段：単価=円

9月	10月	11月	12月	1月	2月	3月
12,451	12,691	14,011	30,838	19,281	14,318	17,854
31,654,140	32,121,251	33,424,731	77,241,212	36,525,775	33,786,150	40,026,787
2,542	2,531	2,386	2,505	1,894	2,360	2,242
2,321	1,647	1,538	4,877	2,363	1,642	3,126
7,149,721	5,143,807	5,142,561	14,745,097	7,999,080	6,042,404	9,255,438
3,080	3,123	3,344	3,023	3,385	3,680	2,961
	79					
	158,031					
	2,000					
332	582	441				
858,730	788,455	797,375				
2,587	1,355	1,808				
	102					
	200,589					
	1,967					
2,949	2,502	2,863	3,399	3,290	2,814	2,469
3,797,908	3,806,497	4,145,618	4,084,788	3,527,861	3,530,378	3,434,842
1,288	1,521	1,448	1,202	1,072	1,255	1,391
		14				
		21,708				
		1,551				
282	93	1,492	5,691	6,536	3,170	2,871
261,469	77,280	1,991,560	7,571,479	3,380,768	2,910,240	2,872,602
927	831	1,335	1,330	517	918	1,001
5,186	5,841	4,826	12,179	4,193	4,579	5,122
15,507,066	16,502,989	13,921,066	38,232,378	13,297,521	15,053,564	15,010,575
2,990	2,825	2,885	3,139	3,171	3,288	2,931
	21	274				
	29,765	425,883				
	1,417	1,554				
30	8	28	115	337	44	37
71,280	15,012	49,194	227,901	300,359	196,776	163,620
2,376	1,877	1,757	1,982	891	4,472	4,422
				41	173	170
				154,980	679,374	678,920
				3,780	3,927	3,994
60	35	489	465			
39,140	24,570	504,754	402,354			
652	702	1,032	865			
142	96	151	882	386	402	1,820
246,240	149,396	121,824	1,040,078	564,855	487,867	1,808,497
1,734	1,556	807	1,179	1,463	1,214	994
1,149	1,557	1,759	3,205	2,135	1,494	2,070
3,722,586	5,127,546	6,155,876	10,906,087	7,300,351	4,885,547	6,727,379
3,240	3,293	3,500	3,403	3,419	3,270	3,250
						169
						74,914
						443
	128					
	97,314					
	760					

(1) 鮮魚

品目別・出荷地	計	4月	5月	6月	7月	8月
まぐろ	161					
沖繩	178,362					
	1,108					
めばち	508,660	42,589	42,244	32,354	36,514	45,228
合計	739,617,985	61,685,556	56,236,692	42,799,831	54,393,715	66,173,949
平均単価	1,454	1,448	1,331	1,323	1,490	1,463
福島	30,044	2,809	2,262	2,158	1,958	2,401
	53,757,278	5,405,400	3,600,585	2,649,658	3,833,544	4,875,485
	1,789	1,924	1,592	1,228	1,958	2,031
宮城	81,173	4,473	8,914	5,225	5,176	9,901
	128,381,991	7,103,529	11,442,153	7,436,292	8,375,462	14,657,844
	1,582	1,588	1,284	1,423	1,618	1,480
千葉	140,637	12,211	11,546	5,780	5,374	6,898
	209,342,613	17,617,821	16,430,073	7,732,606	7,138,314	10,571,040
	1,489	1,443	1,423	1,338	1,328	1,532
東京	129,087	7,313	7,020	10,105	10,671	12,690
	176,253,332	10,024,182	8,603,917	13,734,738	14,979,870	17,700,422
	1,365	1,371	1,226	1,359	1,404	1,395
静岡	2,278	139	120	86	111	151
	6,320,360	359,318	317,930	225,416	287,525	377,604
	2,775	2,585	2,649	2,621	2,590	2,501
大阪	12,845	916	481	1,118	1,669	3,054
	17,268,120	1,006,992	830,952	1,208,142	2,886,192	4,150,386
	1,344	1,099	1,728	1,081	1,729	1,359
兵庫	4				4	
	43,200				43,200	
	10,800				10,800	
和歌山	256				256	
	558,468				558,468	
	2,182				2,182	
愛媛	318			14	36	52
	1,892,636			95,840	323,460	402,840
	5,952			6,846	8,985	7,747
福岡	85					
	182,347					
	2,145					
宮崎	781	180				
	525,503	113,308				
	673	629				
鹿児島	662	172				
	743,189	272,052				
	1,123	1,582				
沖繩	110,490	14,376	11,901	7,868	11,259	10,081
	144,348,948	19,782,954	15,011,082	9,717,139	15,967,680	13,438,328
	1,306	1,376	1,261	1,235	1,418	1,333
きわだ	31,885	3,368	6,119	6,160	1,335	2,814
合計	39,460,608	4,755,734	7,208,786	6,557,501	1,815,247	4,218,840
平均単価	1,238	1,412	1,178	1,065	1,360	1,499
福島	6,550	490	1,090	1,187	229	1,115
	11,054,150	927,933	1,884,055	1,673,299	435,671	1,972,744
	1,688	1,894	1,728	1,410	1,902	1,769
宮城	2,002		81	422		200
	2,233,716		87,480	441,483		358,646
	1,116		1,080	1,046		1,793
千葉	5,871	515	2,351	640	309	31
	5,307,371	610,157	2,175,019	542,830	443,972	57,628
	904	1,185	925	848	1,437	1,859
東京	9,983	1,079	1,373	1,635	797	1,387
	12,623,904	1,527,660	1,872,936	1,653,264	935,604	1,759,752
	1,265	1,416	1,364	1,011	1,174	1,269
大阪	184	184				
	329,184	329,184				
	1,789	1,789				
福岡	14					
	19,656					
	1,404					

上段：数量=kg
 单位 中断：金額=円
 下段：単価=円

9月	10月	11月	12月	1月	2月	3月
		136	25			
		147,312	31,050			
		1,083	1,242			
42,554	45,944	43,985	63,317	39,007	33,835	41,089
60,138,058	67,840,717	64,238,827	96,923,795	56,064,732	52,330,905	60,791,208
1,413	1,477	1,460	1,531	1,437	1,547	1,480
3,996	2,626	1,495	4,275	2,516	1,800	1,748
7,455,088	5,353,480	3,139,216	7,658,529	4,053,281	3,045,194	2,687,818
1,866	2,039	2,100	1,791	1,611	1,692	1,538
7,158	7,710	8,685	8,957	4,895	3,199	6,880
10,475,514	13,288,017	15,556,435	15,929,392	8,250,788	5,318,251	10,548,314
1,463	1,723	1,791	1,778	1,686	1,662	1,533
10,474	15,206	15,491	19,117	13,402	12,385	12,753
15,181,259	23,094,863	22,871,246	28,870,862	20,278,880	20,003,869	19,551,780
1,449	1,519	1,476	1,510	1,513	1,615	1,533
10,734	9,579	10,412	16,361	11,681	9,509	13,012
14,233,590	12,472,542	13,049,759	23,983,938	15,218,604	14,276,196	17,975,574
1,326	1,302	1,253	1,466	1,303	1,501	1,381
157	232	236	417	198	212	219
394,629	580,944	709,184	1,304,573	635,106	544,061	584,070
2,514	2,504	3,005	3,128	3,208	2,566	2,667
1,703	843	305	766	313	428	1,249
2,245,320	1,044,252	325,080	962,388	302,724	586,008	1,719,684
1,318	1,239	1,066	1,256	967	1,369	1,377
74	60	4	6		6	66
496,260	415,260	37,800	9,720		10,368	101,088
6,706	6,921	9,450	1,620		1,728	1,532
			56	29		
			95,256	87,091		
			1,701	3,003		
	327	274				
	229,302	182,893				
	701	667				
43	374					73
39,473	379,770					51,894
918	1,015					711
8,215	8,987	7,083	13,362	5,973	6,296	5,089
9,616,925	10,982,287	8,367,214	18,109,137	7,238,258	8,546,958	7,570,986
1,171	1,222	1,181	1,355	1,212	1,358	1,488
2,434	1,739	1,812	612	1,454	1,495	2,543
1,662,181	2,459,041	2,427,950	758,332	2,046,587	2,215,688	3,334,721
683	1,414	1,340	1,239	1,408	1,482	1,311
629	164	355	77	482	374	358
498,781	364,489	733,365	155,606	885,177	799,398	723,632
793	2,222	2,066	2,021	1,836	2,137	2,021
371			146		212	570
258,607			210,697		291,902	584,901
697			1,443		1,377	1,026
1,434		19	389	10	173	
904,793		4,169	392,029	8,294	168,480	
631		219	1,008	829	974	
	562	684		948	736	782
	844,236	886,356		1,133,460	955,908	1,054,728
	1,502	1,296		1,196	1,299	1,349
				14		
				19,656		
				1,404		

(1) 鮮魚

品目別・出荷地	計	4月	5月	6月	7月	8月
きわだ	147					81
鹿児島	140,810					70,070
	958					865
沖縄	7,134	1,100	1,224	2,276		
	7,751,817	1,360,800	1,189,296	2,246,625		
	1,087	1,237	972	987		
かじき類	24,499	1,493	2,603	3,938	4,585	3,087
合計	19,152,317	1,257,540	1,864,063	2,681,949	3,045,500	2,188,178
平均単価	782	842	716	681	664	709
福島	15					15
	3,240					3,240
	216					216
岩手	95					95
	129,859					129,859
	1,367					1,367
宮城	19,462	1,407	2,280	1,741	4,253	2,535
	15,447,836	1,186,460	1,642,275	1,216,344	2,820,122	1,742,022
	794	843	720	699	663	687
千葉	4,927	86	323	2,197	332	442
	3,571,382	71,080	221,788	1,465,605	225,378	313,057
	725	827	687	667	679	708
たい	228,153	22,670	24,035	19,281	16,124	19,286
合計	220,829,350	20,986,209	19,173,354	16,209,075	16,395,177	19,124,238
平均単価	968	926	798	841	1,017	992
福島	12,919	373	342	296	892	1,247
	18,902,193	847,318	883,686	779,899	1,337,655	1,928,434
	1,463	2,272	2,584	2,635	1,500	1,546
北海道	198					11
	174,767					13,576
	883					1,234
青森	2,520	230	750	179	236	84
	2,305,243	264,950	435,332	159,511	266,987	101,293
	915	1,152	580	891	1,131	1,206
岩手	156	12		4	15	36
	90,494	15,163		1,858	5,444	22,539
	580	1,264		465	363	626
宮城	12,090	120	85	24	1,864	2,777
	6,952,888	78,829	57,838	9,634	1,340,340	1,501,446
	575	657	680	401	719	541
秋田	352		260			
	193,136		118,746			
	549		457			
山形	462	58	83	29	63	126
	437,397	63,148	39,809	19,570	46,247	171,812
	947	1,089	480	675	734	1,364
茨城	5,638	18	1,435	512	98	58
	2,900,174	19,721	738,269	241,412	133,381	56,495
	514	1,096	514	472	1,361	974
千葉	19,800	2,384	3,986	5,227	514	201
	19,821,577	2,610,050	2,419,827	3,174,752	932,033	420,718
	1,001	1,095	607	607	1,813	2,093
東京	42,309	3,518	4,936	3,713	3,698	6,893
	43,681,057	3,400,719	4,595,131	3,762,346	4,073,475	6,714,703
	1,032	967	931	1,013	1,102	974
神奈川	88	61	25			
	58,568	41,364	12,344			
	666	678	494			
新潟	338	17	54	27	118	4
	376,426	12,150	34,797	11,945	147,537	1,998
	1,114	715	644	442	1,250	500
富山	204		204			
	164,414		164,414			
	806		806			
石川	155		115	3	37	
	204,164		80,191	7,344	116,629	
	1,317		697	2,448	3,152	

上段：数量=kg
 单位 中断：金額=円
 下段：単価=円

9月	10月	11月	12月	1月	2月	3月
	66 70,740 1,072					
	947 1,179,576 1,246	754 804,060 1,066				833 971,460 1,166
2,663 2,139,692 803	1,431 1,425,684 996	904 893,958 989	676 687,701 1,017	1,544 1,321,717 856	775 819,477 1,057	800 826,858 1,034
2,534 2,034,602 803	1,411 1,408,577 998	685 717,674 1,048	466 512,386 1,100	829 764,654 922	521 575,862 1,105	800 826,858 1,034
129 105,090 815	20 17,107 855	219 176,284 805	210 175,315 835	715 557,063 779	254 243,615 959	
16,563 16,496,076 996	18,880 18,830,998 997	18,705 17,640,080 943	23,865 24,311,019 1,019	14,777 16,307,475 1,104	16,578 16,234,931 979	17,389 19,120,718 1,100
861 1,366,281 1,587	1,729 1,878,220 1,086	1,195 1,318,410 1,103	1,433 2,069,324 1,444	1,939 2,970,905 1,532	651 980,597 1,506	1,961 2,541,464 1,296
169 147,604 873	18 13,587 755					
229 315,478 1,378	269 185,797 691	71 85,721 1,207	130 5,130 39	82 108,573 1,324	139 188,411 1,355	121 188,060 1,554
2 1,404 702	9 11,686 1,298		73 31,320 429	5 1,080 216		
1,280 739,379 578	1,859 1,085,578 584	2,494 1,293,984 519	1,344 678,824 505	171 59,057 345	33 64,207 1,946	39 43,772 1,122
4 6,804 1,701	13 38,848 2,988		75 28,738 383			
	21 11,794 562		50 43,545 871			32 41,472 1,296
568 226,254 398	556 311,443 560	1,105 460,010 416	1,045 658,142 630	237 50,738 214	6 4,309 718	
419 580,862 1,386	827 1,691,173 2,045	442 1,067,792 2,416	1,068 2,228,338 2,086	1,370 1,895,731 1,384	3,047 2,003,832 658	315 796,469 2,528
3,437 3,526,701 1,026	3,190 3,350,596 1,050	2,703 2,950,970 1,092	3,921 3,983,029 1,016	1,879 2,042,441 1,087	2,344 2,675,073 1,141	2,077 2,605,873 1,255
						2 4,860 2,430
114 164,975 1,447	4 3,024 756					

(1) 鮮魚

品目別・出荷地	計	4月	5月	6月	7月	8月
たい	72	9	9	9	12	3
福井	217,728	27,216	27,216	27,216	36,288	9,072
	3,024	3,024	3,024	3,024	3,024	3,024
静岡	9,224	1,159	1,071	1,058	509	1,056
	14,430,979	1,577,330	1,299,629	1,255,849	895,855	2,003,196
	1,565	1,361	1,213	1,187	1,760	1,897
愛知	266					
	114,156					
	429					
三重	9,542	789	677	687	865	885
	8,374,071	658,007	515,043	538,688	692,441	754,542
	878	834	761	784	801	853
島根	763	183				
	747,452	120,588				
	980	659				
広島	3,866	241				9
	5,693,135	191,116				14,278
	1,473	793				1,586
山口	1,270	166	127	121	18	79
	1,990,321	200,859	197,710	179,225	35,154	105,527
	1,567	1,210	1,557	1,481	1,953	1,336
愛媛	88,037	10,246	7,646	5,689	6,092	4,725
	73,980,032	7,770,727	5,693,713	4,506,337	4,969,401	3,901,735
	840	758	745	792	816	826
福岡	3,687	408	976	325	150	297
	3,492,351	210,584	670,206	330,469	190,739	353,296
	947	516	687	1,017	1,272	1,190
長崎	7,122	1,406	575	898	788	65
	7,941,724	1,529,008	654,356	786,452	994,619	93,506
	1,115	1,087	1,138	876	1,262	1,439
熊本	410	114	32			24
	365,880	106,462	25,953			27,540
	892	934	811			1,148
大分	1,258	272	107	89	56	88
	1,636,052	487,347	132,071	86,963	56,927	84,446
	1,301	1,792	1,234	977	1,017	960
宮崎	249	58	9			
	258,282	82,114	13,381			
	1,037	1,416	1,487			
鹿児島	5,158	828	531	391	99	618
	5,324,689	671,439	363,692	329,605	124,025	844,086
	1,032	811	685	843	1,253	1,366
かつお	1,284,395	140,298	219,899	227,808	268,723	159,762
合計	757,540,051	90,770,876	131,293,840	119,984,812	111,807,637	117,106,724
平均単価	590	647	597	527	416	733
福島	125,830	124	16,376	36,085	38,453	28,673
	70,089,698	47,952	10,327,526	17,345,227	16,326,631	20,300,638
	557	387	631	481	425	708
岩手	2,980	713	2,263	2		2
	1,137,459	334,504	789,455	8,316		5,184
	382	469	349	4,158		2,592
宮城	445,986	955	1,975	81,965	176,167	90,647
	252,876,614	966,978	1,475,383	41,561,408	76,877,631	65,328,567
	567	1,013	747	507	436	721
千葉	570,562	114,773	190,757	101,340	53,890	26,297
	320,556,880	72,647,177	113,270,137	54,373,764	18,281,891	15,610,486
	562	633	594	537	339	594
東京	269					87
	385,608					139,579
	1,433					1,604
神奈川	4,823	70	675	3,061	19	791
	3,513,660	67,943	653,233	2,135,213	19,300	425,552
	729	971	968	698	1,016	538
静岡	14,966	6,545	6,694	632		
	9,277,240	3,770,158	4,081,148	619,509		
	620	576	610	980		

上段：数量=kg
 单位 中断：金額=円
 下段：単価=円

9月	10月	11月	12月	1月	2月	3月
18	6	3	3			
54,432	18,144	9,072	9,072			
3,024	3,024	3,024	3,024			
797	616	474	871	606	600	407
1,310,980	905,014	821,346	1,605,429	1,032,739	922,747	800,865
1,645	1,469	1,733	1,843	1,704	1,538	1,968
	140			60	66	
	75,600			12,960	25,596	
	540			216	388	
479	750	790	1,028	651	1,009	932
409,052	668,473	724,978	937,798	585,427	979,680	909,942
854	891	918	912	899	971	976
	464		116			
	557,096		69,768			
	1,201		601			
468	451	413	723	378	318	865
489,206	538,011	697,153	1,079,896	637,449	594,265	1,451,761
1,045	1,193	1,688	1,494	1,686	1,869	1,678
95	236	103	191	64	39	31
158,451	375,927	138,382	333,546	128,509	79,629	57,402
1,668	1,593	1,344	1,746	2,008	2,042	1,852
6,401	6,686	7,527	10,209	6,519	6,869	9,428
5,527,711	5,991,488	6,646,425	8,999,938	5,767,856	5,974,081	8,230,620
864	896	883	882	885	870	873
268	10	192	481	62	136	382
269,595	19,051	181,029	480,282	79,321	218,183	489,596
1,006	1,905	943	999	1,279	1,604	1,282
496	616	635	421	336	614	272
637,978	719,106	678,689	424,753	392,893	699,920	330,444
1,286	1,167	1,069	1,009	1,169	1,140	1,215
58					171	11
37,584					157,552	10,789
648					921	981
18	22	4	36	235	269	62
19,008	18,921	11,070	37,109	289,339	330,727	82,124
1,056	860	2,768	1,031	1,231	1,229	1,325
	36	29	65	3	22	27
	20,250	42,719	37,146	2,074	25,952	34,646
	563	1,473	571	691	1,180	1,283
382	352	525	582	180	245	425
506,337	342,171	512,330	569,892	250,383	310,170	500,559
1,325	972	976	979	1,391	1,266	1,178
112,477	39,217	12,379	7,792	3,649	29,714	62,677
69,567,715	35,466,896	12,295,072	8,025,810	3,461,682	20,597,392	37,161,595
619	904	993	1,030	949	693	593
4,338	1,199		519			63
3,877,232	1,505,652		291,340			67,500
894	1,256		561			1,071
80,024	11,665	270	1,126	225	318	649
51,129,309	12,883,397	306,482	1,016,928	267,300	377,784	685,447
639	1,104	1,135	903	1,188	1,188	1,056
23,761	7,875	337	1,419	1,389	15,792	32,932
11,564,699	6,215,598	342,642	326,798	712,071	9,814,923	17,396,694
487	789	1,017	230	513	622	528
		22	20	39	101	
		52,034	89,100	-7,452	112,347	
		2,365	4,455	-191	1,112	
	45					162
	72,278					140,141
	1,606					865
	328			383	384	
	295,895			298,249	212,281	
	902			779	553	

(1) 鮮魚

品目別・出荷地	計	4月	5月	6月	7月	8月
かつお	6,760					
三重	3,900,811					
	577					
福岡	3,982				65	3,025
	5,582,924				204,962	3,596,205
	1,402				3,153	1,189
長崎	1,520	11	44			1,276
	1,877,531	8,910	33,491			1,721,639
	1,235	810	761			1,349
宮崎	42,565	10,449	639			1,298
	26,059,163	6,204,007	276,005			986,824
	612	594	432			760
鹿児島	64,152	6,658	476	4,723	129	7,666
	62,282,463	6,723,247	387,462	3,941,375	97,222	8,992,050
	971	1,010	814	835	754	1,173
さけ	120,825	7,827	8,401	10,634	9,775	7,740
合計	132,740,202	9,762,069	9,460,991	11,146,282	10,514,322	9,858,775
平均単価	1,099	1,247	1,126	1,048	1,076	1,274
福島	3,417					30
	1,242,388					42,120
	364					1,404
北海道	19,641		34	254	211	1,778
	16,448,887		52,272	288,059	330,614	1,701,815
	837		1,537	1,134	1,567	957
青森	15,056	28		6	18	417
	11,936,941	82,091		8,424	11,534	316,586
	793	2,932		1,404	641	759
岩手	4,204					99
	2,053,807					59,956
	489					606
宮城	35,053	4,510	5,400	7,463	6,735	1,214
	32,988,061	4,493,070	4,842,990	6,373,177	5,973,804	1,274,022
	941	996	897	854	887	1,049
山形	86					
	48,697					
	566					
茨城	250					
	223,560					
	894					
埼玉	22					
	76,313					
	3,469					
千葉	790	8	24	176	200	50
	637,157	5,616	38,880	119,923	136,080	65,880
	807	702	1,620	681	680	1,318
東京	6,236	348	139	276	74	1,159
	8,057,536	711,937	184,652	610,397	129,953	1,548,091
	1,292	2,046	1,328	2,212	1,756	1,336
神奈川	12,736	910	1,200	1,009	912	1,061
	18,574,864	1,322,839	1,744,743	1,469,611	1,323,209	1,546,472
	1,458	1,454	1,454	1,457	1,451	1,458
新潟	4					
	13,770					
	3,443					
静岡	35	29				
	57,348	43,848				
	1,639	1,512				
愛知	40					
	68,620					
	1,716					
京都	16,681	1,277	1,092	1,017	1,049	1,390
	31,485,491	2,280,693	2,007,114	1,752,658	1,873,153	2,585,972
	1,888	1,786	1,838	1,723	1,786	1,860
兵庫	5,353	584	384	433	576	521
	6,826,328	679,782	451,192	524,033	735,975	694,274
	1,275	1,164	1,175	1,210	1,278	1,333

上段：数量=kg
 单位 中断：金額=円
 下段：単価=円

9月	10月	11月	12月	1月	2月	3月
					4,051	2,709
					2,540,396	1,360,415
					627	502
14		337	501	40		
28,534		638,053	1,034,721	80,449		
2,038		1,893	2,065	2,011		
		189				
		113,491				
		600				
1,108	3,105	2,381	1,087	317	6,529	15,652
678,050	2,227,810	1,759,688	1,083,847	240,881	4,825,051	7,777,000
612	717	739	997	760	739	497
3,232	15,000	8,843	3,120	1,256	2,539	10,510
2,289,891	12,266,266	9,082,682	4,183,076	1,870,184	2,714,610	9,734,398
709	818	1,027	1,341	1,489	1,069	926
18,467	22,645	12,739	8,472	4,179	4,439	5,507
17,267,830	18,460,881	12,413,836	11,937,334	6,558,090	6,756,442	8,603,350
935	815	974	1,409	1,569	1,522	1,562
	2,617	770				
	834,515	365,753				
	319	475				
9,619	6,571	553	61	270	280	10
7,884,324	5,148,609	506,650	76,464	217,080	234,900	8,100
820	784	916	1,254	804	839	810
964	4,720	6,267	2,636			
615,708	3,474,553	5,250,641	2,177,404			
639	736	838	826			
1,263	1,901	915	26			
765,231	805,588	402,241	20,791			
606	424	440	800			
1,933	2,740	583	690	1,050	1,055	1,680
1,631,686	2,232,890	522,072	854,820	1,288,440	1,329,480	2,171,610
844	815	895	1,239	1,227	1,260	1,293
	86					
	48,697					
	566					
		250				
		223,560				
		894				
		10	12			
		1,404	74,909			
		140	6,242			
24	143	15	1	60	89	
15,552	140,098	17,820	0	38,880	58,428	
648	980	1,188	0	648	656	
1,751	1,032	583	117	165	118	474
1,736,661	1,261,809	587,696	215,652	280,548	170,518	619,622
992	1,223	1,008	1,843	1,700	1,445	1,307
1,120	1,127	994	1,016	876	1,228	1,283
1,627,922	1,630,958	1,446,390	1,475,335	1,273,874	1,844,200	1,869,311
1,454	1,447	1,455	1,452	1,454	1,502	1,457
						4
						13,770
						3,443
		6				
		13,500				
		2,250				
	40					
	68,620					
	1,716					
1,050	1,032	1,154	3,030	1,437	1,319	1,834
2,050,106	2,025,808	2,133,444	5,784,189	2,949,157	2,537,511	3,505,686
1,952	1,963	1,849	1,909	2,052	1,924	1,911
532	464	519	778	246	230	86
689,892	585,751	670,505	1,019,630	346,491	311,675	117,128
1,297	1,262	1,292	1,311	1,409	1,355	1,362

(1) 鮮魚

品目別・出荷地	計	4月	5月	6月	7月	8月
さけ	16					
香川	30,013					
	1,876					
愛媛	665	133	128			21
	758,661	142,193	139,148			23,587
	1,141	1,069	1,087			1,123
福岡	540					
	1,211,760					
	2,244					
ます	1,086	114	396	280	35	
合計	1,320,918	223,107	508,898	274,147	23,220	
平均単価	1,216	1,957	1,285	979	663	
北海道	497		170	237	35	
	544,742		218,474	249,145	23,220	
	1,096		1,285	1,051	663	
青森	401	74	139			
	471,410	138,284	122,893			
	1,176	1,869	884			
岩手	105	40	47			
	219,272	84,823	107,039			
	2,088	2,121	2,277			
宮城	47		4	43		
	27,400		2,398	25,002		
	583		600	581		
茨城	3		3			
	4,860		4,860			
	1,620		1,620			
東京	33		33			
	53,234		53,234			
	1,613		1,613			
にしん	10,184	1,718	803	3	519	
合計	3,849,146	599,648	219,294	2,160	215,179	
平均単価	378	349	273	720	415	
北海道	5,379	206	443		76	
	2,038,380	69,584	108,270		31,795	
	379	338	244		418	
青森	2,598	412	360	3	440	
	1,037,421	149,904	111,024	2,160	177,552	
	399	364	308	720	404	
岩手	20					
	19,332					
	967					
宮城	100					
	34,020					
	340					
東京	2,069	1,100			3	
	683,705	380,160			5,832	
	330	346			1,944	
愛知	18					
	36,288					
	2,016					
いわし	120,416	13,229	12,492	8,015	10,718	8,961
合計	50,986,877	5,343,559	4,770,056	3,534,024	5,007,249	4,436,770
平均単価	423	404	382	441	467	495
福島	5,440	1,580	1,239	199	26	22
	2,518,744	397,159	367,805	186,365	134,093	117,331
	463	251	297	937	5,157	5,333
北海道	3,609			12	1,522	1,861
	2,959,157			21,600	1,309,608	1,526,753
	820			1,800	860	820
青森	8,585	195	21	520	744	12
	3,504,595	48,649	4,806	188,892	343,008	14,256
	408	249	229	363	461	1,188
岩手	3,640		150		1,138	
	1,302,102		63,720		232,902	
	358		425		205	

上段：数量=kg
 单位 中断：金額=円
 下段：単価=円

9月	10月	11月	12月	1月	2月	3月
						16
						30,013
						1,876
211	172					
250,748	202,985					
1,188	1,180					
		120	105	75	120	120
		272,160	238,140	163,620	269,730	268,110
		2,268	2,268	2,182	2,248	2,234
				3	193	65
				6,912	151,665	132,969
				2,304	786	2,046
					55	
					53,903	
					980	
				3	138	47
				6,912	97,762	105,559
				2,304	708	2,246
						18
						27,410
						1,523
456	391	133	197	821	2,832	2,311
222,129	158,706	73,278	59,022	402,705	1,045,418	851,607
487	406	551	300	491	369	369
456	384	88	121	536	1,781	1,288
222,129	157,194	35,208	35,586	249,021	671,792	457,801
487	409	400	294	465	377	355
				264	316	803
				134,352	134,784	327,645
				509	427	408
				20		
				19,332		
				967		
						100
						34,020
						340
	6	34	70	1	735	120
	0	15,390	11,340	0	238,842	32,141
	0	453	162	0	325	268
	1	11	6			
	1,512	22,680	12,096			
	1,512	2,062	2,016			
6,350	8,679	3,791	9,292	11,626	15,378	11,885
2,926,897	4,229,045	2,124,819	3,805,116	4,788,475	5,454,541	4,566,326
461	487	560	410	412	355	384
24	272	441	790	684	150	13
118,087	211,831	284,893	295,758	283,306	55,242	66,874
4,920	779	646	374	414	368	5,144
128	36		50			
69,120	22,896		9,180			
540	636		184			
1,145	4,766		1,053	4	125	
379,890	2,025,054		451,440	2,160	46,440	
332	425		429	540	372	
400			1,017	880	55	
107,352			423,306	445,122	29,700	
268			416	506	540	

(1) 鮮魚

品目別・出荷地	計	4月	5月	6月	7月	8月
いわし	5,466	51	3,491	1,077	1	6
宮城	2,070,562	43,620	1,162,824	333,919	4,850	7,278
	379	855	333	310	4,850	1,213
茨城	442			5	4	
	112,482			3,888	3,888	
	254			778	972	
千葉	32,536	2,274	3,190	3,624	3,293	4,560
	9,361,971	550,508	877,197	1,210,723	941,966	1,256,344
	288	242	275	334	286	276
東京	8,189	1,225	1,300	681	1,295	1,210
	5,098,810	521,694	600,858	501,282	875,826	880,956
	623	426	462	736	676	728
神奈川	10			10		
	6,912			6,912		
	691			691		
新潟	110	5				
	46,980	2,700				
	427	540				
富山	9,495	4,750	1,145			
	3,843,990	2,014,416	492,102			
	405	424	430			
静岡	7,700	400		250	300	
	2,004,804	94,554		51,030	63,720	
	260	236		204	212	
愛知	5			5		
	12,701			12,701		
	2,540			2,540		
広島	1,225				1,075	
	481,680				417,960	
	393				389	
愛媛	798	129	102	114	24	
	1,565,244	235,224	206,064	237,168	47,952	
	1,961	1,823	2,020	2,080	1,998	
福岡	10	10				
	7,815	7,815				
	782	782				
大分	33,156	2,610	1,854	1,518	1,296	1,290
	16,088,328	1,427,220	994,680	779,544	631,476	633,852
	485	547	537	514	487	491
あじ	174,066	10,420	12,389	24,958	15,781	15,050
合計	129,960,519	10,120,478	10,759,736	15,591,893	13,670,641	11,796,692
平均単価	747	971	868	625	866	784
福島	4,958	9	76	284	29	17
	1,155,346	4,860	27,756	76,410	21,773	16,956
	233	540	365	269	751	997
青森	298		96			
	65,367		13,824			
	219		144			
岩手	192					66
	117,806					48,492
	614					735
宮城	13,805			1,450	3,432	3,599
	5,696,195			599,454	1,849,246	1,525,284
	413			413	539	424
山形	12		12			
	6,480		6,480			
	540		540			
茨城	7,597	959	156	641	150	120
	2,435,541	353,166	29,246	181,764	32,400	64,800
	321	368	187	284	216	540
千葉	30,503	2,317	2,025	11,983	1,829	3,412
	11,847,267	1,214,482	834,797	4,301,112	769,932	1,512,335
	388	524	412	359	421	443
東京	60,149	3,122	4,644	5,709	5,503	3,310
	63,749,943	4,775,588	5,336,142	6,251,661	6,580,852	4,430,061
	1,060	1,530	1,149	1,095	1,196	1,338

上段：数量=kg
 单位 中断：金額=円
 下段：単価=円

9月	10月	11月	12月	1月	2月	3月
1	251	32	207	342	2	5
4,849	159,130	37,190	96,375	188,171	13,695	18,661
4,849	634	1,162	466	550	6,848	3,732
	9			424		
	972			103,734		
	108			245		
1,400	150		2,486	4,286	5,605	1,668
430,531	51,030		653,259	1,279,822	1,754,752	355,839
308	340		263	299	313	213
678	180	380	65	200	675	300
558,328	164,376	358,020	60,210	125,820	288,198	163,242
823	913	942	926	629	427	544
						105
						44,280
						422
						3,600
						1,337,472
						372
					4,050	2,700
					1,037,070	758,430
					256	281
			150			
			63,720			
			425			
	117	40	108	84	12	68
	206,064	86,184	215,784	167,832	23,976	138,996
	1,761	2,155	1,998	1,998	1,998	2,044
2,574	2,898	2,898	3,366	4,722	4,704	3,426
1,258,740	1,387,692	1,358,532	1,536,084	2,192,508	2,205,468	1,682,532
489	479	469	456	464	469	491
16,563	15,864	15,093	14,191	9,514	10,846	13,397
10,967,213	10,396,660	10,298,471	9,620,107	7,623,169	8,426,462	10,688,997
662	655	682	678	801	777	798
2,055	1,335	245	524	300	84	
350,222	253,692	73,440	183,843	117,018	29,376	
170	190	300	351	390	350	
		24	48			130
		6,480	16,416			28,647
		270	342			220
50	72	4				
48,060	20,736	518				
961	288	130				
4,060	974	50	232			8
1,318,885	310,176	28,080	54,864			10,206
325	318	562	236			1,276
632	352	1,042	951	1,807	759	28
185,150	105,354	303,173	310,716	583,621	275,756	10,395
293	299	291	327	323	363	371
940	3,341	2,178	1,151	496	824	7
380,721	1,117,341	689,202	371,709	228,091	421,497	6,048
405	334	316	323	460	512	864
4,542	4,846	5,049	6,626	4,284	4,998	7,516
5,365,569	5,094,608	5,222,192	5,235,141	4,346,400	4,764,554	6,347,175
1,181	1,051	1,034	790	1,015	953	844

(1) 鮮魚

品目別・出荷地	計	4月	5月	6月	7月	8月
あじ	1,058		613	275	95	50
神奈川	779,895		435,105	160,920	91,530	67,500
	737		710	585	963	1,350
新潟	1,140	40	20	315	295	125
	799,740	27,000	12,420	207,900	243,540	124,740
	702	675	621	660	826	998
富山	10,603	745	780	1,040	1,060	873
	3,262,313	190,188	245,376	332,532	344,952	263,088
	308	255	315	320	325	301
静岡	748			225		250
	382,904			106,920		173,340
	512			475		693
三重	19	11				
	35,575	21,384				
	1,872	1,944				
島根	410	25	250	135		
	415,800	16,200	252,720	146,880		
	1,014	648	1,011	1,088		
広島	998	60	150	300		
	616,399	45,360	103,140	237,060		
	618	756	688	790		
山口	1,931	51	364	269	128	40
	1,862,550	60,599	355,967	281,594	174,679	69,120
	965	1,188	978	1,047	1,365	1,728
愛媛	7,626	642	734	844	753	791
	12,791,212	972,535	1,051,279	1,373,109	1,295,628	1,360,903
	1,677	1,515	1,432	1,627	1,721	1,720
高知	100					
	43,200					
	432					
福岡	17,537	366	923	591	1,121	1,198
	11,474,763	339,542	701,827	392,526	871,182	1,022,814
	654	928	760	664	777	854
佐賀	835				320	
	562,842				273,510	
	674				855	
長崎	10,405	1,540	1,147	274	865	1,100
	8,084,475	1,323,486	899,235	234,252	828,900	924,210
	777	859	784	855	958	840
熊本	48		48			
	39,204		39,204			
	817		817			
大分	1,854	519	331	592	118	76
	2,412,886	754,801	384,523	670,561	160,731	150,184
	1,301	1,454	1,162	1,133	1,362	1,976
宮崎	74				11	8
	156,557				24,689	17,928
	2,116				2,244	2,241
鹿児島	1,166	14	20	31	72	15
	1,166,259	21,287	30,695	37,238	107,097	24,937
	1,000	1,521	1,535	1,201	1,487	1,662
さば類	139,233	14,255	11,650	13,480	11,815	5,967
合 計	49,550,056	4,496,788	3,742,849	3,962,255	3,911,128	2,283,932
平均単価	356	315	321	294	331	383
福島	6,287	1,689	390	140	45	
	2,247,685	311,040	83,484	28,944	6,912	
	358	184	214	207	154	
青森	8,240			1,103	105	1,320
	3,048,084			285,012	39,150	385,128
	370			258	373	292
岩手	10,165		180	200	3,116	754
	3,396,569		61,884	60,156	1,025,526	323,028
	334		344	301	329	428
宮城	7,015	45	921	1,550	2,674	77
	3,263,109	100,872	360,828	534,708	866,118	65,535
	465	2,242	392	345	324	851

上段：数量=kg
 单位 中断：金額=円
 下段：単価=円

9月	10月	11月	12月	1月	2月	3月
	25 24,840 994					
130 76,140 586	25 11,880 475	40 15,120 378				150 81,000 540
955 290,034 304	1,015 304,992 300	1,006 307,800 306	523 142,560 273	528 182,088 345	1,125 380,106 338	953 278,597 292
					250 60,966 244	23 41,678 1,812
						8 14,191 1,774
	150 75,330 502			13 8,359 643	50 27,000 540	275 120,150 437
160 151,470 947	45 31,320 696	420 302,022 719	320 266,760 834	30 50,220 1,674	48 58,470 1,218	56 60,329 1,077
604 960,729 1,591	700 1,073,814 1,534	515 923,814 1,794	543 1,014,406 1,868	432 798,842 1,849	507 946,082 1,866	561 1,020,071 1,818
		100 43,200 432				
1,225 879,228 718	1,697 1,067,310 629	3,215 1,594,404 496	2,104 1,219,050 579	1,145 845,694 739	1,495 887,976 594	2,457 1,653,210 673
	365 214,812 589	150 74,520 497				
995 764,370 768	605 427,680 707	850 476,280 560	1,115 708,480 635	410 359,100 876	585 456,840 781	919 681,642 742
			5 10,368 2,074		23 36,450 1,585	190 245,268 1,291
	15 31,752 2,117	13 22,043 1,696	3 9,450 3,150		4 9,439 2,360	20 41,256 2,063
215 196,635 915	302 231,023 765	192 216,183 1,126	46 76,344 1,660	69 103,736 1,503	94 71,950 765	96 49,134 512
8,516 3,327,106 391	8,022 3,542,384 442	10,191 4,152,359 407	16,302 5,885,886 361	12,459 4,551,722 365	11,649 4,521,511 388	14,927 5,172,136 346
105 249,133 2,373	68 161,958 2,382		2,180 854,442 392	950 358,560 377	270 100,116 371	450 93,096 207
3,065 1,087,074 355	711 386,154 543	640 379,458 593	1,055 414,180 393		241 71,928 298	
1,193 260,021 218	2,225 674,902 303	2,054 774,360 377	200 99,360 497	243 117,332 483		
162 114,047 704	175 181,982 1,040	400 231,016 578	397 345,006 869	453 281,294 621	63 115,315 1,830	98 66,388 677

(1) 鮮魚

品目別・出荷地	計	4月	5月	6月	7月	8月
さば類	326		132	90	20	
茨城	66,933		17,334	30,780	6,480	
	205		131	342	324	
千葉	33,895	2,067	476	1,460	1,959	284
	8,709,088	524,200	119,772	469,584	500,796	79,056
	257	254	252	322	256	278
東京	19,357	2,780	3,340	2,015	703	415
	7,178,658	1,026,540	1,179,684	556,524	199,908	169,992
	371	369	353	276	284	410
神奈川	2,650	2,350				
	724,464	646,704				
	273	275				
新潟	151					
	85,936					
	569					
富山	270					
	110,592					
	410					
静岡	40,190	4,980	5,890	6,575	2,910	2,340
	9,494,496	1,224,504	1,286,820	1,383,588	714,096	505,548
	236	246	218	210	245	216
愛知	367	54	47	42	13	
	986,359	145,501	123,380	114,569	35,252	
	2,688	2,694	2,625	2,728	2,712	
三重	3,710					
	1,081,836					
	292					
広島	1,443					
	733,590					
	508					
山口	475					271
	204,379					104,652
	430					386
香川	553					
	1,184,760					
	2,142					
愛媛	695	17	30	50	5	231
	735,948	28,361	44,064	5,400	2,700	116,532
	1,059	1,668	1,469	108	540	504
福岡	898					12
	1,495,655					35,802
	1,666					2,984
大分	167	40		9		19
	189,724	36,504		15,703		24,581
	1,136	913		1,745		1,294
宮崎	2,379	233	244	246	265	244
	4,612,191	452,562	465,599	477,287	514,190	474,078
	1,939	1,942	1,908	1,940	1,940	1,943
さんま	634,361	13,274	10,415	12,155	11,323	44,643
合計	342,470,229	4,334,910	3,415,782	3,914,135	3,785,561	34,050,623
平均単価	540	327	328	322	334	763
福島	166,616	12,523	10,080	11,698	11,048	5,458
	62,265,295	3,878,394	3,199,080	3,641,845	3,332,015	1,808,984
	374	310	317	311	302	331
北海道	145,225	720	314	405	269	33,027
	103,682,819	325,620	156,600	188,784	436,374	26,662,392
	714	452	499	466	1,622	807
青森	164					
	75,600					
	461					
岩手	315,533			34		5,172
	158,230,607			16,762		3,236,976
	501			493		626
宮城	4,883	31	21	18	6	562
	17,157,076	130,896	60,102	66,744	17,172	1,937,271
	3,514	4,222	2,862	3,708	2,862	3,447

上段：数量=kg
 单位 中断：金額=円
 下段：単価=円

9月	10月	11月	12月	1月	2月	3月
40 6,480 162				4 1,296 324	40 4,563 114	
	20 7,344 367	2,399 674,352 281	7,978 1,994,868 250	6,101 1,572,372 258	5,043 1,261,440 250	6,108 1,505,304 246
536 282,787 528	817 456,300 559	834 336,874 404	1,558 573,318 368	1,691 606,658 359	3,540 1,320,381 373	1,128 469,692 416
					300 77,760 259	
		65 39,960 615	81 44,356 548			5 1,620 324
		270 110,592 410				
3,010 769,176 256	3,545 911,304 257	2,890 698,652 242	2,300 476,496 207		900 308,232 342	4,850 1,216,080 251
	24 61,690 2,570	37 96,943 2,620	42 114,568 2,728	39 105,755 2,712	18 52,878 2,938	51 135,823 2,663
				2,350 654,264 278	150 55,404 369	1,210 372,168 308
68 48,060 707		75 40,500 540		200 86,616 433	685 360,990 527	415 197,424 476
113 44,604 395	72 43,891 610	19 11,232 591				
45 98,928 2,198	73 162,000 2,219	73 157,032 2,151	89 189,216 2,126	87 182,088 2,093	81 173,664 2,144	105 221,832 2,113
	27 51,711 1,915	123 83,161 676	57 108,821 1,909	51 95,646 1,875	52 99,824 1,920	52 99,728 1,918
163 335,173 2,056	184 286,459 1,557	139 182,628 1,314	121 196,722 1,626	86 93,075 1,082	51 111,456 2,185	142 254,340 1,791
6 12,960 2,160					10 9,234 923	83 90,742 1,093
10 18,663 1,866	81 156,689 1,934	173 335,599 1,940	244 474,533 1,945	204 396,766 1,945	205 398,326 1,943	230 447,899 1,947
186,109 127,083,220 683	218,362 107,938,627 494	103,374 42,404,394 410	11,679 5,620,845 481	7,836 3,289,005 420	7,444 3,372,305 453	7,747 3,260,822 421
7,743 4,105,078 530	43,970 18,486,947 420	36,638 12,612,085 344	6,833 2,741,055 401	6,914 2,777,409 402	6,426 2,686,289 418	7,285 2,996,114 411
82,769 59,028,696 713	22,982 13,949,496 607	2,575 1,682,143 653	564 384,394 682	595 322,380 542	600 324,000 540	405 221,940 548
164 75,600 461						
93,044 58,464,158 628	149,489 70,065,875 469	63,234 24,666,348 390	4,052 1,556,928 384	318 136,728 430	146 69,120 473	44 17,712 403
1,233 4,874,872 3,954	1,561 5,317,293 3,406	927 3,443,818 3,715	230 938,468 4,080	9 52,488 5,832	272 292,896 1,077	13 25,056 1,927

(1) 鮮魚

品目別・出荷地	計	4月	5月	6月	7月	8月
さんま	8					
茨城	4,320					
	540					
千葉	560					
	257,256					
	459					
東京	1,372					424
	797,256					405,000
	581					955
はまち	298,759	33,739	25,389	15,243	18,164	17,987
合計	260,780,164	22,633,389	18,396,491	13,458,904	14,935,797	18,925,143
平均単価	873	671	725	883	822	1,052
福島	6,254	19		22	68	137
	6,518,167	18,101		35,640	67,938	197,558
	1,042	953		1,620	999	1,442
北海道	1,249				181	71
	744,254				57,061	22,842
	596				315	322
青森	46,827		2,133	5,281	1,775	183
	15,897,802		519,016	1,302,964	447,351	37,751
	340		243	247	252	206
岩手	12,358		92	80	922	3,877
	4,081,423		29,905	11,880	267,617	1,357,115
	330		325	149	290	350
宮城	18,599			1,377	6,211	2,348
	6,004,685			440,632	1,652,320	567,921
	323			320	266	242
秋田	50					
	6,350					
	127					
山形	213		197			
	47,083		42,736			
	221		217			
茨城	2,231		1,375	403	408	
	406,955		226,800	86,604	81,730	
	182		165	215	200	
千葉	33,295	6,606	6,092	359		421
	10,358,948	2,070,250	1,421,708	133,801		128,584
	311	313	233	373		305
東京	53,593	4,811	6,158	3,581	3,120	4,461
	102,642,077	8,226,934	9,093,941	6,403,835	6,721,336	9,536,797
	1,915	1,710	1,477	1,788	2,154	2,138
神奈川	74	74				
	35,818	35,818				
	484	484				
新潟	415		251		6	
	316,898		75,842		1,566	
	764		302		261	
富山	204					
	102,908					
	504					
三重	11,749	265	548	459	138	10
	11,418,829	341,879	767,244	729,014	222,831	12,420
	972	1,290	1,400	1,588	1,615	1,242
島根	810	179				
	530,313	67,738				
	655	378				
広島	10,893	4,067	1,925	169	832	
	4,573,634	1,630,257	459,346	53,320	157,090	
	420	401	239	316	189	
山口	384	12	9	13	54	13
	431,770	11,794	9,504	9,526	42,040	14,175
	1,124	983	1,056	733	779	1,090
愛媛	57,413	4,349	3,188	2,300	2,800	3,691
	68,141,665	5,166,506	3,879,438	2,903,731	3,626,528	5,126,232
	1,187	1,188	1,217	1,262	1,295	1,389

上段：数量=kg
 单位 中断：金額=円
 下段：単価=円

9月	10月	11月	12月	1月	2月	3月
8 4,320 540						
440 216,000 491	120 41,256 344					
708 314,496 444	240 77,760 324					
22,660 17,694,806 781	28,515 22,594,530 792	32,100 25,423,886 792	38,408 36,620,752 953	22,363 23,896,578 1,069	20,454 22,196,148 1,085	23,737 24,003,740 1,011
288 312,254 1,084	422 426,881 1,012	747 823,552 1,102	1,128 1,083,983 961	2,073 2,003,968 967	741 791,725 1,068	609 756,567 1,242
692 393,261 568	292 230,590 790	13 40,500 3,115				
4,808 1,416,000 295	13,623 4,764,551 350	14,123 5,220,182 370	4,214 1,952,826 463			687 237,161 345
3,271 999,988 306	1,894 613,380 324	1,403 485,351 346	801 312,364 390	18 3,823 212		
2,705 757,302 280	1,109 397,946 359	357 186,851 523	3,377 1,354,493 401	279 185,353 664	99 82,859 837	737 379,008 514
50 6,350 127						
	16 4,347 272					
	39 10,482 269	6 1,339 223				
1,694 425,084 251	108 29,268 271	3,258 978,470 300	5,858 2,033,134 347	4,114 1,405,402 342	2,398 800,457 334	2,387 932,790 391
3,470 7,253,068 2,090	3,877 8,555,977 2,207	4,334 8,748,304 2,019	5,346 11,060,027 2,069	4,902 9,391,608 1,916	4,741 8,671,219 1,829	4,792 8,979,031 1,874
		89 94,867 1,066	69 144,623 2,096			
108 38,556 357		96 64,352 670				
256 262,678 1,026	583 532,862 914	1,042 1,052,674 1,010	1,544 1,604,114 1,039	1,017 990,009 973	3,286 2,747,461 836	2,601 2,155,643 829
				631 462,575 733		
455 164,145 361	103 55,458 538		226 205,589 910	416 325,447 782	730 521,155 714	1,970 1,001,827 509
		22 17,842 811	104 162,032 1,558	20 24,937 1,247	75 80,029 1,067	62 59,891 966
3,518 4,460,265 1,268	4,130 5,309,757 1,286	4,772 5,938,068 1,244	11,701 12,630,974 1,079	5,855 6,278,252 1,072	5,069 5,627,843 1,110	6,040 7,194,071 1,191

(1) 鮮魚

品目別・出荷地	計	4月	5月	6月	7月	8月
はまち	3,775	2,931	458			
高知	1,048,139	782,543	98,757			
	278	267	216			
福岡	21,147	8,373	1,590	293	381	1,629
	9,257,501	2,409,423	376,985	140,606	215,795	531,841
	438	288	237	480	566	326
長崎	2,770	992	423			
	1,131,287	330,141	97,522			
	408	333	231			
大分	9					5
	12,831					6,610
	1,426					1,322
宮崎	201		20	36	12	42
	202,754		22,928	34,479	3,823	52,844
	1,009		1,146	958	319	1,258
鹿児島	14,246	1,061	930	870	1,256	1,099
	16,868,073	1,542,005	1,274,819	1,172,872	1,370,771	1,332,453
	1,184	1,453	1,371	1,348	1,091	1,212
ひらめ	69,165	5,961	7,064	8,246	7,030	2,854
合計	78,482,947	6,495,239	6,747,682	6,672,313	6,921,970	5,420,312
平均単価	1,135	1,090	955	809	985	1,899
福島	3,303	184	162	601	949	418
	4,607,822	147,120	150,426	598,453	1,299,562	651,294
	1,395	800	929	996	1,369	1,558
北海道	5,356	4	510	454	70	57
	5,251,462	4,212	442,817	368,944	94,748	133,909
	980	1,053	868	813	1,354	2,349
青森	5,547	209	267	534	265	105
	5,313,928	231,454	191,549	384,151	265,977	198,417
	958	1,107	717	719	1,004	1,890
岩手	1,739		26	133	29	89
	1,854,929		25,920	80,817	34,781	167,832
	1,067		997	608	1,199	1,886
宮城	17,578	151	687	4,832	5,036	1,188
	16,389,068	258,715	557,873	3,438,620	3,990,254	2,191,877
	932	1,713	812	712	792	1,845
秋田	4					
	1,890					
	473					
山形	5			5		
	1,685			1,685		
	337			337		
茨城	23,799	3,451	3,584	1,138	136	196
	23,009,208	3,093,621	2,867,277	880,391	214,941	448,912
	967	896	800	774	1,580	2,290
千葉	4,675	1,363	1,110	68	2	9
	6,641,174	1,546,566	1,250,821	58,504	2,668	11,275
	1,421	1,135	1,127	860	1,334	1,253
東京	5,903	465	469	394	446	632
	13,378,260	975,416	949,480	737,955	865,171	1,318,198
	2,266	2,098	2,024	1,873	1,940	2,086
神奈川	1	1				
	3,154	3,154				
	3,154	3,154				
新潟	206	13	160	3	8	
	189,713	8,650	147,739	3,110	5,595	
	921	665	923	1,037	699	
静岡	724	113	78	79	89	160
	1,272,758	212,033	145,409	112,728	148,273	298,598
	1,758	1,876	1,864	1,427	1,666	1,866
山口	5			5		
	6,955			6,955		
	1,391			1,391		
福岡	299		6			
	513,800		9,234			
	1,718		1,539			

上段：数量=kg
 单位 中断：金額=円
 下段：単価=円

9月	10月	11月	12月	1月	2月	3月
						386
						166,839
						432
193	1,091	173	1,672	1,806	2,355	1,591
80,012	286,843	79,366	1,330,832	1,267,093	1,735,864	802,841
415	263	459	796	702	737	505
				113	244	998
				107,563	178,113	417,948
				952	730	419
			4			
			6,221			
			1,555			
		32	12	6	12	29
		34,884	13,090	4,860	20,844	15,002
		1,090	1,091	810	1,737	517
1,152	1,228	1,633	2,352	1,113	704	848
1,125,843	1,376,188	1,657,284	2,726,450	1,445,688	938,579	905,121
977	1,121	1,015	1,159	1,299	1,333	1,067
4,076	6,619	7,833	5,767	4,287	4,623	4,805
5,618,104	6,432,684	6,490,420	8,179,847	6,239,604	5,710,958	7,553,814
1,378	972	829	1,418	1,455	1,235	1,572
115	130	172	327	131	15	99
253,498	194,853	183,639	648,163	242,200	11,265	227,349
2,204	1,499	1,068	1,982	1,849	751	2,296
870	865	1,762	687	12		65
1,155,890	731,491	1,567,144	654,405	31,968		65,934
1,329	846	889	953	2,664		1,014
512	1,043	602	775	395	403	437
673,045	694,256	522,902	774,131	397,143	424,306	556,597
1,315	666	869	999	1,005	1,053	1,274
116	268	633	304	135	6	
258,498	258,537	404,929	334,051	276,388	13,176	
2,228	965	640	1,099	2,047	2,196	
740	1,332	1,628	473	472	1,011	28
816,096	1,207,424	1,239,775	1,148,952	693,836	754,721	90,925
1,103	906	762	2,429	1,470	747	3,247
4						
1,890						
473						
1,128	2,436	2,623	2,456	2,237	2,173	2,241
1,141,382	2,042,207	1,582,438	2,805,934	2,423,106	2,460,148	3,048,851
1,012	838	603	1,142	1,083	1,132	1,360
	12		27	231	449	1,404
	50,544		53,072	449,923	719,971	2,497,830
	4,212		1,966	1,948	1,603	1,779
525	502	394	675	648	481	272
1,203,892	1,199,254	950,508	1,689,805	1,657,680	1,173,170	657,731
2,293	2,389	2,412	2,503	2,558	2,439	2,418
4						18
2,457						22,162
614						1,231
62	31	19	34	7	22	30
111,456	54,118	39,085	47,628	14,980	33,414	55,036
1,798	1,746	2,057	1,401	2,140	1,519	1,835
				19	63	211
				52,380	120,787	331,399
				2,757	1,917	1,571

(1) 鮮魚

品目別・出荷地	計	4月	5月	6月	7月	8月
ひらめ	12	7	5			
大分	23,435	14,298	9,137			
	1,953	2,043	1,827			
宮崎	9					
	23,706					
	2,634					
かれい類	400,573	33,619	34,920	30,222	9,064	5,934
合計	264,768,404	18,085,479	16,081,010	14,797,298	7,068,353	5,697,602
平均単価	661	538	461	490	780	960
福島	80,502	5,110	6,012	6,837	329	112
	37,387,299	2,595,042	2,070,751	2,171,863	347,694	159,606
	464	508	344	318	1,057	1,425
北海道	80,768	2,768	3,085	2,454	1,806	921
	75,280,884	1,391,353	1,649,960	1,397,524	1,399,245	1,433,051
	932	503	535	569	775	1,556
青森	31,145	3,698	2,506	1,098	2,566	929
	20,913,456	1,808,225	1,097,418	562,094	2,283,318	1,067,260
	671	489	438	512	890	1,149
岩手	13,239	3,672	554	171	247	78
	7,377,595	1,298,563	175,781	63,931	162,054	51,473
	557	354	317	374	656	660
宮城	107,498	8,007	15,135	12,069	2,982	2,730
	69,094,205	5,292,516	6,996,464	6,481,871	1,841,596	1,606,663
	643	661	462	537	618	589
秋田	7,983	345	636	1,588	333	20
	5,219,846	259,868	403,724	1,095,964	362,755	21,384
	654	753	635	690	1,089	1,069
山形	1,701	264	352	390	63	4
	1,194,550	216,087	278,163	289,254	70,502	2,592
	702	819	790	742	1,119	648
茨城	52,652	7,996	5,116	5,138	163	23
	29,482,027	4,331,845	2,511,926	2,499,920	95,360	14,494
	560	542	491	487	585	630
千葉	11,709	1,156	790	296	572	140
	9,148,246	477,713	259,891	150,130	503,561	112,320
	781	413	329	507	880	802
東京	377	300				
	263,618	161,190				
	699	537				
神奈川	8					3
	7,862					5,162
	983					1,721
新潟	8,966	181	370	155		
	4,872,450	118,347	263,986	75,621		
	543	654	713	488		
石川	18	18				
	12,636	12,636				
	702	702				
福井	75					
	35,316					
	471					
静岡	13					
	5,400					
	415					
愛知	376	13	53	26	3	
	168,399	10,800	11,610	9,126	2,268	
	448	831	219	351	756	
兵庫	55					
	54,173					
	985					
鳥取	511					
	515,181					
	1,008					
島根	2,970	88	311			974
	3,722,571	109,674	361,336			1,223,597
	1,253	1,246	1,162			1,256

上段：数量=kg
 单位 中断：金額=円
 下段：単価=円

9月	10月	11月	12月	1月	2月	3月
			9 23,706 2,634			
24,345 13,933,728 572	31,411 19,677,109 626	46,221 31,940,911 691	68,768 52,462,982 763	36,758 31,880,349 867	38,863 28,555,252 735	40,448 24,588,331 608
6,410 2,525,301 394	10,141 4,323,665 426	10,105 4,399,859 435	10,424 4,691,084 450	5,567 3,610,218 649	8,987 5,033,298 560	10,468 5,458,918 521
921 1,264,788 1,373	4,017 4,316,336 1,075	17,751 16,763,863 944	28,847 27,757,270 962	12,808 13,132,182 1,025	3,499 3,582,781 1,024	1,891 1,192,531 631
1,325 604,832 456	1,299 833,565 642	2,680 1,927,020 719	3,153 2,035,778 646	2,854 2,577,038 903	4,782 3,842,122 803	4,255 2,274,786 535
221 173,698 786	6 3,823 637	74 46,625 630	229 156,908 685	814 654,780 804	2,453 1,902,267 775	4,720 2,687,692 569
7,244 4,654,259 642	7,710 5,000,733 649	4,143 2,459,366 594	15,835 10,688,580 675	6,379 5,050,404 792	13,240 10,056,286 760	12,024 8,965,467 746
2,619 1,467,446 560	880 618,846 703	1,128 640,619 568	220 167,709 762			214 181,531 848
458 253,172 553	58 20,174 348	11 3,953 359				101 60,653 601
2,574 1,302,760 506	4,059 2,152,332 530	5,851 3,011,832 515	4,909 2,991,381 609	4,870 3,041,194 624	5,633 4,009,368 712	6,320 3,519,615 557
66 22,680 344	19 4,995 263	279 136,685 490	4,335 3,395,985 783	3,436 3,791,205 1,103	222 90,358 407	398 202,723 509
		4 5,638 1,410	71 91,930 1,295			2 4,860 2,430
						5 2,700 540
1,853 918,393 496	2,410 1,446,694 600	3,312 1,629,202 492	677 415,455 614			8 4,752 594
54 26,244 486	21 9,072 432					
8 2,592 324	5 2,808 562					
12 3,240 270	119 27,648 232	22 13,176 599	29 14,472 499	20 14,256 713	37 29,700 803	42 32,103 764
	35 36,029 1,029			10 9,072 907	10 9,072 907	
169 134,282 795	106 106,617 1,006	236 274,282 1,162				
411 580,041 1,411	526 773,772 1,471	625 628,791 1,006	35 45,360 1,296			

(1) 鮮魚

品目別・出荷地	計	4月	5月	6月	7月	8月
かれい類 福岡	4 11,070 2,768					
鹿児島	3 1,620 540	3 1,620 540				
たら類 合計 平均単価	100,186 51,830,017 517	6,499 3,454,785 532	5,716 2,125,468 372	2,061 1,658,528 805	2,244 1,798,372 801	1,500 1,402,115 935
福島	9,556 1,860,216 195	2,134 419,947 197	2,836 247,816 87	86 48,838 568		
北海道	7,085 5,672,998 801	208 196,312 944	64 133,402 2,084	62 130,184 2,100	136 276,215 2,031	96 203,212 2,117
青森	40,674 22,010,141 541	1,105 1,077,030 975	843 613,764 728	799 597,607 748	1,748 1,086,944 622	1,051 693,884 660
岩手	1,529 351,206 230	78 16,891 217	164 20,602 126			
宮城	21,635 14,045,101 649	1,963 1,377,891 702	1,318 959,137 728	975 743,777 763	142 81,324 573	49 9,137 186
秋田	2,410 754,554 313					
山形	230 56,808 247					
茨城	13,680 2,487,196 182	852 130,949 154	391 31,117 80	62 5,636 91		
東京	400 173,340 433					
静岡	2,011 3,174,621 1,579	159 235,765 1,483	100 119,630 1,196	77 132,486 1,721	218 353,889 1,623	304 495,882 1,631
長崎	956 1,228,608 1,285					
鹿児島	20 15,228 761					
めぬけ類 合計 平均単価	7,120 11,702,587 1,644	1,188 1,977,536 1,665	939 1,217,833 1,297	657 1,050,110 1,598	497 839,311 1,689	435 558,263 1,283
福島	8 18,943 2,368					
北海道	50 197,511 3,950					
青森	607 1,222,051 2,013	32 69,768 2,180	12 21,006 1,751	31 73,407 2,368	90 225,288 2,503	96 48,287 503
岩手	4 11,070 2,768				4 11,070 2,768	
宮城	4,121 5,849,507 1,419	493 615,978 1,249	513 599,616 1,169	331 471,744 1,425	363 537,840 1,482	339 509,976 1,504
茨城	9 15,844 1,760					

上段：数量=kg
 单位 中断：金額=円
 下段：単価=円

9月	10月	11月	12月	1月	2月	3月
			4 11,070 2,768			
5,595 2,897,473 518	10,126 4,818,885 476	9,170 4,833,867 527	13,479 6,843,544 508	12,492 7,271,405 582	19,705 9,457,721 480	11,599 5,267,854 454
36 5,400 150	151 15,541 103	651 205,960 316	889 284,996 321	481 126,381 263	974 230,072 236	1,318 275,265 209
	140 299,052 2,136	2,251 1,145,783 509	1,798 1,194,459 664	1,254 649,069 518	515 1,015,740 1,972	561 429,570 766
4,506 2,192,436 487	7,674 3,210,871 418	4,843 2,645,610 546	7,638 3,717,922 487	4,564 2,729,283 598	3,961 1,974,100 498	1,942 1,470,690 757
7 2,333 333	4 1,134 284			219 80,066 366	991 219,429 221	66 10,751 163
469 443,070 945	487 375,510 771	440 331,301 753	1,043 724,917 695	3,945 2,865,323 726	7,329 3,784,164 516	3,475 2,349,550 676
240 75,379 314	752 220,460 293	140 45,651 326	1,053 347,832 330	225 65,232 290		
	80 17,712 221		150 39,096 261			
37 24,862 672	473 175,896 372	753 323,051 429	767 330,507 431	1,496 308,599 206	4,750 626,617 132	4,099 529,962 129
240 62,100 259	60 8,640 144			100 102,600 1,026		
60 91,893 1,532	305 494,069 1,620	87 130,679 1,502	126 194,419 1,543	208 344,852 1,658	229 378,991 1,655	138 202,066 1,464
					956 1,228,608 1,285	
		5 5,832 1,166	15 9,396 626			
304 467,856 1,539	324 510,645 1,576	367 610,827 1,664	620 1,090,126 1,758	436 731,566 1,678	610 1,171,368 1,920	743 1,477,146 1,988
					8 18,943 2,368	
	5 8,813 1,763					45 188,698 4,193
		5 8,262 1,652	112 270,335 2,414	75 114,307 1,524	5 14,213 2,843	149 377,178 2,531
264 399,168 1,512	279 419,256 1,503	270 401,760 1,488	414 620,784 1,499	281 420,617 1,497	297 444,528 1,497	277 408,240 1,474
	9 15,844 1,760					

(1) 鮮魚

品目別・出荷地	計	4月	5月	6月	7月	8月
めぬけ類	737	190	55	83	25	
千葉	1,839,862	532,583	110,862	167,755	46,915	
	2,496	2,803	2,016	2,021	1,877	
東京	620	170	194	91		
	1,082,190	290,811	283,023	162,244		
	1,745	1,711	1,459	1,783		
静岡	964	303	165	121	15	
	1,465,609	468,396	203,326	174,960	18,198	
	1,520	1,546	1,232	1,446	1,213	
きちじ	74,818	9,408	9,191	8,156	2,769	2,830
合計	152,099,328	18,238,764	17,455,521	14,871,277	5,846,181	7,297,097
平均単価	2,033	1,939	1,899	1,823	2,111	2,578
福島	2,359	333	475	241	4	
	3,541,950	583,340	660,581	288,900	1,080	
	1,501	1,752	1,391	1,199	270	
北海道	15,315	2,341	1,274	883	742	1,150
	49,655,440	6,372,518	4,096,634	3,083,983	3,001,418	4,276,034
	3,242	2,722	3,216	3,493	4,045	3,718
青森	23,117	4,939	5,034	3,154	745	337
	38,604,746	8,351,910	8,422,056	4,212,540	1,394,064	1,391,807
	1,670	1,691	1,673	1,336	1,871	4,130
岩手	12,751	316	535	1,065	126	
	26,064,439	1,030,115	1,370,347	2,177,594	185,166	
	2,044	3,260	2,561	2,045	1,470	
宮城	17,024	1,370	1,539	1,488	1,109	1,280
	24,419,309	1,729,685	2,226,280	2,349,065	1,164,564	1,420,524
	1,434	1,263	1,447	1,579	1,050	1,110
茨城	1,277	43	256	553	21	
	1,929,525	70,238	461,895	810,335	31,428	
	1,511	1,633	1,804	1,465	1,497	
千葉	2,673	66	9	753	22	45
	6,967,642	100,958	14,904	1,873,476	68,461	101,812
	2,607	1,530	1,656	2,488	3,112	2,262
東京	175		69	19		18
	740,232		202,824	75,384		106,920
	4,230		2,939	3,968		5,940
静岡	127					
	176,045					
	1,386					
はたはた	2,190		47	10		1
合計	837,761		15,325	1,620		8,370
平均単価	383		326	162		8,370
北海道	93					
	92,988					
	1,000					
青森	1,486					
	430,272					
	290					
宮城	35			10		
	18,630			1,620		
	532			162		
秋田	18					
	15,120					
	840					
山形	222					
	121,138					
	546					
東京	288					
	135,918					
	472					
新潟	47		47			
	15,325		15,325			
	326		326			
兵庫	1					1
	8,370					8,370
	8,370					8,370

上段：数量=kg
 单位 中断：金額=円
 下段：単価=円

9月	10月	11月	12月	1月	2月	3月
	13	39	40	55	218	19
	31,741	98,604	109,890	150,094	530,258	61,160
	2,442	2,528	2,747	2,729	2,432	3,219
	10	8	6	10	23	108
	23,997	19,959	15,309	22,507	53,611	210,729
	2,400	2,495	2,552	2,251	2,331	1,951
40	8	45	48	15	59	145
68,688	10,994	82,242	73,808	24,041	109,815	231,141
1,717	1,374	1,828	1,538	1,603	1,861	1,594
3,551	4,401	4,656	8,703	4,584	5,897	10,672
7,424,632	8,884,387	10,697,952	21,248,913	9,333,100	11,783,157	19,018,347
2,091	2,019	2,298	2,442	2,036	1,998	1,782
183	321	124	200	256	152	70
300,024	499,306	194,778	259,378	370,159	289,926	94,478
1,639	1,555	1,571	1,297	1,446	1,907	1,350
1,254	1,459	1,585	1,770	188	307	2,362
4,133,991	4,615,833	5,781,672	7,260,160	962,496	1,334,707	4,735,994
3,297	3,164	3,648	4,102	5,120	4,348	2,005
335	340	478	3,166	202	1,154	3,233
804,481	599,076	811,512	6,423,003	216,162	1,317,611	4,660,524
2,401	1,762	1,698	2,029	1,070	1,142	1,442
460	757	723	909	2,279	2,414	3,167
690,951	1,329,804	1,156,486	2,113,667	4,814,218	4,968,810	6,227,281
1,502	1,757	1,600	2,325	2,112	2,058	1,966
1,254	1,366	1,448	1,507	1,098	1,855	1,710
1,350,648	1,562,047	2,242,350	2,152,462	1,438,517	3,838,428	2,944,739
1,077	1,144	1,549	1,428	1,310	2,069	1,722
40	60	223	15			66
71,907	90,828	307,736	15,703			69,455
1,798	1,514	1,380	1,047			1,052
	8	39	1,136	561	15	19
	18,630	156,762	3,024,540	1,531,548	33,675	42,876
	2,329	4,020	2,662	2,730	2,245	2,257
9	15					45
46,332	65,772					243,000
5,148	4,385					5,400
16	75	36				
26,298	103,091	46,656				
1,644	1,375	1,296				
		532	1,414			186
		321,516	404,784			86,146
		604	286			463
		81	12			
		89,100	3,888			
		1,100	324			
		84	1,402			
		29,376	400,896			
		350	286			
		25				
		17,010				
		680				
		18				
		15,120				
		840				
		36				186
		34,992				86,146
		972				463
		288				
		135,918				
		472				

(1) 鮮魚

品目別・出荷地	計	4月	5月	6月	7月	8月
いしもち	9,830	1,641	864	471	705	1,080
合計	3,109,939	482,041	283,062	155,585	325,485	390,989
平均単価	316	294	328	330	462	362
福島	114 32,475 285		4 864 216			
宮城	3,919 1,091,525 279				168 59,454 354	805 251,512 312
山形	4 2,592 648					
茨城	4,380 1,315,712 300	1,636 480,421 294	693 207,975 300	317 91,962 290		
千葉	1,138 539,671 474	5 1,620 324	159 71,631 451	50 18,900 378	537 266,031 495	247 125,869 510
東京	9 2,430 270					
宮崎	128 54,400 425		8 2,592 324	104 44,723 430		
鹿児島	138 71,134 515					28 13,608 486
ほうぼう類	16,446	3,735	2,530	652	329	87
合計	5,903,733	1,027,640	866,941	187,612	180,661	84,979
平均単価	359	275	343	288	549	977
福島	5,194 995,873 192	1,139 167,103 147	351 51,268 146	114 27,945 245		
北海道	12 3,057 255		6 1,021 170			
青森	84 22,471 268	68 14,516 213			12 7,258 605	
岩手	43 23,695 551			6 1,296 216		
宮城	1,643 740,698 451		553 101,216 183	183 59,643 326	237 100,486 424	50 33,582 672
秋田	92 15,195 165		84 13,834 165			
山形	51 20,455 401		21 10,887 518			6 2,268 378
茨城	6,656 2,275,327 342	1,228 241,694 197	1,244 507,611 408	344 93,328 271	64 55,021 860	
千葉	1,997 1,300,430 651	1,285 587,803 457	204 150,298 737		16 17,896 1,119	21 35,661 1,698
東京	22 18,144 825		5 5,616 1,123	5 5,400 1,080		
神奈川	1 432 432		1 432 432			
新潟	51 17,215 338		51 17,215 338			

上段：数量=kg
 单位 中断：金額=円
 下段：単価=円

9月	10月	11月	12月	1月	2月	3月
629 247,497 393	2,295 593,484 259	753 218,915 291	460 121,209 263	300 90,921 303	120 39,971 333	512 160,780 314
		23 8,380 364	74 18,592 251			13 4,639 357
505 185,295 367	1,851 435,424 235	590 159,840 271				
						4 2,592 648
5 2,246 449	444 158,060 356	50 9,115 182	386 102,617 266	300 90,921 303	54 18,846 349	495 153,549 310
		90 41,580 462			50 14,040 281	
9 2,430 270						
					16 7,085 443	
110 57,526 523						
2,081 591,436 284	2,183 615,878 282	1,283 327,133 255	670 359,635 537	656 372,903 568	661 358,058 542	1,579 930,857 590
1,545 205,826 133	1,493 208,084 139	240 75,643 315	118 69,520 589	94 96,022 1,022	88 85,050 966	12 9,412 784
		6 2,036 339				
		4 697 174				
18 17,539 974			12 2,592 216	7 2,268 324		
84 68,682 818	244 161,893 663	59 43,524 738	99 36,650 370	121 121,074 1,001	4 1,327 332	9 12,621 1,402
8 1,361 170						
8 907 113						16 6,393 400
378 248,790 658	423 210,261 497	972 202,803 209	429 243,745 568	426 140,406 330	349 176,737 506	799 154,931 194
10 8,640 864	8 13,349 1,669				43 26,774 623	410 460,009 1,122
			12 7,128 594			

(1) 鮮魚

品目別・出荷地	計	4月	5月	6月	7月	8月
ほうぼう類	297					
富山	79,596					
	268					
広島	56					5
	84,339					7,290
	1,506					1,458
山口	58	5	6			5
	61,970	5,724	4,001			6,178
	1,068	1,145	667			1,236
福岡	175	10				
	228,161	10,800				
	1,304	1,080				
大分	11		4			
	13,003		3,542			
	1,182		886			
宮崎	3					
	3,672					
	1,224					
すずき	36,597	3,514	2,813	3,695	3,469	4,247
合計	26,097,212	2,277,368	1,980,334	3,220,582	3,708,384	4,284,608
平均単価	713	648	704	872	1,069	1,009
福島	225	40	5		91	15
	118,233	26,292	2,074		65,124	8,100
	525	657	415		716	540
青森	116	18	64			
	103,410	16,891	64,357			
	891	938	1,006			
岩手	6					
	20,736					
	3,456					
宮城	1,086					
	515,887					
	475					
山形	5					
	1,987					
	397					
茨城	675					
	193,655					
	287					
千葉	32,085	3,394	2,600	3,614	2,843	3,524
	22,942,926	2,170,281	1,821,806	3,150,263	3,118,574	3,636,531
	715	639	701	872	1,097	1,032
東京	253	40	28	28	12	104
	183,385	19,008	13,738	24,440	16,071	78,343
	725	475	491	873	1,339	753
神奈川	300					
	113,400					
	378					
新潟	89		89			
	57,737		57,737			
	649		649			
山口	44					
	81,940					
	1,862					
愛媛	1,493		18	52	523	604
	1,411,114		9,088	44,475	508,615	561,634
	945		505	855	972	930
福岡	135					
	208,999					
	1,548					
大分	63	17		1		
	121,285	36,634		1,404		
	1,925	2,155		1,404		
宮崎	8					
	2,722					
	340					

上段：数量=kg
 单位 中断：金額=円
 下段：単価=円

9月	10月	11月	12月	1月	2月	3月
					159	138
					44,712	34,884
					281	253
19	15	2		8	7	
28,211	22,291	2,430		13,133	10,984	
1,485	1,486	1,215		1,642	1,569	
11					11	20
11,480					12,474	22,113
1,044					1,134	1,106
						165
						217,361
						1,317
						7
						9,461
						1,352
						3
						3,672
						1,224
2,718	1,969	1,945	4,045	2,782	2,161	3,239
2,402,560	1,376,330	1,159,922	1,906,765	1,269,072	946,286	1,565,001
884	699	596	471	456	438	483
			67		7	
			14,537		2,106	
			217		301	
		34				
		22,162				
		652				
	6					
	20,736					
	3,456					
		166	507	178	22	213
		70,837	210,586	97,256	9,439	127,769
		427	415	546	429	600
	5					
	1,987					
	397					
				353	257	65
				104,597	53,612	35,446
				296	209	545
2,406	1,958	1,699	3,071	2,234	1,827	2,915
2,099,414	1,353,607	984,410	1,443,019	1,031,805	795,647	1,337,569
873	691	579	470	462	435	459
16			25			
15,844			15,941			
990			638			
			300			
			113,400			
			378			
		24	20			
		48,687	33,253			
		2,029	1,663			
296						
287,302						
971						
		22	47		27	39
		33,826	73,307		48,503	53,363
		1,538	1,560		1,796	1,368
				17	21	7
				35,414	36,979	10,854
				2,083	1,761	1,551
			8			
			2,722			
			340			

(1) 鮮魚

品目別・出荷地	計	4月	5月	6月	7月	8月
すずき	14	5	9			
鹿児島	19,796	8,262	11,534			
	1,414	1,652	1,282			
あんこう	99,080	3,919	3,738	3,543	1,055	3,388
合計	107,624,561	3,087,438	2,826,918	2,369,670	1,456,045	3,498,229
平均単価	1,086	788	756	669	1,380	1,033
福島	8,833	281	254	179		
	8,491,885	158,997	128,319	114,685		
	961	566	505	641		
北海道	40					
	12,960					
	324					
青森	13,641	2,140	1,311	1,288	230	
	10,225,571	567,323	415,056	415,103	74,520	
	750	265	317	322	324	
岩手	1,938	127	254	603	228	18
	1,346,988	53,455	78,058	229,819	84,630	9,353
	695	421	307	381	371	520
宮城	13,109	173	1,045	1,028	199	2,326
	14,067,722	52,212	369,205	343,736	81,139	1,079,111
	1,073	302	353	334	408	464
秋田	233					
	144,406					
	620					
山形	61					
	40,024					
	656					
茨城	12,342	1,001	856	414	387	722
	31,404,642	2,180,326	1,824,724	1,255,122	1,211,004	2,269,080
	2,545	2,178	2,132	3,032	3,129	3,143
千葉	10,500	156	9	16	11	
	10,102,267	54,281	2,916	6,345	4,752	
	962	348	324	397	432	
東京	571	24				
	341,820	2,592				
	599	108				
神奈川	4,358					
	3,307,657					
	759					
新潟	46					
	32,950					
	716					
静岡	679					
	635,335					
	936					
愛知	43			15		
	39,398			4,860		
	916			324		
京都	190					
	545,400					
	2,871					
兵庫	28,784					
	23,190,533					
	806					
島根	2,925	8	9			288
	3,020,208	7,884	8,640			102,767
	1,033	986	960			357
山口	63					34
	71,636					37,918
	1,137					1,115
愛媛	399					
	308,130					
	772					
福岡	11	9				
	12,960	10,368				
	1,178	1,152				

上段：数量=kg
 单位 中断：金額=円
 下段：単価=円

9月	10月	11月	12月	1月	2月	3月
2,850	5,620	13,260	24,101	14,751	13,799	9,056
3,305,578	7,735,152	15,108,717	28,283,745	16,411,440	15,432,121	8,109,508
1,160	1,376	1,139	1,174	1,113	1,118	895
478	737	1,218	1,618	302	1,479	2,287
207,286	693,405	1,342,110	1,855,298	366,689	1,880,075	1,745,021
434	941	1,102	1,147	1,214	1,271	763
						40
						12,960
						324
74	389	1,003	1,748	1,230	1,227	3,001
42,077	398,901	1,084,984	2,671,147	1,533,302	1,460,482	1,562,676
569	1,025	1,082	1,528	1,247	1,190	521
9	14	81	240	116	95	153
5,022	21,708	122,191	360,332	188,202	91,855	102,363
558	1,551	1,509	1,501	1,622	967	669
153	395	698	3,280	1,920	1,366	526
69,293	452,769	1,002,284	5,436,870	2,921,259	1,724,828	535,016
453	1,146	1,436	1,658	1,521	1,263	1,017
3		230				
1,620		142,786				
540		621				
48			13			
26,200			13,824			
546			1,063			
619	1,177	1,197	1,838	1,410	1,402	1,319
1,585,591	2,979,168	2,912,974	5,384,679	3,848,264	3,042,148	2,911,562
2,562	2,531	2,434	2,930	2,729	2,170	2,207
678	665	1,532	2,375	2,356	1,793	909
817,560	731,700	1,569,923	2,236,903	2,134,853	1,901,146	641,888
1,206	1,100	1,025	942	906	1,060	706
120	84	42	60		73	168
85,968	82,296	36,288	21,384		44,604	68,688
716	980	864	356		611	409
329	230	552	1,460	1,109	617	61
240,840	197,748	467,964	1,104,905	594,621	648,551	53,028
732	860	848	757	536	1,051	869
3		15			9	19
972		19,575			5,443	6,960
324		1,305			605	366
134	390	118	16	11		10
92,847	388,988	104,932	16,956	13,068		18,544
693	997	889	1,060	1,188		1,854
	7	10		5	6	
	4,212	21,600		3,974	4,752	
	602	2,160		795	792	
	10	40	60	30	40	10
	25,920	111,240	174,960	87,480	116,640	29,160
	2,592	2,781	2,916	2,916	2,916	2,916
48	983	5,024	10,675	5,999	5,590	465
40,176	1,050,700	4,681,314	8,238,864	4,466,755	4,371,143	341,581
837	1,069	932	772	745	782	735
142	498	1,425	204	175	90	86
76,129	660,765	1,430,302	321,776	208,019	126,457	77,469
536	1,327	1,004	1,577	1,189	1,405	901
12			5		12	
13,997			5,724		13,997	
1,166			1,145		1,166	
	41	75	259	24		
	46,872	58,250	189,109	13,899		
	1,143	777	730	579		
						2
						2,592
						1,296

(1) 鮮魚

品目別・出荷地	計	4月	5月	6月	7月	8月
あんこう	6					
宮崎	6,124					
	1,021					
鹿児島	308					
	275,945					
	896					
しらうお	1,796	201	221	125		5
合計	4,034,567	506,304	531,036	317,628		9,450
平均単価	2,246	2,519	2,403	2,541		1,890
福島	379	77	1	3		
	953,100	206,064	2,700	15,660		
	2,515	2,676	2,700	5,220		
北海道	10					
	4,860					
	486					
青森	1,248	101	132	122		5
	2,665,613	212,112	311,688	301,968		9,450
	2,136	2,100	2,361	2,475		1,890
岩手	5					
	11,664					
	2,333					
宮城	64	12	52			
	160,056	43,200	116,856			
	2,501	3,600	2,247			
茨城	88	9	36			
	230,202	35,856	99,792			
	2,616	3,984	2,772			
佐賀	2	2				
	9,072	9,072				
	4,536	4,536				
このしろ	3,360	289	297	247	273	269
合計	4,291,674	385,930	396,771	447,727	361,142	331,581
平均単価	1,277	1,335	1,336	1,813	1,323	1,233
福島	225		20	10	20	32
	268,164		2,160	22,680	2,160	31,536
	1,192		108	2,268	108	986
青森	60	60				
	8,640	8,640				
	144	144				
宮城	39				39	
	5,584				5,584	
	143				143	
秋田	25					25
	13,348					13,348
	534					534
山形	11					11
	1,145					1,145
	104					104
茨城	22					
	6,782					
	308					
千葉	759	28	66	44	39	30
	354,672	34,560	61,236	8,640	23,652	32,184
	467	1,234	928	196	606	1,073
石川	90					
	60,480					
	672					
愛知	1,158	136	101	93	109	71
	2,480,331	262,270	217,815	243,607	204,898	148,608
	2,142	1,928	2,157	2,619	1,880	2,093
佐賀	971	65	110	100	66	100
	1,092,528	80,460	115,560	172,800	124,848	104,760
	1,125	1,238	1,051	1,728	1,892	1,048
どんこ	57,853	6,662	1,773	4,036	6,558	2,667
合計	22,134,395	2,465,863	642,643	1,224,677	1,951,409	971,961
平均単価	383	370	362	303	298	364

単位 上段：数量=kg
 中断：金額=円
 下段：単価=円

9月	10月	11月	12月	1月	2月	3月
			6 6,124 1,021			
			244 244,890 1,004	64 31,055 485		
183 383,670 2,097	210 390,669 1,860	159 260,928 1,641	122 224,046 1,836	128 330,890 2,585	258 592,164 2,295	184 487,782 2,651
				48 152,064 3,168	128 288,900 2,257	122 287,712 2,358
		10 4,860 486				
183 383,670 2,097	205 379,005 1,849	149 256,068 1,719	114 205,686 1,804	80 178,826 2,235	110 274,320 2,494	47 152,820 3,251
	5 11,664 2,333					
			8 18,360 2,295		20 28,944 1,447	15 47,250 3,150
253 287,064 1,135	363 302,714 834	251 273,177 1,088	435 636,294 1,463	204 192,911 946	193 282,810 1,465	286 393,553 1,376
55 49,572 901	24 6,264 261	10 25,272 2,527	19 50,544 2,660	10 2,160 216	10 25,272 2,527	15 50,544 3,370
		7 2,484 355			11 1,188 108	4 3,110 778
	96 34,344 358	108 39,528 366	168 56,376 336	114 43,416 381	6 1,944 324	60 18,792 313
40 32,940 824	50 27,540 551					
68 123,552 1,817	113 178,406 1,579	66 164,853 2,498	208 496,974 2,389	50 110,075 2,202	56 132,366 2,364	87 196,907 2,263
90 81,000 900	80 56,160 702	60 41,040 684	40 32,400 810	30 37,260 1,242	110 122,040 1,109	120 124,200 1,035
3,550 1,499,715 422	4,372 1,822,694 417	4,236 1,748,169 413	6,793 2,553,160 376	3,783 1,643,334 434	5,711 2,697,576 472	7,712 2,913,194 378

(1) 鮮魚

品目別・出荷地	計	4月	5月	6月	7月	8月
どんこ	66					
福島	13,230					
	200					
北海道	11,431	3,182	334			
	4,172,292	1,156,924	119,253			
	365	364	357			
青森	27,480	3,423	901	2,371	2,640	1,452
	11,587,802	1,287,436	351,297	746,619	913,172	621,848
	422	376	390	315	346	428
岩手	10,618	40	406	1,431	3,054	955
	3,248,677	13,068	133,051	409,661	821,322	276,988
	306	327	328	286	269	290
宮城	4,333		126	234	838	260
	1,773,162		37,228	68,397	208,437	73,125
	409		295	292	249	281
茨城	1,939	7			26	
	764,714	3,159			8,478	
	394	451			326	
千葉	1,985	10	6			
	574,432	5,276	1,814			
	289	528	302			
鹿児島	1					
	86					
	86					
えび類	12,559	1,504	1,258	1,023	998	927
合計	43,232,877	4,895,685	4,483,805	3,036,787	3,232,453	3,562,062
平均単価	3,442	3,255	3,564	2,969	3,239	3,843
福島	256	12		29	11	135
	1,088,813	64,087		35,640	59,400	611,140
	4,253	5,341		1,229	5,400	4,527
北海道	3,195	468	465	478	412	270
	6,078,535	837,418	852,433	683,515	731,594	513,384
	1,903	1,789	1,833	1,430	1,776	1,901
青森	8		3		4	
	9,094		6,912		1,890	
	1,137		2,304		473	
宮城	889			8	45	4
	540,691			21,384	73,958	5,000
	608			2,673	1,644	1,250
山形	33		33			
	31,622		31,622			
	958		958			
茨城	622	34	15	4	24	
	1,317,492	75,384	39,377	14,040	209,088	
	2,118	2,217	2,625	3,510	8,712	
千葉	654	10	75	39	38	5
	3,150,588	63,061	494,187	269,558	125,993	47,250
	4,817	6,306	6,589	6,912	3,316	9,450
東京	761	97	102	48	15	5
	1,861,963	305,262	327,175	125,971	17,280	8,370
	2,447	3,147	3,208	2,624	1,152	1,674
富山	281	192	89			
	1,304,380	886,140	418,240			
	4,642	4,615	4,699			
石川	45		21			
	79,380		39,960			
	1,764		1,903			
岐阜	125	125				
	366,768	366,768				
	2,934	2,934				
静岡	166	12	12			
	1,068,493	77,760	48,384			
	6,437	6,480	4,032			
愛知	2,258	146	147	173	233	235
	4,934,763	286,605	288,900	339,039	597,780	622,620
	2,185	1,963	1,965	1,960	2,566	2,649

上段：数量=kg
 单位 中断：金額=円
 下段：単価=円

9月	10月	11月	12月	1月	2月	3月
60 11,610 194	6 1,620 270					
15 2,970 198	39 11,578 297	181 74,304 411		845 322,607 382	2,379 939,234 395	4,456 1,545,422 347
2,441 1,128,778 462	2,867 1,299,451 453	2,694 1,161,244 431	2,353 939,180 399	1,172 571,822 488	2,279 1,325,570 582	2,887 1,241,385 430
835 290,860 348	1,097 355,729 324	500 160,650 321	848 265,243 313	764 265,173 347	483 190,836 395	205 66,096 322
122 38,675 317	16 7,776 486	187 59,400 318	1,745 797,688 457	590 340,740 578	194 124,632 642	21 17,064 813
32 10,811 338	307 132,219 431	674 292,571 434	359 150,795 420	55 20,714 377	336 102,740 306	143 43,227 302
45 16,011 356	40 14,321 358		1,487 400,168 269	357 122,278 343	40 14,564 364	
			1 86 86			
1,210 3,686,583 3,047	1,667 3,625,096 2,175	749 3,170,933 4,234	1,072 5,354,057 4,994	524 2,255,051 4,304	481 1,973,440 4,103	1,146 3,956,925 3,453
62 290,282 4,682	6 22,108 3,685			1 6,156 6,156		
110 201,141 1,829	167 389,076 2,330	149 302,885 2,033	18 45,587 2,533	84 140,162 1,669	41 69,832 1,703	533 1,311,508 2,461
1 292 292						
25 17,475 699	725 299,322 413	3 11,826 3,942	37 22,356 604			42 89,370 2,128
465 861,430 1,853	67 81,183 1,212	6 22,680 3,780				7 14,310 2,044
122 431,525 3,537	109 269,050 2,468	24 140,778 5,866	177 1,080,831 6,106	35 135,410 3,869	4 21,168 5,292	16 71,777 4,486
10 16,200 1,620	147 293,598 1,997	95 235,872 2,483	69 225,191 3,264	33 106,974 3,242	40 58,050 1,451	100 142,020 1,420
				12 19,548 1,629	12 19,872 1,656	
	13 99,652 7,666	14 83,376 5,955	83 502,335 6,052	17 139,320 8,195	5 38,718 7,744	10 78,948 7,895
214 535,626 2,503	157 350,919 2,235	192 368,820 1,921	261 505,548 1,937	139 306,450 2,205	175 334,908 1,914	186 397,548 2,137

(1) 鮮魚

品目別・出荷地	計	4月	5月	6月	7月	8月
えび類	15	10	5			
三重	126,360	83,592	42,768			
	8,424	8,359	8,554			
京都	1 0 0					
兵庫	2,305 16,315,992 7,079	305 1,432,944 4,698	195 1,373,004 7,041	180 1,232,064 6,845	171 1,224,180 7,159	191 1,419,768 7,433
山口	5 7,452 1,490		5 7,452 1,490			
愛媛	39 78,346 2,009		11 22,099 2,009		7 14,062 2,009	
福岡	467 2,144,799 4,593	32 136,296 4,259	39 167,616 4,298	37 157,788 4,265	36 172,476 4,791	78 310,770 3,984
大分	13 33,048 2,542		6 17,280 2,880	7 15,768 2,253		
宮崎	2 4,752 2,376				2 4,752 2,376	
鹿児島	109 288,166 2,644	39 63,288 1,623	5 27,756 5,551	5 8,100 1,620		4 23,760 5,940
沖縄	310 2,401,380 7,746	22 217,080 9,867	30 278,640 9,288	15 133,920 8,928		
かに類 合計 平均単価	53,335 91,360,949 1,713	5,594 8,842,705 1,581	8,389 8,988,810 1,071	5,486 6,498,990 1,185	6,295 8,387,135 1,332	3,900 6,382,195 1,636
福島	5,708 5,298,216 928	177 203,558 1,150	404 295,726 732	641 460,998 719	747 411,480 551	397 366,325 923
北海道	24,216 48,070,571 1,985	3,462 5,409,623 1,563	2,499 4,005,429 1,603	1,690 2,746,860 1,625	2,794 4,200,557 1,503	1,776 2,929,695 1,650
青森	10,068 14,565,329 1,447	1,403 2,179,116 1,553	952 1,774,094 1,864	579 1,032,912 1,784	1,941 2,487,413 1,282	1,370 1,845,775 1,347
岩手	47 31,849 678				21 17,842 850	15 10,184 679
宮城	3,618 4,545,183 1,256	434 488,268 1,125	847 1,148,874 1,356	740 1,209,529 1,634	69 34,863 505	93 71,366 767
山形	41 176,676 4,309		15 17,884 1,192			
茨城	7 41,926 5,989					
千葉	21 31,438 1,497					21 31,438 1,497
東京	9,080 17,194,853 1,894	118 562,140 4,764	3,672 1,746,803 476	1,830 1,034,219 565	722 1,230,660 1,705	228 1,127,412 4,945
新潟	42 68,040 1,620					
福井	4 90,720 22,680					

上段：数量=kg
 单位 中断：金額=円
 下段：単価=円

9月	10月	11月	12月	1月	2月	3月
	1 0 0					
160 1,166,616 7,291	184 1,393,200 7,572	191 1,548,504 8,107	275 2,095,956 7,622	116 894,240 7,709	153 1,099,980 7,189	184 1,435,536 7,802
	6 12,052 2,009	5 10,044 2,009		5 10,045 2,009		5 10,044 2,009
32 101,196 3,162	33 84,996 2,576	16 49,248 3,078	60 346,923 5,782	56 340,686 6,084	31 186,192 6,006	17 90,612 5,330
	7 19,980 2,854		29 49,270 1,699	7 20,520 2,931		13 75,492 5,807
9 64,800 7,200	45 309,960 6,888	54 396,900 7,350	63 480,060 7,620	19 135,540 7,134	20 144,720 7,236	33 239,760 7,265
3,200 4,939,339 1,544	2,610 5,201,321 1,993	2,473 5,452,639 2,205	6,619 18,362,562 2,774	2,178 4,983,219 2,288	2,528 5,240,042 2,073	4,063 8,081,992 1,989
764 538,024 704	399 352,280 883	45 37,217 827	843 863,741 1,025	621 700,240 1,128	225 301,417 1,340	445 767,210 1,724
988 2,251,001 2,278	906 2,400,558 2,650	1,573 3,547,832 2,255	4,109 11,890,121 2,894	1,061 2,694,709 2,540	1,467 2,615,172 1,783	1,891 3,379,014 1,787
658 962,593 1,463	809 1,177,324 1,455	508 509,112 1,002	617 651,748 1,056	125 144,612 1,157	255 542,700 2,128	851 1,257,930 1,478
7 2,268 324	4 1,555 389					
652 566,105 868	176 178,016 1,011		24 17,744 739	28 21,622 772	130 90,985 700	425 717,811 1,689
	13 56,786 4,368		13 102,006 7,847			
3 4,774 1,591			4 37,152 9,288			
123 601,074 4,887	175 897,912 5,131	279 1,284,768 4,605	843 4,138,074 4,909	253 1,145,232 4,527	420 1,613,304 3,841	417 1,813,255 4,348
	40 66,420 1,661	2 1,620 810				
				4 90,720 22,680		

(1) 鮮魚

品目別・出荷地	計	4月	5月	6月	7月	8月
かに類	52					
兵庫	180,404					
	3,469					
鳥取	171					
	768,798					
	4,496					
福岡	95					
	155,412					
	1,636					
大分	140					
	89,370					
	638					
宮崎	1				1	
	4,320				4,320	
	4,320				4,320	
鹿児島	24			6		
	47,844			14,472		
	1,994			2,412		
いか類	465,833	43,343	24,239	23,162	39,113	31,616
合計	273,701,347	26,170,028	16,026,500	13,840,664	21,180,598	20,247,729
平均単価	588	604	661	598	542	640
福島	29,215	4,482	2,717	1,743	1,547	1,401
	17,101,345	3,752,547	2,187,810	1,289,778	1,110,948	1,035,561
	585	837	805	740	718	739
北海道	26,302	13,608	14			
	10,586,959	5,094,835	25,272			
	403	374	1,805			
青森	245,702	9,110	7,146	10,437	31,384	23,648
	130,644,211	4,084,020	3,272,233	5,025,051	15,095,777	13,408,315
	532	448	458	481	481	567
岩手	5,608	36	226	300		168
	3,490,912	29,484	189,000	74,520		81,648
	622	819	836	248		486
宮城	60,761	620	925	3,522	3,416	3,813
	38,082,607	266,166	668,661	2,427,899	2,219,827	2,788,602
	627	429	723	689	650	731
山形	6,635		2,647	3,761	227	
	3,185,697		1,050,408	2,030,551	104,738	
	480		397	540	461	
茨城	46,092	6,018	3,378	2,091	1,768	1,668
	29,858,419	4,026,203	2,276,290	1,429,888	1,285,548	1,237,733
	648	669	674	684	727	742
千葉	25,577	5,502	4,936	59		
	20,169,960	4,972,918	4,102,758	49,410		
	789	904	831	837		
東京	1,530	317	90	49	70	65
	1,836,867	227,448	162,324	101,682	138,662	143,262
	1,201	718	1,804	2,075	1,981	2,204
神奈川	168		14	77	12	
	358,140		33,135	108,757	45,738	
	2,132		2,367	1,412	3,812	
新潟	267		150		11	
	164,106		81,108		4,320	
	615		541		393	
富山	6,879	892	724	387		
	5,313,264	1,051,207	583,848	108,864		
	772	1,178	806	281		
福井	3,942	1,580	862			
	3,445,200	1,312,038	798,282			
	874	830	926			
静岡	228					
	114,048					
	500					
兵庫	213	13			25	35
	214,164	12,960			36,180	39,420
	1,005	997			1,447	1,126

上段：数量=kg
 单位 中断：金額=円
 下段：単価=円

9月	10月	11月	12月	1月	2月	3月
			52 180,404 3,469			
		6 39,150 6,525	60 380,322 6,339	45 143,262 3,184	31 76,464 2,467	29 129,600 4,469
			54 101,250 1,875	36 36,990 1,028		5 17,172 3,434
	80 56,430 705	60 32,940 549				
5 13,500 2,700	8 14,040 1,755			5 5,832 1,166		
42,545 22,356,310 525	46,942 25,448,130 542	57,048 30,116,555 528	48,880 27,345,418 559	32,987 21,089,542 639	42,994 25,434,102 592	32,964 24,445,771 742
4,657 1,718,643 369	3,304 1,327,056 402	1,266 679,644 537	3,246 1,268,946 391	1,708 997,402 584	2,269 1,208,022 532	875 524,988 600
56 23,220 415	45 9,720 216				12,579 5,433,912 432	
27,859 13,872,633 498	33,323 17,471,020 524	42,166 21,066,701 500	30,268 17,446,628 576	12,228 8,194,364 670	8,583 5,592,002 652	9,550 6,115,467 640
479 107,752 225	737 352,977 479	1,535 783,481 510	1,115 761,308 683	1,012 1,110,742 1,098		
6,583 4,239,686 644	6,430 3,756,877 584	8,378 4,901,013 585	9,176 4,866,318 530	6,295 3,812,260 606	6,607 4,356,526 659	4,996 3,778,772 756
2,381 1,645,504 691	2,447 1,703,772 696	3,305 2,063,831 624	3,573 2,218,278 621	10,137 5,914,235 583	5,022 3,269,718 651	4,304 2,787,419 648
144 90,720 630		24 5,184 216	1,148 465,998 406	1,243 577,498 465	4,103 2,748,675 670	8,418 7,156,799 850
34 108,648 3,196	328 180,868 551	13 70,470 5,421	26 55,210 2,123	123 301,925 2,455	41 30,240 738	374 316,128 845
		24 59,205 2,467	15 36,515 2,434	14 37,260 2,661	10 32,400 3,240	2 5,130 2,565
					77 54,054 702	29 24,624 849
		114 96,066 843	25 10,800 432	42 16,200 386	2,564 1,624,211 633	2,131 1,822,068 855
					78 125,280 1,606	1,422 1,209,600 851
			228 114,048 500			
140 125,604 897						

(1) 鮮魚

品目別・出荷地	計	4月	5月	6月	7月	8月
いか類	1,234	550	186			
鳥取	1,467,785	549,936	168,048			
	1,189	1,000	903			
島根	698	31		217	220	150
	948,402	16,686		271,296	312,444	225,936
	1,359	538		1,250	1,420	1,506
山口	699	362	24	222	76	
	850,824	302,724	44,280	338,040	141,480	
	1,217	836	1,845	1,523	1,862	
香川	15					
	12,150					
	810					
福岡	3,793	132	137	264	357	668
	5,339,098	292,452	250,841	540,756	684,936	1,287,252
	1,408	2,216	1,831	2,048	1,919	1,927
長崎	30	30				
	34,560	34,560				
	1,152	1,152				
大分	128	35	40	15		
	302,356	116,758	86,810	30,866		
	2,362	3,336	2,170	2,058		
宮崎	2	2				
	5,216	5,216				
	2,608	2,608				
鹿児島	64	23	23	18		
	80,568	21,870	45,392	13,306		
	1,259	951	1,974	739		
沖縄	51					
	94,489					
	1,853					
たこ類	144,477	12,082	11,293	11,916	12,377	13,352
合計	189,719,936	15,318,949	13,760,904	14,252,643	14,943,159	18,791,861
平均単価	1,313	1,268	1,219	1,196	1,207	1,407
福島	90,134	7,265	5,962	6,617	7,689	8,771
	133,966,103	10,570,387	9,071,104	8,995,960	10,106,439	13,707,400
	1,486	1,455	1,521	1,360	1,314	1,563
北海道	19,269	2,178	2,479	1,292	1,604	1,523
	21,324,551	2,388,258	2,114,305	1,430,805	1,726,380	1,697,220
	1,107	1,097	853	1,107	1,076	1,114
青森	5,246	196	379	410	682	333
	4,841,897	207,705	342,605	374,825	532,141	281,637
	923	1,060	904	914	780	846
岩手	1,930	111	200	118	171	76
	2,006,739	146,038	264,361	120,754	192,489	82,058
	1,040	1,316	1,322	1,023	1,126	1,080
宮城	7,543	54	657	998	361	37
	6,910,629	52,424	358,972	665,469	299,560	50,198
	916	971	546	667	830	1,357
秋田	163					
	143,957					
	883					
山形	5		5			
	5,152		5,152			
	1,030		1,030			
茨城	16,056	2,040	1,226	2,006	1,420	2,212
	14,576,836	1,580,262	1,046,315	1,981,730	1,439,500	2,398,248
	908	775	853	988	1,014	1,084
千葉	38	28				
	34,312	22,065				
	903	788				
東京	4,075	205	385	475	450	400
	5,893,560	342,630	558,090	683,100	646,650	575,100
	1,446	1,671	1,450	1,438	1,437	1,438
福岡	13					
	7,020					
	540					

上段：数量=kg
 单位 中断：金額=円
 下段：単価=円

9月	10月	11月	12月	1月	2月	3月
					216	282
					439,560	310,241
					2,035	1,100
	40	40				
	59,400	62,640				
	1,485	1,566				
		15				
		24,300				
		1,620				
						15
						12,150
						810
212	288	168		169	832	566
423,900	586,440	304,020		105,516	480,600	382,385
2,000	2,036	1,810		624	578	676
			9	16	13	
			6,880	22,140	38,902	
			764	1,384	2,992	
			51			
			94,489			
			1,853			
9,611	10,021	9,068	26,085	7,895	8,778	11,999
12,326,415	12,651,245	11,790,891	38,603,452	10,517,810	11,183,970	15,578,637
1,283	1,262	1,300	1,480	1,332	1,274	1,298
6,091	5,229	5,620	18,326	4,185	5,550	8,829
8,740,448	7,626,809	8,192,768	29,967,361	6,514,347	8,042,384	12,430,696
1,435	1,459	1,458	1,635	1,557	1,449	1,408
1,088	1,174	1,475	3,102	837	1,235	1,282
1,252,476	1,326,121	1,706,551	3,788,738	952,754	1,425,530	1,515,413
1,151	1,130	1,157	1,221	1,138	1,154	1,182
160	266	451	783	529	584	473
134,158	269,131	435,554	765,611	478,923	532,299	487,308
838	1,012	966	978	905	911	1,030
50	56	79	273	241	186	369
28,188	19,959	100,571	300,586	224,671	165,628	361,436
564	356	1,273	1,101	932	890	980
	1,255	297	2,201	780	656	247
	1,211,479	277,441	2,469,496	735,346	563,644	226,600
	965	934	1,122	943	859	917
		163				
		143,957				
		883				
1,972	1,391	888	1,108	478	537	778
1,828,245	1,260,306	799,589	902,880	392,719	409,125	537,917
927	906	900	815	822	762	691
			2			8
			0			12,247
			0			1,531
250	650	95	290	845	30	
342,900	937,440	134,460	408,780	1,219,050	45,360	
1,372	1,442	1,415	1,410	1,443	1,512	
						13
						7,020
						540

(1) 鮮魚

品目別・出荷地	計	4月	5月	6月	7月	8月
たこ類	5	5				
佐賀	9,180	9,180				
	1,836	1,836				
うに類	27,411	3,225	3,498	3,699	4,249	3,676
合計	238,400,593	21,282,847	23,516,741	22,533,228	24,948,324	29,129,058
平均単価	8,697	6,599	6,723	6,092	5,872	7,924
北海道	7,397	781	726	928	959	949
	101,411,989	9,301,662	9,401,184	9,951,282	11,856,942	13,309,164
	13,710	11,910	12,949	10,723	12,364	14,024
青森	9,897	1,712	2,046	1,945	2,495	1,440
	24,669,328	5,021,881	6,150,989	4,626,504	4,604,764	2,626,938
	2,493	2,933	3,006	2,379	1,846	1,824
岩手	120	19		42	41	11
	1,044,252	213,300		212,328	383,184	128,520
	8,702	11,226		5,055	9,346	11,684
宮城	2,127	130	198	283	492	513
	29,074,442	1,810,890	2,828,196	3,604,986	5,930,150	6,888,456
	13,669	13,930	14,284	12,738	12,053	13,428
千葉	1,768	132	37	90	22	135
	22,019,040	1,268,082	333,828	571,968	153,684	941,058
	12,454	9,607	9,022	6,355	6,986	6,971
東京	5,173	292	472	411	238	628
	49,211,064	2,538,000	4,560,192	3,566,160	1,988,064	5,234,922
	9,513	8,692	9,661	8,677	8,353	8,336
大阪	132					
	1,531,764					
	11,604					
山口	776	139	19		2	
	9,394,434	1,109,592	242,352		31,536	
	12,106	7,983	12,755		15,768	
福岡	1					
	24,840					
	24,840					
長崎	20	20				
	19,440	19,440				
	972	972				
なまこ	918	168	121	77	42	49
合計	1,941,193	287,172	235,494	229,419	154,332	183,049
平均単価	2,115	1,709	1,946	2,979	3,675	3,736
福島	23	5				
	22,680	3,240				
	986	648				
青森	23					
	17,388					
	756					
宮城	38	13			6	8
	44,443	23,814			1,485	1,933
	1,170	1,832			248	242
東京	5					5
	12,960					12,960
	2,592					2,592
神奈川	98					
	104,976					
	1,071					
新潟	142	6	78	36		
	131,706	4,536	64,422	36,936		
	928	756	826	1,026		
愛知	12					
	30,240					
	2,520					
島根	208	95	9			
	150,444	65,556	5,832			
	723	690	648			
広島	361	49	34	41	36	36
	1,404,216	190,026	165,240	192,483	152,847	168,156
	3,890	3,878	4,860	4,695	4,246	4,671

上段：数量=kg
 单位 中断：金額=円
 下段：単価=円

9月	10月	11月	12月	1月	2月	3月
1,433	1,187	1,134	1,885	1,095	877	1,453
17,258,724	15,659,082	14,154,210	26,807,209	12,931,380	11,693,646	18,486,144
12,044	13,192	12,482	14,221	11,809	13,334	12,723
528	208	485	522	431	369	511
7,302,636	3,772,548	7,138,854	10,374,037	6,138,612	5,618,268	7,246,800
13,831	18,137	14,719	19,874	14,243	15,226	14,182
82	22	2				153
96,066	90,342	28,350				1,423,494
1,172	4,106	14,175				9,304
			7			
			106,920			
			15,274			
232	34		5		90	150
3,627,504	563,760		104,220		1,264,950	2,451,330
15,636	16,581		20,844		14,055	16,342
193	293	190	346	57	85	188
2,332,692	4,353,048	2,401,164	5,195,448	730,296	1,164,672	2,573,100
12,086	14,857	12,638	15,016	12,812	13,702	13,687
324	538	350	793	490	273	364
3,035,718	5,633,604	3,284,334	8,151,192	4,730,724	2,833,920	3,654,234
9,370	10,471	9,384	10,279	9,655	10,381	10,039
30	43	23	23	8	5	0
347,328	536,976	274,536	246,348	79,056	44,280	3,240
11,578	12,488	11,936	10,711	9,882	8,856	0
44	49	84	188	109	55	87
516,780	708,804	1,026,972	2,604,204	1,252,692	767,556	1,133,946
11,745	14,465	12,226	13,852	11,493	13,956	13,034
			1			
			24,840			
			24,840			
13		1	102	132	108	105
55,080		0	166,104	196,140	231,093	203,310
4,237		0	1,628	1,486	2,140	1,936
				18		
				19,440		
				1,080		
						23
						17,388
						756
				2	5	4
				4,899	5,184	7,128
				2,450	1,037	1,782
			35	15	40	8
			57,240	12,960	25,920	8,856
			1,635	864	648	1,107
			12		10	
			15,660		10,152	
			1,305		1,015	
			12			
			30,240			
			2,520			
			31	53		20
			29,808	36,288		12,960
			962	685		648
13		1	4	44	53	50
55,080		0	11,016	122,553	189,837	156,978
4,237		0	2,754	2,785	3,582	3,140

(1) 鮮魚

品目別・出荷地	計	4月	5月	6月	7月	8月
なまこ	8					
福岡	22,140					
	2,768					
あゆ	5,231	244	524	1,070	1,396	1,386
合計	7,023,605	350,168	606,268	1,341,673	1,754,546	1,920,414
平均単価	1,343	1,435	1,157	1,254	1,257	1,386
栃木	40			10		30
	83,160			5,400		77,760
	2,079			540		2,592
東京	4,398	48	212	862	1,310	1,355
	6,003,599	115,268	252,352	1,093,597	1,653,080	1,838,766
	1,365	2,401	1,190	1,269	1,262	1,357
徳島	792	196	312	198	86	
	932,958	234,900	353,916	242,676	101,466	
	1,178	1,198	1,134	1,226	1,180	
鹿児島	1					1
	3,888					3,888
	3,888					3,888
どじょう(うなぎ)	1,357	200	77	143	377	126
合計	7,018,272	765,234	325,890	786,726	2,471,310	752,976
平均単価	5,172	3,826	4,232	5,502	6,555	5,976
福島	10			5	5	
	19,440			3,240	16,200	
	1,944			648	3,240	
東京	30	20		10		
	154,116	92,880		61,236		
	5,137	4,644		6,124		
静岡	1,261	177	77	113	363	123
	6,214,212	667,170	325,890	479,250	2,309,310	704,376
	4,928	3,769	4,232	4,241	6,362	5,727
福岡	53			15	9	3
	625,320			243,000	145,800	48,600
	11,798			16,200	16,200	16,200
鹿児島	3	3				
	5,184	5,184				
	1,728	1,728				
あわび	7,844	704	811	713	745	544
合計	50,738,313	3,840,002	4,975,445	4,661,043	5,061,638	3,751,931
平均単価	6,468	5,455	6,135	6,537	6,794	6,897
福島	178	45	23	16	29	24
	1,797,444	427,680	236,952	166,860	293,976	249,912
	10,098	9,504	10,302	10,429	10,137	10,413
青森	691	10	48	77	83	16
	4,001,575	22,810	370,980	457,100	545,422	66,226
	5,791	2,281	7,729	5,936	6,571	4,139
宮城	1,341	57	98	101	95	85
	11,403,660	484,067	908,766	872,499	926,413	772,254
	8,504	8,492	9,273	8,639	9,752	9,085
秋田	8					
	75,600					
	9,450					
茨城	104			43	15	15
	1,001,916			426,600	145,800	153,900
	9,634			9,921	9,720	10,260
千葉	2,420	109	232	267	297	151
	14,373,099	649,347	1,339,242	1,445,267	1,722,287	918,150
	5,939	5,957	5,773	5,413	5,799	6,080
東京	2,684	240	261	205	226	253
	16,473,266	1,512,637	1,636,578	1,254,755	1,427,740	1,591,489
	6,138	6,303	6,270	6,121	6,317	6,290
山梨	19					
	318,027					
	16,738					
静岡	6		6			
	67,500		67,500			
	11,250		11,250			

単位 上段：数量=kg
 中断：金額=円
 下段：単価=円

9月	10月	11月	12月	1月	2月	3月
			8 22,140 2,768			
426 665,928 1,563	5 10,800 2,160				3 35,640 11,880	177 338,168 1,911
426 665,928 1,563	5 10,800 2,160				3 35,640 11,880	177 338,168 1,911
116 521,856 4,499	72 344,520 4,785	25 102,600 4,104	73 329,400 4,512	48 219,780 4,579	45 182,520 4,056	55 215,460 3,917
111 482,976 4,351	59 266,760 4,521	25 102,600 4,104	68 293,760 4,320	45 184,140 4,092	45 182,520 4,056	55 215,460 3,917
5 38,880 7,776	13 77,760 5,982		5 35,640 7,128	3 35,640 11,880		
626 3,831,680 6,121	754 4,957,925 6,575	876 5,632,547 6,430	754 5,375,341 7,129	406 2,759,490 6,797	373 2,476,787 6,640	538 3,414,484 6,347
6 50,220 8,370	4 38,124 9,531	3 38,880 12,960			9 92,340 10,260	19 202,500 10,658
60 136,858 2,281		230 1,411,906 6,139	105 624,671 5,949	13 63,180 4,860	15 108,540 7,236	34 193,882 5,702
45 460,080 10,224	82 822,528 10,031	212 1,510,618 7,126	281 2,217,661 7,892	142 1,181,914 8,323	64 578,934 9,046	79 667,926 8,455
8 75,600 9,450						
5 54,000 10,800	10 108,000 10,800	5 37,800 7,560		11 75,816 6,892		
239 1,376,342 5,759	380 2,243,150 5,903	260 1,632,625 6,279	132 890,438 6,746	82 497,447 6,066	88 547,388 6,220	183 1,111,416 6,073
263 1,678,580 6,382	278 1,746,123 6,281	166 1,000,718 6,028	221 1,352,365 6,119	154 913,312 5,931	194 1,120,209 5,774	223 1,238,760 5,555
			15 290,206 19,347	4 27,821 6,955		

(1) 鮮魚

品目別・出荷地	計	4月	5月	6月	7月	8月
あわび	377	234	143			
兵庫	1,129,080	713,653	415,427			
	2,995	3,050	2,905			
山口	7			4		
	67,338			37,962		
	9,620			9,491		
愛媛	9	9				
	29,808	29,808				
	3,312	3,312				
はまぐり	54,838	5,213	5,530	5,136	4,641	5,137
合計	37,084,632	3,161,736	3,739,325	2,941,793	2,602,023	3,366,582
平均単価	676	607	676	573	561	655
青森	70	70				
	42,120	42,120				
	602	602				
宮城	228					
	388,530					
	1,704					
秋田	50					
	33,480					
	670					
茨城	10,987	724	779	488	934	1,285
	14,385,979	1,042,524	1,173,312	757,847	918,432	1,622,376
	1,309	1,440	1,506	1,553	983	1,263
千葉	39,262	4,003	4,367	4,321	3,539	3,842
	18,284,239	1,729,548	2,219,225	1,915,242	1,518,902	1,733,838
	466	432	508	443	429	451
三重	4,241	416	384	327	168	10
	3,950,284	347,544	346,788	268,704	164,689	10,368
	931	835	903	822	980	1,037
あさり	125,639	13,589	13,539	12,430	10,884	8,677
合計	80,842,924	8,643,519	8,700,938	7,788,980	6,887,601	5,361,522
平均単価	643	636	643	627	633	618
北海道	23,759	1,864	2,185	2,350	2,824	1,295
	19,976,274	1,583,712	1,777,194	1,859,220	2,204,064	947,106
	841	850	813	791	780	731
青森	2					
	12,960					
	6,480					
宮城	19,873	1,332	1,176	1,406	1,263	1,193
	12,760,216	897,642	789,075	947,106	849,625	799,956
	642	674	671	674	673	671
茨城	1,750	257	352	96	84	141
	2,509,297	274,491	348,623	157,592	137,893	236,389
	1,434	1,068	990	1,642	1,642	1,677
千葉	79,430	9,914	9,565	8,438	6,703	5,988
	44,760,110	5,664,654	5,525,604	4,681,422	3,685,759	3,313,271
	564	571	578	555	550	553
東京	117					60
	119,448					64,800
	1,021					1,080
静岡	620	220	240	140	10	
	621,540	214,920	246,240	143,640	10,260	
	1,002	977	1,026	1,026	1,026	
愛知	73	2	21			
	63,882	8,100	14,202			
	875	4,050	676			
三重	3					
	2,349					
	783					
兵庫	12					
	16,848					
	1,404					
ほたて	124,520	14,590	13,594	10,360	11,101	16,610
合計	113,855,318	12,618,147	11,459,611	9,182,215	9,395,266	12,315,683
平均単価	914	865	843	886	846	741

上段：数量=kg
 单位 中断：金額=円
 下段：単価=円

9月	10月	11月	12月	1月	2月	3月
						3 29,376 9,792
4,102 2,614,098 637	4,114 2,568,389 624	3,699 2,275,404 615	4,464 3,012,762 675	2,422 1,781,534 736	4,382 3,935,063 898	5,998 5,085,923 848
						138 234,630 1,700
						90 153,900 1,710
						10 5,400 540
						40 28,080 702
1,005 1,169,910 1,164	927 1,174,230 1,267	739 996,030 1,348	975 1,328,940 1,363	617 764,878 1,240	954 1,384,182 1,451	1,560 2,053,318 1,316
2,962 1,323,444 447	3,023 1,234,751 408	2,733 1,071,042 392	3,182 1,394,695 438	1,585 813,184 513	2,498 1,548,425 620	3,207 1,781,943 556
135 120,744 894	164 159,408 972	227 208,332 918	307 289,127 942	220 203,472 925	782 762,426 975	1,101 1,068,682 971
9,917 6,457,575 651	9,538 6,147,840 645	8,693 5,702,053 656	9,179 5,773,484 629	7,007 4,534,670 647	8,717 5,721,957 656	13,469 9,122,785 677
2,220 1,872,288 843	2,165 1,767,636 816	1,881 1,589,598 845	2,171 1,879,416 866	1,131 1,036,044 916	1,263 1,193,454 945	2,410 2,266,542 940
0 4,320 0		2 8,640 4,320				
1,588 1,073,655 676	1,554 1,033,479 665	1,628 1,089,126 669	2,240 1,108,080 495	1,496 982,692 657	2,397 1,532,763 639	2,600 1,657,017 637
119 196,991 1,655	110 182,216 1,657	84 137,893 1,642	154 256,088 1,663	96 157,592 1,642	108 177,291 1,642	149 246,238 1,653
5,970 3,288,721 551	5,652 3,114,181 551	5,068 2,852,496 563	4,614 2,529,900 548	4,284 2,358,342 551	4,936 2,809,620 569	8,298 4,936,140 595
20 21,600 1,080	37 33,048 893					
						10 6,480 648
	20 17,280 864	30 24,300 810				
						3 2,349 783
						12 16,848 1,404
9,390 8,475,068 903	9,032 8,940,444 990	6,567 7,677,748 1,169	9,762 11,562,570 1,184	5,659 6,432,686 1,137	7,449 6,872,623 923	10,406 8,923,257 858

(1) 鮮魚

品目別・出荷地	計	4月	5月	6月	7月	8月
ほたて	18,915	5,509	2,150	961	548	436
北海道	33,210,259	6,492,495	3,603,280	2,306,124	1,702,620	1,478,628
	1,756	1,179	1,676	2,400	3,107	3,391
青森	22,908	3,121	2,364	1,221	1,798	3,567
	13,655,175	1,100,628	1,379,376	1,185,948	1,450,386	2,138,627
	596	353	583	971	807	600
岩手	1,484					
	2,303,856					
	1,552					
宮城	78,586	4,444	8,267	8,021	8,743	12,595
	60,903,757	2,893,536	5,318,093	5,460,750	6,212,322	8,669,916
	775	651	643	681	711	688
茨城	45					
	31,752					
	706					
千葉	10					
	4,320					
	432					
東京	2,555	1,516	810	157	9	12
	3,701,053	2,131,488	1,150,308	229,393	21,384	28,512
	1,449	1,406	1,420	1,461	2,376	2,376
広島	5					
	10,930					
	2,186					
愛媛	12		3		3	
	34,216		8,554		8,554	
	2,851		2,851		2,851	
かき	123,789	9,133	9,473	7,614	11,436	12,230
合計	115,528,602	3,183,084	4,772,768	4,485,618	6,784,776	7,537,881
平均単価	933	349	504	589	593	616
福島	382	68	30	118	21	67
	460,674	101,088	17,280	59,076	39,528	73,062
	1,206	1,487	576	501	1,882	1,090
北海道	380					
	950,508					
	2,501					
岩手	4,028					
	2,644,164					
	656					
宮城	55,897	7,215	4,354	2,459	3,335	3,483
	41,525,346	1,539,972	1,100,034	762,264	1,064,772	1,181,628
	743	213	253	310	319	339
秋田	226			24	152	50
	204,768			16,524	147,420	40,824
	906			689	970	816
山形	1,636		50	288	301	997
	1,613,736		36,612	248,022	279,288	1,049,814
	986		732	861	928	1,053
茨城	631			6		40
	403,790			7,128		20,174
	640			1,188		504
千葉	25,272	798	3,515	3,719	6,576	4,541
	16,396,236	515,808	2,129,544	2,470,932	4,401,108	2,831,328
	649	646	606	664	669	624
東京	80	45				
	85,968	29,160				
	1,075	648				
新潟	8				8	
	5,400				5,400	
	675				675	
三重	10					
	5,184					
	518					
兵庫	15,856	987	1,368	780	414	1,020
	22,774,446	984,096	1,398,168	790,992	447,120	1,101,600
	1,436	997	1,022	1,014	1,080	1,080

上段：数量=kg
 单位 中断：金額=円
 下段：単価=円

9月	10月	11月	12月	1月	2月	3月
154 499,824 3,246	365 1,335,096 3,658	920 2,163,942 2,352	1,657 3,872,718 2,337	1,127 2,497,824 2,216	1,789 2,983,392 1,668	3,299 4,274,316 1,296
1,139 898,625 789	624 407,355 653	463 441,158 953	684 680,940 996	817 622,080 761	2,728 1,401,192 514	4,382 1,948,860 445
		230 214,704 933	398 542,268 1,362	276 423,792 1,535	264 524,232 1,986	316 598,860 1,895
8,039 7,033,419 875	8,028 7,157,039 892	4,954 4,857,944 981	7,000 6,405,818 915	3,433 2,872,142 837	2,665 1,955,383 734	2,397 2,067,395 862
45 31,752 706						
10 4,320 432						
3 7,128 2,376	12 32,400 2,700		18 49,896 2,772	6 16,848 2,808	3 8,424 2,808	9 25,272 2,808
			5 10,930 2,186			
	3 8,554 2,851					3 8,554 2,851
6,687 3,661,183 548	10,024 10,657,534 1,063	13,392 19,254,864 1,438	15,643 19,619,980 1,254	10,051 13,787,714 1,372	10,697 14,398,690 1,346	7,409 7,384,510 997
				68 149,040 2,192	10 21,600 2,160	
22 68,040 3,093	128 207,144 1,618	164 172,584 1,052	24 108,864 4,536	12 54,432 4,536	10 169,776 16,978	20 169,668 8,483
	216 139,104 644	1,196 775,332 648	1,744 1,130,112 648	872 599,616 688		
3,461 1,389,744 402	7,205 7,582,720 1,052	6,321 8,890,698 1,407	5,885 6,166,010 1,048	3,480 4,189,862 1,204	5,103 5,529,492 1,084	3,596 2,128,150 592
45 33,048 734	55 50,112 911	125 75,600 605	360 217,728 605			
2,561 1,712,556 669	1,292 876,312 678	960 641,628 668	1,070 664,740 621	240 152,280 635		
24 36,504 1,521	11 20,304 1,846					
	10 5,184 518					
	301 604,638 2,009	1,770 3,359,934 1,898	2,778 4,718,250 1,698	1,883 3,045,276 1,617	2,272 3,395,196 1,494	2,283 2,929,176 1,283

(1) 鮮魚

品目別・出荷地	計	4月	5月	6月	7月	8月
かき	15,787					
広島	26,203,446					
	1,660					
山口	80				29	22
	72,494				28,188	21,211
	906				972	964
大分	3,516	20	156	220	600	2,010
	2,182,442	12,960	91,130	130,680	371,952	1,218,240
	621	648	584	594	620	606
ほっき	81,168	9,187	6,099	6,318	5,680	5,064
合計	50,395,431	4,320,465	3,832,164	4,228,145	4,536,648	4,973,130
平均単価	621	470	628	669	799	982
福島	6,142			1,078	854	540
	3,441,258			492,156	532,062	346,950
	560			457	623	643
北海道	49,730	4,116	5,329	4,876	4,796	4,524
	38,227,021	2,517,372	3,532,194	3,581,420	3,990,006	4,626,180
	769	612	663	734	832	1,023
青森	24,530	5,071	770			
	8,292,366	1,803,093	299,970			
	338	356	390			
宮城	589			310	30	
	361,811			138,240	14,580	
	614			446	486	
茨城	175			54		
	71,355			16,329		
	408			302		
千葉	2					
	1,620					
	810					
さざえ	9,101	1,049	1,249	778	1,389	1,701
合計	11,319,801	1,051,466	1,527,378	938,304	1,647,670	2,110,104
平均単価	1,244	1,002	1,223	1,206	1,186	1,241
青森	30					
	20,520					
	684					
宮城	5					
	5,670					
	1,134					
秋田	125					25
	85,590					20,790
	685					832
山形	571			30	169	319
	516,553			20,520	153,965	301,698
	905			684	911	946
千葉	2,724	297	474	397	471	425
	3,805,863	416,577	666,618	541,944	653,897	568,620
	1,397	1,403	1,406	1,365	1,388	1,338
東京	455	20	35	35	160	205
	565,920	28,080	45,360	37,800	189,540	265,140
	1,244	1,404	1,296	1,080	1,185	1,293
神奈川	1,690	195	320	180	100	185
	1,851,120	206,280	345,060	194,400	109,620	204,660
	1,095	1,058	1,078	1,080	1,096	1,106
新潟	508	60	35	55	239	94
	469,044	50,220	32,400	46,980	229,608	87,696
	923	837	926	854	961	933
福井	20					20
	21,600					21,600
	1,080					1,080
島根	262	69	20	10	40	50
	242,568	59,616	17,280	8,640	39,960	51,840
	926	864	864	864	999	1,037
山口	130	80	10	10		20
	137,160	86,400	8,640	10,800		20,520
	1,055	1,080	864	1,080		1,026

上段：数量=kg
 单位 中断：金額=円
 下段：単価=円

9月	10月	11月	12月	1月	2月	3月
35 40,716 1,163	806 1,172,016 1,454	2,856 5,339,088 1,869	3,782 6,614,276 1,749	3,496 5,597,208 1,601	3,302 5,282,626 1,600	1,510 2,157,516 1,429
29 23,095 796						
510 357,480 701						
5,276 4,247,370 805	5,042 4,574,200 907	4,247 3,232,089 761	10,939 5,470,848 500	5,590 2,934,738 525	7,533 3,439,385 457	10,193 4,606,249 452
975 576,990 592	1,335 849,420 636	625 337,500 540	735 306,180 417			
4,301 3,670,380 853	3,604 3,637,602 1,009	3,491 2,777,771 796	4,838 3,383,856 699	2,664 1,902,798 714	3,076 1,993,032 648	4,115 2,614,410 635
			5,330 1,773,036 333	2,884 1,007,640 349	4,442 1,442,303 325	6,033 1,966,324 326
	83 76,378 920	81 84,418 1,042		40 22,680 567		45 25,515 567
	20 10,800 540	50 32,400 648	36 7,776 216		15 4,050 270	
				2 1,620 810		
702 844,084 1,202	488 658,865 1,350	352 455,090 1,293	614 1,112,692 1,812	203 273,758 1,349	213 254,178 1,193	363 446,212 1,229
						30 20,520 684
					5 5,670 1,134	
100 64,800 648						
53 40,370 762						
219 309,614 1,414	153 213,905 1,398	82 121,910 1,487	125 192,748 1,542	33 51,818 1,570	5 7,560 1,512	43 60,652 1,411
130 149,580 1,151	115 131,760 1,146	145 156,600 1,080	125 140,400 1,123	50 56,160 1,123	65 70,200 1,080	80 86,400 1,080
			5 4,860 972			20 17,280 864
			25 26,244 1,050		38 30,888 813	10 8,100 810
						10 10,800 1,080

(1) 鮮魚

品目別・出荷地	計	4月	5月	6月	7月	8月
さざえ	143			1		33
福岡	550,800			0		118,800
	3,852			0		3,600
長崎	2,438	328	355	60	210	325
	3,047,393	204,293	412,020	77,220	271,080	448,740
	1,250	623	1,161	1,287	1,291	1,381
しじみ	88,056	7,423	7,349	8,396	10,180	7,197
合計	55,696,953	3,984,267	3,888,214	4,101,248	5,758,362	4,571,875
平均単価	633	537	529	488	566	635
青森	20,404	1,816	2,107	3,295	3,903	2,747
	10,978,308	742,608	878,472	1,341,522	1,659,528	1,273,860
	538	409	417	407	425	464
茨城	42,137	2,157	1,835	1,586	4,671	4,430
	31,453,108	1,590,901	1,485,753	1,295,354	3,409,092	3,280,735
	746	738	810	817	730	741
千葉	16,995	3,305	2,740	2,255	799	20
	8,484,729	1,550,642	1,246,483	1,000,080	395,550	17,280
	499	469	455	443	495	864
東京	159					
	175,823					
	1,106					
静岡	4,572		492	972	756	
	1,476,792		160,056	313,632	241,056	
	323		325	323	319	
愛知	3,441		54	282	42	
	2,764,314		28,188	127,332	18,144	
	803		522	452	432	
三重	3					
	2,349					
	783					
兵庫	70	10	16	6	9	
	256,608	46,656	58,320	23,328	34,992	
	3,666	4,666	3,645	3,888	3,888	
島根	275	135	105			
	104,922	53,460	30,942			
	382	396	295			
その他貝類	108,254	11,585	9,350	10,033	11,130	11,104
合計	103,981,161	9,913,848	9,036,981	8,830,908	9,713,826	11,080,111
平均単価	961	856	967	880	873	998
福島	1,872	36	43	40	75	20
	1,745,809	35,446	58,212	84,024	147,744	41,580
	933	985	1,354	2,101	1,970	2,079
北海道	19,912	2,770	1,886	1,953	1,967	2,204
	34,922,999	3,216,726	3,034,595	2,667,632	2,724,640	3,992,361
	1,754	1,161	1,609	1,366	1,385	1,811
青森	1,419	22	88	94	340	244
	617,997	12,312	63,708	61,679	185,609	179,399
	436	560	724	656	546	735
岩手	2,467	50	157	319	830	986
	923,307	21,600	58,017	118,233	317,520	357,787
	374	432	370	371	383	363
宮城	18,741	2,330	1,620	2,250	2,493	1,349
	7,936,830	843,684	758,490	958,366	923,734	625,257
	424	362	468	426	371	463
秋田	247			151	96	
	148,716			77,004	71,712	
	602			510	747	
山形	224			135	52	37
	110,651			78,084	20,390	12,177
	494			578	392	329
茨城	3,877	144	84	211	313	172
	5,203,806	326,592	190,512	260,037	644,009	357,156
	1,342	2,268	2,268	1,232	2,058	2,076
埼玉	1,080	204	120	36		
	939,600	193,320	96,120	25,920		
	870	948	801	720		

上段：数量=kg
 单位 中断：金額=円
 下段：単価=円

9月	10月	11月	12月	1月	2月	3月
			109			
			432,000			
			3,963			
200	220	125	225	120	100	170
279,720	313,200	176,580	316,440	165,780	139,860	242,460
1,399	1,424	1,413	1,406	1,382	1,399	1,426
7,334	7,400	7,764	8,228	5,163	5,927	5,695
4,406,440	4,692,791	4,492,785	5,369,724	3,958,974	5,265,974	5,206,299
601	634	579	653	767	888	914
1,767	1,600	1,235	585	325	438	586
877,230	886,896	786,240	684,396	481,140	611,172	755,244
496	554	637	1,170	1,480	1,395	1,289
4,603	4,892	3,915	3,310	3,689	3,167	3,882
3,202,834	3,467,639	2,658,265	2,212,193	2,511,126	2,886,113	3,453,103
696	709	679	668	681	911	890
40		2,049	3,778	333	1,343	333
27,000		811,890	2,014,308	284,688	913,410	223,398
675		396	533	855	680	671
		16	48		1	94
		18,662	55,987		0	101,174
		1,166	1,166		0	1,076
924	900	528				
299,376	291,600	171,072				
324	324	324				
			507	816	975	765
			402,840	682,020	852,930	652,860
			795	836	875	853
					3	
					2,349	
					783	
	8	21				
	46,656	46,656				
	5,832	2,222				
						35
						20,520
						586
8,823	8,793	8,519	9,200	5,222	6,775	7,720
8,538,306	8,327,821	8,354,991	9,584,782	5,914,021	7,111,984	7,573,582
968	947	981	1,042	1,133	1,050	981
263	185	261	285	136	307	221
282,474	253,422	265,906	212,641	80,104	171,936	112,320
1,074	1,370	1,019	746	589	560	508
1,529	860	1,284	2,079	1,101	1,366	913
2,823,989	2,278,800	2,689,632	3,837,045	2,385,720	2,926,206	2,345,653
1,847	2,650	2,095	1,846	2,167	2,142	2,569
18	17	61	53			482
11,826	19,116	20,974	5,724			57,650
657	1,124	344	108			120
45	54	26				
19,224	21,287	9,639				
427	394	371				
1,562	1,563	1,648	1,250	679	1,168	829
732,362	710,924	552,868	502,962	418,167	522,133	387,883
469	455	335	402	616	447	468
549	1,281	692	225	62	72	72
757,036	1,077,517	694,428	391,608	131,663	186,624	186,624
1,379	841	1,004	1,740	2,124	2,592	2,592
12		24	228	168	108	180
8,640		14,040	198,720	149,040	95,040	158,760
720		585	872	887	880	882

(1) 鮮魚

品目別・出荷地	計	4月	5月	6月	7月	8月
その他貝類	35,117	3,641	2,965	2,664	2,852	3,738
千葉	15,645,541	1,449,684	1,550,308	1,434,089	1,469,416	1,590,646
	446	398	523	538	515	426
東京	1,978	203	126	125	140	289
	8,511,361	891,324	551,772	551,772	615,438	1,273,320
	4,303	4,391	4,379	4,414	4,396	4,406
神奈川	99	18	25		27	11
	380,106	81,324	87,426		102,492	42,336
	3,839	4,518	3,497		3,796	3,849
新潟	83		70		13	
	55,398		51,807		3,591	
	667		740		276	
福井	144					144
	109,296					109,296
	759					759
山梨	12					
	22,680					
	1,890					
静岡	1,609	40	143	240	185	289
	1,843,605	63,180	156,600	261,900	238,410	466,344
	1,146	1,580	1,095	1,091	1,289	1,614
愛知	2,187	406	247	189	142	177
	5,901,759	854,302	604,877	571,288	453,168	507,006
	2,699	2,104	2,449	3,023	3,191	2,864
三重	20					
	9,180					
	459					
島根	26			26		
	13,824			13,824		
	532			532		
山口	1,251	146	133	237	164	38
	1,109,052	140,508	114,912	192,780	128,682	28,350
	887	962	864	813	785	746
福岡	689	108	52	36	37	84
	848,426	113,140	45,295	20,412	27,216	72,511
	1,231	1,048	871	567	736	863
長崎	14,619	1,414	1,559	1,181	1,352	1,316
	15,050,394	1,463,616	1,493,100	1,260,922	1,474,815	1,392,185
	1,030	1,035	958	1,068	1,091	1,058
大分	561	53	22	146	52	6
	1,910,736	207,090	117,990	192,942	165,240	32,400
	3,406	3,907	5,363	1,322	3,178	5,400
鹿児島	20		10			
	20,088		3,240			
	1,004		324			
貝焼	10,504	1,051	2,726	2,157	2,863	1,355
合計	48,997,527	4,522,122	11,441,412	9,300,474	13,422,834	7,827,333
平均単価	4,665	4,303	4,197	4,312	4,688	5,777
福島	259		8	8	22	39
	2,134,329		53,568	57,024	250,722	531,663
	8,241		6,696	7,128	11,396	13,632
青森	9,705	1,051	2,718	2,140	2,565	1,149
	42,270,876	4,522,122	11,387,844	9,141,390	11,446,812	5,417,064
	4,356	4,303	4,190	4,272	4,463	4,715
岩手	515			9	276	167
	4,420,386			102,060	1,725,300	1,878,606
	8,583			11,340	6,251	11,249
東京	25					
	171,936					
	6,877					
こんぶ	11,283	1,010	983	968	857	796
合計	5,560,574	500,742	500,742	484,326	416,988	388,584
平均単価	493	496	509	500	487	488
青森	117	59	16	8	4	4
	168,480	43,200	34,560	17,280	8,640	8,640
	1,440	732	2,160	2,160	2,160	2,160

上段：数量=kg
 单位 中断：金額=円
 下段：単価=円

9月	10月	11月	12月	1月	2月	3月
3,197	2,955	2,584	3,198	1,812	2,279	3,232
1,214,473	1,243,071	1,078,351	1,373,796	811,731	989,748	1,440,228
380	421	417	430	448	434	446
149	157	211	263	97	89	129
657,882	688,694	915,516	1,098,684	439,830	333,137	493,992
4,415	4,387	4,339	4,178	4,534	3,743	3,829
14	4					
52,164	14,364					
3,726	3,591					
		6		6		
		11,340		11,340		
		1,890		1,890		
164	228	173	52	20	45	30
154,440	204,930	157,401	50,220	19,440	43,200	27,540
942	899	910	966	972	960	918
77	95	149	120	50	201	334
318,816	275,184	415,184	390,690	202,176	503,550	805,518
4,140	2,897	2,786	3,256	4,044	2,505	2,412
					20	
					9,180	
					459	
54	132	180	51	56	12	48
42,768	115,020	164,916	61,020	54,000	14,256	51,840
792	871	916	1,196	964	1,188	1,080
45	28	40	36	69	80	74
34,020	20,412	27,216	34,128	111,748	175,738	166,590
756	729	680	948	1,620	2,197	2,251
1,107	1,203	1,154	1,319	918	979	1,117
1,224,342	1,238,220	1,233,468	1,245,024	935,982	955,368	1,133,352
1,106	1,029	1,069	944	1,020	976	1,015
38	31	26	41	48	49	49
203,850	166,860	104,112	182,520	163,080	185,868	188,784
5,364	5,383	4,004	4,452	3,398	3,793	3,853
						10
						16,848
						1,685
110	102	8	68		48	16
1,009,044	575,748	56,160	393,120		336,960	112,320
9,173	5,645	7,020	5,781		7,020	7,020
15	47	8	48		48	16
102,060	305,532	56,160	328,320		336,960	112,320
6,804	6,501	7,020	6,840		7,020	7,020
32	30		20			
192,564	98,280		64,800			
6,018	3,276		3,240			
63						
714,420						
11,340						
	25					
	171,936					
	6,877					
958	1,079	917	896	811	964	1,044
461,678	536,814	425,088	469,314	418,662	464,022	493,614
482	498	464	524	516	481	473
4	4	4	4	2	4	4
8,640	8,640	8,640	8,640	4,320	8,640	8,640
2,160	2,160	2,160	2,160	2,160	2,160	2,160

(1) 鮮魚

品目別・出荷地	計	4月	5月	6月	7月	8月
こんぶ	11,129	951	967	960	853	791
岩手	5,264,568	457,542	466,182	467,046	408,348	379,944
	473	481	482	487	479	480
宮城	17					1
	32,054					0
	1,886					0
福井	20					
	95,472					
	4,774					
わかめ	46,589	4,750	3,661	3,518	2,919	2,862
合計	51,272,676	4,914,452	4,939,100	4,635,852	4,334,563	4,194,011
平均単価	1,101	1,035	1,349	1,318	1,485	1,465
福島	1,471	144	525	118	143	20
	998,946	98,496	394,200	71,334	83,592	6,048
	679	684	751	605	585	302
青森	487	123	53	33	34	26
	654,696	82,620	75,600	53,460	54,000	41,580
	1,344	672	1,426	1,620	1,588	1,599
岩手	6,171	540	567	567	534	516
	3,933,981	353,808	373,248	360,612	347,004	332,586
	637	655	658	636	650	645
宮城	36,707	3,679	2,345	2,646	2,064	2,166
	41,524,372	3,985,392	3,624,680	3,719,068	3,449,545	3,453,303
	1,131	1,083	1,546	1,406	1,671	1,594
群馬	21	21				
	10,962	10,962				
	522	522				
千葉	6					
	16,632					
	2,772					
新潟	2	2				
	2,203	2,203				
	1,102	1,102				
熊本	1,724	241	171	154	144	134
	4,130,884	380,971	471,372	431,378	400,422	360,494
	2,396	1,581	2,757	2,801	2,781	2,690
その他藻類	70,567	6,770	5,573	6,066	5,793	5,861
合計	67,102,225	5,873,487	5,884,462	6,146,224	6,236,442	6,373,235
平均単価	951	868	1,056	1,013	1,077	1,087
福島	24,528	2,174	1,804	2,068	1,724	1,634
	14,320,282	1,331,554	1,061,424	1,198,692	998,784	991,764
	584	612	588	580	579	607
青森	184	18	17	29	26	32
	115,041	13,608	11,145	16,524	12,312	14,688
	625	756	656	570	474	459
岩手	100		40		20	
	96,930		30,240		14,742	
	969		756		737	
宮城	5,215	248	247	270	192	155
	4,829,039	226,317	229,666	231,932	167,731	193,596
	926	913	930	859	874	1,249
秋田	194	20	45	47	52	21
	596,160	63,936	129,600	150,336	157,248	69,120
	3,073	3,197	2,880	3,199	3,024	3,291
山形	52				52	
	51,840				51,840	
	997				997	
茨城	20		10	10		
	32,400		16,200	16,200		
	1,620		1,620	1,620		
埼玉	5,167	412	512	570	518	560
	1,481,595	138,594	151,642	159,417	157,859	151,644
	287	336	296	280	305	271
千葉	2,475	285	159	158	256	272
	5,718,047	406,078	428,262	420,724	675,388	708,522
	2,310	1,425	2,693	2,663	2,638	2,605

上段：数量=kg
 单位 中断：金額=円
 下段：単価=円

9月	10月	11月	12月	1月	2月	3月
942	1,068	913	881	803	960	1,040
445,392	492,318	416,448	412,506	378,486	455,382	484,974
473	461	456	468	471	474	466
12	1		3			
7,646	0		24,408			
637	0		8,136			
	6		8	6		
	35,856		23,760	35,856		
	5,976		2,970	5,976		
2,665	2,465	2,252	2,073	5,828	6,377	7,219
4,053,894	3,702,509	3,430,141	3,006,184	3,902,313	4,474,035	5,685,622
1,521	1,502	1,523	1,450	670	702	788
	63	80	158	70	60	90
	44,334	47,520	114,750	38,880	41,040	58,752
	704	594	726	555	684	653
24	29	24	38	28	33	42
36,936	46,440	38,880	61,020	44,280	53,460	66,420
1,539	1,601	1,620	1,606	1,581	1,620	1,581
381	525	468	594	513	453	513
243,162	326,430	306,666	383,940	302,751	279,774	324,000
638	622	655	646	590	618	632
2,125	1,704	1,573	1,197	5,115	5,718	6,375
3,420,829	2,916,806	2,792,128	2,212,461	3,304,157	3,822,179	4,823,824
1,610	1,712	1,775	1,848	646	668	757
	6					
	16,632					
	2,772					
135	138	107	86	102	113	199
352,967	351,867	244,947	234,013	212,245	277,582	412,626
2,615	2,550	2,289	2,721	2,081	2,456	2,073
5,720	5,250	4,666	4,987	5,677	6,391	7,813
5,428,327	4,752,047	4,257,819	4,511,161	4,674,443	5,874,121	7,090,457
949	905	913	905	823	919	908
2,398	2,247	1,847	1,699	2,013	2,367	2,553
1,373,760	1,304,424	1,077,624	1,011,204	1,164,672	1,337,796	1,468,584
573	581	583	595	579	565	575
		10			10	42
		6,480			12,420	27,864
		648			1,242	663
				31		9
				44,388		7,560
				1,432		840
129	119	101	79	1,666	1,578	431
111,145	108,138	95,036	119,085	931,770	1,549,800	864,823
862	909	941	1,507	559	982	2,007
9						
25,920						
2,880						
412	434	316	359	282	324	468
116,647	110,430	85,544	104,984	78,543	94,873	131,418
283	254	271	292	279	293	281
238	138	170	202	151	182	264
578,598	357,220	363,484	416,923	328,578	385,818	648,452
2,431	2,589	2,138	2,064	2,176	2,120	2,456

(1) 鮮魚

品目別・出荷地	計	4月	5月	6月	7月	8月
その他藻類	101	16	3		15	12
新潟	83,592	15,228	4,374		9,720	10,854
	828	952	1,458		648	905
石川	1,143	91	110	112	100	82
	927,504	75,168	83,916	92,016	83,592	58,644
	811	826	763	822	836	715
静岡	195	44	8	33	15	15
	176,904	40,824	6,804	27,216	13,608	13,608
	907	928	851	825	907	907
愛知	4,749	693	422	355	561	534
	5,697,416	649,493	516,978	478,551	593,668	628,823
	1,200	937	1,225	1,348	1,058	1,178
三重	3,564	304	322	336	334	324
	2,380,752	203,472	211,248	225,504	221,616	215,136
	668	669	656	671	664	664
兵庫	49				7	21
	48,384				6,912	20,736
	987				987	987
広島	2,121	230	172	190	186	210
	1,311,768	136,296	128,304	115,344	114,048	128,952
	618	593	746	607	613	614
山口	300	20	35	20	30	30
	291,600	19,440	34,020	19,440	29,160	29,160
	972	972	972	972	972	972
熊本	20,152	2,203	1,608	1,803	1,629	1,921
	27,630,707	2,486,605	2,536,542	2,723,202	2,520,489	2,913,649
	1,371	1,129	1,577	1,510	1,547	1,517
沖縄	258	12	59	65	76	38
	1,312,264	66,874	304,097	271,126	407,725	224,339
	5,086	5,573	5,154	4,171	5,365	5,904
その他鮮魚 合計	259,189	20,605	24,973	23,578	15,506	12,384
平均単価	252,175,815	18,543,543	21,278,438	20,133,819	13,585,406	14,243,453
	973	900	852	854	876	1,150
福島	16,376	1,452	1,883	1,428	552	424
	18,138,737	1,300,006	1,962,332	1,588,559	855,688	461,020
	1,108	895	1,042	1,112	1,550	1,087
北海道	23,460	448	872	1,380	570	1,414
	25,200,831	333,411	450,059	515,175	365,472	1,189,902
	1,074	744	516	373	641	842
青森	22,600	1,972	2,458	2,402	1,431	1,215
	17,705,543	1,138,832	1,548,917	1,798,663	1,605,801	1,601,706
	783	578	630	749	1,122	1,318
岩手	13,394	744	883	1,130	1,201	1,010
	7,613,377	351,352	607,271	700,985	647,918	646,732
	568	472	688	620	539	640
宮城	23,430	2,404	3,943	3,403	2,689	1,526
	20,567,967	1,595,202	2,527,527	1,952,870	1,333,523	1,149,340
	878	664	641	574	496	753
秋田	357		38	25		
	171,061		4,536	21,773		
	479		119	871		
山形	1,760	56	172	472	540	182
	1,388,289	40,900	72,943	301,542	384,316	233,290
	789	730	424	639	712	1,282
茨城	59,012	6,313	4,571	3,114	1,605	712
	51,570,058	5,623,639	5,082,141	3,088,830	941,227	390,543
	874	891	1,112	992	586	549
千葉	17,267	1,000	314	3,134	615	280
	17,206,063	716,462	269,930	2,857,378	593,759	350,395
	996	716	860	912	965	1,251
東京	6,907	360	744	1,122	808	1,018
	13,436,927	584,732	847,836	1,459,029	1,060,651	2,059,754
	1,945	1,624	1,140	1,300	1,313	2,023
神奈川	1,841	280	361	333	630	48
	1,551,290	185,733	295,035	197,138	388,356	48,546
	843	663	817	592	616	1,011

上段：数量=kg
 单位 中断：金額=円
 下段：単価=円

9月	10月	11月	12月	1月	2月	3月
5 3,240 648	15 9,720 648	8 7,614 952	11 7,614 692	5 3,240 648	3 4,374 1,458	8 7,614 952
88 75,168 854	76 66,744 878	134 100,764 752	150 124,848 832	38 32,832 864	52 49,896 960	110 83,916 763
17 20,412 1,201	27 20,412 756	9 6,804 756	14 10,206 729	5 3,402 680		8 13,608 1,701
409 457,944 1,120	336 454,640 1,353	396 478,617 1,209	468 544,973 1,164	185 240,345 1,299	180 275,467 1,530	210 377,917 1,800
284 189,216 666	266 180,144 677	334 221,616 664	354 234,576 663	156 108,864 698	254 169,776 668	296 199,584 674
14 13,824 987					7 6,912 987	
161 102,600 637	160 98,496 616	108 64,800 600	148 86,832 587	72 41,472 576	92 53,136 578	392 241,488 616
30 29,160 972	25 24,300 972	20 19,440 972	25 24,300 972	15 14,580 972	20 19,440 972	30 29,160 972
1,518 2,292,590 1,510	1,407 2,017,379 1,434	1,213 1,729,996 1,426	1,478 1,825,616 1,235	1,058 1,681,757 1,590	1,322 1,914,413 1,448	2,992 2,988,469 999
8 38,103 4,763						
16,935 21,278,205 1,256	22,993 24,582,476 1,069	26,011 23,158,489 890	30,516 29,786,177 976	20,474 19,940,386 974	22,708 22,969,167 1,012	22,506 22,676,256 1,008
1,197 1,674,236 1,399	1,070 1,630,460 1,524	1,081 1,166,765 1,079	1,510 1,241,909 822	1,358 1,446,022 1,065	1,587 1,764,157 1,112	2,834 3,047,583 1,075
912 2,604,107 2,855	4,648 5,099,537 1,097	5,115 4,843,847 947	5,627 6,225,799 1,106	1,120 1,645,239 1,469	630 996,960 1,582	724 931,323 1,286
503 532,122 1,058	867 739,563 853	1,765 1,172,291 664	4,170 2,947,195 707	3,052 2,762,261 905	2,011 1,295,930 644	754 562,262 746
677 488,633 722	610 501,948 823	642 458,074 714	2,087 914,426 438	1,787 962,569 539	1,616 840,395 520	1,007 493,074 490
1,519 1,764,298 1,161	2,497 4,300,452 1,722	1,499 2,052,818 1,369	994 1,032,725 1,039	928 887,357 956	916 931,265 1,017	1,112 1,040,590 936
	237 58,644 247				27 35,856 1,328	30 50,252 1,675
125 99,846 799	89 130,194 1,463	8 2,722 340	8 4,309 539			108 118,227 1,095
5,425 5,230,191 964	3,361 1,965,892 585	5,870 4,549,833 775	5,431 4,592,676 846	5,882 4,732,262 805	8,732 8,083,660 926	7,996 7,289,164 912
750 676,539 902	1,282 1,151,285 898	1,134 1,078,129 951	2,707 2,867,630 1,059	2,389 2,454,467 1,027	1,460 1,905,503 1,305	2,202 2,284,586 1,038
1,091 3,249,101 2,978	519 1,286,934 2,480	270 586,126 2,171	402 783,032 1,948	175 457,213 2,613	163 477,952 2,932	235 584,567 2,488
	20 25,272 1,264	17 26,892 1,582			12 38,880 3,240	140 345,438 2,467

(1) 鮮魚

品目別・出荷地	計	4月	5月	6月	7月	8月
その他鮮魚	1,504	196	292	218	275	80
新潟	1,303,157	159,019	213,830	172,822	228,944	86,778
	866	811	732	793	833	1,085
富山	4,419		144		419	117
	1,735,410		73,872		203,213	88,868
	393		513		485	760
石川	108	63	45			
	199,260	122,472	76,788			
	1,845	1,944	1,706			
山梨	32	8		8	8	
	194,400	48,600		48,600	48,600	
	6,075	6,075		6,075	6,075	
静岡	2,175	112	256	110	78	116
	2,362,253	138,942	217,377	128,962	62,996	178,454
	1,086	1,241	849	1,172	808	1,538
愛知	23,551	2,202	4,866	2,229	1,059	167
	16,732,689	2,149,470	3,281,310	1,561,248	851,008	151,038
	710	976	674	700	804	904
三重	3,252					
	2,807,200					
	863					
大阪	110			10	32	
	109,337			16,686	42,887	
	994			1,669	1,340	
兵庫	494	39	24	81	54	54
	2,161,512	185,328	114,048	259,416	255,636	239,436
	4,376	4,752	4,752	3,203	4,734	4,434
和歌山	113					
	68,634					
	607					
広島	474	126			30	65
	659,264	235,548			42,660	75,600
	1,391	1,869			1,422	1,163
山口	8,547	781	654	535	484	292
	12,242,730	1,050,452	749,847	582,971	572,907	376,186
	1,432	1,345	1,147	1,090	1,184	1,288
愛媛	766	68	55	51	27	45
	509,048	42,876	51,840	50,555	29,700	32,422
	665	631	943	991	1,100	720
福岡	3,799	513	223	214	143	175
	7,958,868	638,418	316,171	284,180	280,335	329,288
	2,095	1,244	1,418	1,328	1,960	1,882
長崎	10,051	968	1,644	1,519	643	701
	11,850,260	1,227,164	1,901,787	1,761,470	814,876	849,852
	1,179	1,268	1,157	1,160	1,267	1,212
熊本	109		12			12
	559,552		10,368			18,144
	5,134		864			1,512
大分	1,064	79	164	180	57	195
	1,542,138	147,004	191,079	205,157	96,477	289,187
	1,449	1,861	1,165	1,140	1,693	1,483
宮崎	8,523	12			1,487	2,251
	9,686,611	7,776			1,773,544	2,990,293
	1,137	648			1,193	1,328
鹿児島	3,694	409	355	480	69	285
	4,943,349	520,205	411,594	579,810	104,912	406,679
	1,338	1,272	1,159	1,208	1,520	1,427
その他 合計	18,946	634	954	1,173	1,592	2,175
平均単価	42,712,384	1,198,346	1,650,511	2,431,803	3,584,805	7,000,569
	2,254	1,890	1,730	2,073	2,252	3,219
福島	258				15	
	652,644				16,740	
	2,530				1,116	
北海道	2,083	31	28	17	23	94
	4,193,055	81,000	157,410	75,114	119,502	297,376
	2,013	2,613	5,622	4,418	5,196	3,164

上段：数量=kg
 单位 中断：金額=円
 下段：単価=円

9月	10月	11月	12月	1月	2月	3月
60	8	3	13		36	323
58,860	6,912	3,208	4,320		51,732	316,732
981	864	1,069	332		1,437	981
521	1,017	1,067	582	351	201	
196,090	320,036	264,600	146,880	269,105	172,746	
376	315	248	252	767	859	
						8
						48,600
						6,075
401	743	119	105	40	19	76
339,995	648,347	110,360	223,889	107,552	34,928	170,451
848	873	927	2,132	2,689	1,838	2,243
292	2,165	2,676	2,919	1,281	1,955	1,740
275,573	1,885,086	1,656,536	1,785,618	855,306	1,252,044	1,028,452
944	871	619	612	668	640	591
1,071	1,035			540	576	30
927,612	888,116			461,246	502,686	27,540
866	858			854	873	918
		24	8	12	24	
		16,588	8,294	8,294	16,588	
		691	1,037	691	691	
42	41	27	60	24	21	27
191,484	171,072	127,332	275,616	114,048	99,792	128,304
4,559	4,172	4,716	4,594	4,752	4,752	4,752
				56	57	
				37,843	30,791	
				676	540	
32	7	9		12	7	186
48,449	15,541	5,508		35,834	20,844	179,280
1,514	2,220	612		2,986	2,978	964
299	506	882	1,467	650	1,345	652
388,065	961,092	1,142,910	2,250,426	988,723	2,098,762	1,080,389
1,298	1,899	1,296	1,534	1,521	1,560	1,657
175	210	131	4			
126,193	119,799	49,831	5,832			
721	570	380	1,458			
151	235	219	651	377	363	535
287,440	385,946	520,537	1,899,186	1,139,534	966,088	911,745
1,904	1,642	2,377	2,917	3,023	2,661	1,704
674	838	644	804	347	604	665
730,172	942,284	748,127	978,880	410,562	718,200	766,886
1,083	1,124	1,162	1,218	1,183	1,189	1,153
4	17	11	34	10	7	2
25,142	112,610	68,494	209,676	61,539	42,768	10,811
6,286	6,624	6,227	6,167	6,154	6,110	5,406
114	100	39	50	7		79
172,854	172,540	55,048	75,286	6,415		131,091
1,516	1,725	1,411	1,506	916		1,659
750	526	2,329	560	11	107	490
916,326	593,892	1,916,437	889,520	17,172	157,572	424,079
1,222	1,129	823	1,588	1,561	1,473	865
150	345	430	323	65	232	551
274,877	469,022	535,476	423,053	79,823	433,068	704,830
1,833	1,359	1,245	1,310	1,228	1,867	1,279
1,334	1,923	1,983	2,942	1,205	1,281	1,750
3,234,636	4,000,094	3,635,139	7,982,500	2,559,528	1,917,578	3,516,875
2,425	2,080	1,833	2,713	2,124	1,497	2,010
	162	81				
	429,948	205,956				
	2,654	2,543				
61	245	490	465	155	194	280
161,568	434,538	948,737	692,928	265,896	338,040	620,946
2,649	1,774	1,936	1,490	1,715	1,742	2,218

(1) 鮮魚

品目別・出荷地	計	4月	5月	6月	7月	8月
その他	3,237	173	34	200	383	1,050
青森	12,693,319	337,047	28,265	838,124	1,808,525	4,953,636
	3,921	1,948	831	4,191	4,722	4,718
岩手	35	16				
	56,463	5,184				
	1,613	324				
宮城	950	108	78	70	302	99
	2,661,106	342,952	237,384	216,367	319,527	340,583
	2,801	3,175	3,043	3,091	1,058	3,440
千葉	1,854	81	84	79	105	121
	2,870,793	201,960	208,710	192,780	243,302	288,360
	1,548	2,493	2,485	2,440	2,317	2,383
東京	1,747	15	27	29	26	18
	7,787,565	61,496	96,768	50,976	109,875	35,329
	4,458	4,100	3,584	1,758	4,226	1,963
神奈川	8,430	210	695	750	730	750
	10,821,827	168,707	900,720	972,000	946,080	972,000
	1,284	803	1,296	1,296	1,296	1,296
静岡	229					27
	610,663					72,159
	2,667					2,673
愛知	31			4		8
	120,528			22,680		19,872
	3,888			5,670		2,484
兵庫	92		8	24	8	8
	244,421		21,254	63,762	21,254	21,254
	2,657		2,657	2,657	2,657	2,657

上段：数量=kg
 单位 中断：金額=円
 下段：単価=円

9月	10月	11月	12月	1月	2月	3月
363	345	355	152	4	53	125
1,517,421	1,022,247	899,311	589,885	12,960	165,046	520,852
4,180	2,963	2,533	3,881	3,240	3,114	4,167
9	5	5				
34,852	15,347	1,080				
3,872	3,069	216				
60	98	18	33	53	6	25
244,155	360,784	71,970	145,714	255,333	23,846	102,491
4,069	3,681	3,998	4,416	4,818	3,974	4,100
101	126	132	358	198	206	263
239,490	203,654	192,130	315,466	253,498	265,851	265,592
2,371	1,616	1,456	881	1,280	1,291	1,010
3	104	28	1,070	197	5	225
15,936	371,520	139,603	5,082,005	937,872	15,120	871,065
5,312	3,572	4,986	4,750	4,761	3,024	3,871
700	785	845	840	555	780	790
907,200	1,017,360	1,095,120	1,088,640	719,280	1,010,880	1,023,840
1,296	1,296	1,296	1,296	1,296	1,296	1,296
26	32	23	19	35	33	34
69,432	84,454	61,425	50,755	93,435	88,168	90,835
2,670	2,639	2,671	2,671	2,670	2,672	2,672
3	13	2	1			
23,328	38,988	9,180	6,480			
7,776	2,999	4,590	6,480			
8	8	4	4	8	4	8
21,254	21,254	10,627	10,627	21,254	10,627	21,254
2,657	2,657	2,657	2,657	2,657	2,657	2,657

(2) 冷凍

品目別・出荷地	計	4月	5月	6月	7月	8月
冷あじ	41,195	1,646	483	11,866	4,497	1,720
合計	15,011,446	660,798	240,370	3,839,442	1,551,106	613,592
平均単価	364	401	498	324	345	357
福島	326 103,275 317	321 98,226 306	5 5,049 1,010			
宮城	18,570 6,275,038 338	560 178,848 319	340 108,000 318	10,440 3,216,672 308	2,740 845,532 309	420 135,864 323
千葉	2 0 0					
東京	21,767 8,211,933 377	725 357,264 493	108 107,341 994	1,326 552,570 417	1,677 649,414 387	1,280 463,688 362
三重	450 313,200 696	40 26,460 662	30 19,980 666	100 70,200 702	80 56,160 702	20 14,040 702
兵庫	80 108,000 1,350					
冷さば	339,546	22,407	53,432	34,081	34,759	10,052
合計	141,451,033	9,335,179	18,798,968	12,702,101	13,716,648	5,789,925
平均単価	417	417	352	373	395	576
福島	40,372 27,688,350 686	4,366 2,434,110 558	4,012 2,235,415 557	2,566 1,798,541 701	2,041 1,701,146 833	2,719 1,985,537 730
青森	5,309 2,646,038 498	325 103,653 319	620 266,922 431	530 273,834 517	695 364,932 525	490 259,373 529
岩手	11 20,574 1,870			11 20,574 1,870		
宮城	30,240 9,518,383 315	1,380 408,348 296	280 110,268 394	62 75,700 1,221	510 239,922 470	300 121,932 406
茨城	400 327,780 819	50 25,380 508				
千葉	25,189 13,067,501 519	1,239 711,054 574	993 623,714 628	446 319,308 716	2,312 1,362,738 589	1,890 1,099,334 582
東京	234,457 86,086,899 367	14,887 5,565,802 374	47,527 15,562,649 327	30,466 10,214,144 335	29,201 10,047,910 344	4,603 2,296,101 499
三重	3,205 1,798,238 561	140 75,816 542				50 27,648 553
兵庫	83 133,650 1,610					
福岡	280 163,620 584	20 11,016 551				
冷さんま	212,934	13,490	8,723	11,226	16,764	13,416
合計	77,931,824	3,450,924	2,576,343	3,546,989	6,571,479	7,565,304
平均単価	366	256	295	316	392	564
福島	139,519 39,620,196 284	11,885 2,618,352 220	7,198 1,695,181 236	7,708 1,906,178 247	9,933 2,268,810 228	6,410 1,614,060 252
北海道	364 894,415 2,457		9 3,931 437	45 18,748 417	33 36,331 1,101	15 47,823 3,188
青森	10 8,640 864					

上段：数量=kg
 单位 中断：金額=円
 下段：単価=円

9月	10月	11月	12月	1月	2月	3月
2,014 732,628 364	2,422 891,240 368	2,687 894,479 333	3,483 1,234,442 354	6,763 2,667,794 394	2,570 1,094,937 426	1,044 590,618 566
600 183,600 306	200 64,800 324	960 300,348 313		1,480 793,174 536	530 286,200 540	300 162,000 540
					2 0 0	
1,374 520,948 379	2,162 784,320 363	1,707 580,091 340	3,473 1,227,422 353	5,263 1,860,580 354	2,028 801,717 395	644 306,578 476
40 28,080 702	60 42,120 702	20 14,040 702	10 7,020 702	20 14,040 702	10 7,020 702	20 14,040 702
						80 108,000 1,350
19,769 9,218,169 466	24,530 9,921,345 404	29,610 12,420,214 419	29,653 11,187,713 377	21,182 11,307,704 534	21,315 10,879,199 510	38,756 16,173,868 417
4,543 2,239,278 493	4,343 2,481,742 571	4,438 2,572,914 580	1,336 1,733,562 1,298	5,259 3,779,765 719	2,164 2,449,365 1,132	2,585 2,276,975 881
715 348,570 488	664 329,994 497	360 226,800 630	30 16,524 551	290 187,164 645	500 215,460 431	90 52,812 587
84 96,730 1,152	811 663,033 818	5,049 1,683,965 334	15,075 3,872,410 257	1,162 385,522 332	561 212,613 379	4,966 1,647,940 332
350 302,400 864						
2,192 1,245,674 568	1,408 813,232 578	1,569 776,719 495	1,820 871,601 479	3,690 1,729,921 469	5,360 2,398,051 447	2,270 1,116,155 492
11,665 4,856,133 416	16,724 5,303,296 317	18,034 7,072,228 392	10,542 4,213,880 400	9,981 4,776,052 479	12,720 5,598,310 440	28,107 10,580,394 376
220 129,384 588	580 330,048 569	160 87,588 547	850 479,736 564	800 449,280 562	10 5,400 540	395 213,338 540
						83 133,650 1,610
						260 152,604 587
16,579 10,769,124 650	42,116 11,500,355 273	11,103 4,770,969 430	36,281 11,681,555 322	14,217 5,399,355 380	17,068 5,919,826 347	11,951 4,179,601 350
8,945 2,455,326 274	10,178 2,770,369 272	8,510 2,834,013 333	28,958 8,679,217 300	13,119 4,522,360 345	15,885 4,902,498 309	10,790 3,353,832 311
135 430,404 3,188	90 314,928 3,499	10 34,992 3,499				27 7,258 269
					10 8,640 864	

(2) 冷凍

品目別・出荷地	計	4月	5月	6月	7月	8月
冷さんま	6,142				640	1,480
岩手	11,596,769				1,145,234	2,833,844
	1,888				1,789	1,915
宮城	60 31,914 532					
茨城	20,062 10,690,928 533	1,600 826,956 517	1,133 701,298 619	1,534 845,532 551	1,215 724,572 596	1,202 742,176 617
千葉	22,500 1,968,300 87					
東京	24,277 13,120,662 540	5 5,616 1,123	383 175,933 459	1,939 776,531 400	4,943 2,396,532 485	4,309 2,327,401 540
冷かれい 合計 平均単価	238,873 176,152,877 737	20,344 14,931,096 734	15,245 12,228,125 802	19,206 15,319,249 798	21,154 16,030,180 758	18,746 15,741,511 840
福島	42,520 27,966,921 658	3,912 2,837,095 725	4,098 2,444,574 597	3,102 2,024,686 653	3,058 1,947,239 637	4,665 2,680,282 575
北海道	3 3,510 1,170				3 3,510 1,170	
青森	60 112,050 1,868					
宮城	92,655 54,657,838 590	6,849 4,311,997 630	5,019 3,577,090 713	5,882 3,606,055 613	9,331 5,595,016 600	3,885 3,331,789 858
茨城	805 386,431 480	36 17,496 486	32 10,368 324	28 13,414 479	17 13,851 815	301 110,620 368
栃木	315 856,440 2,719	10 11,340 1,134	20 22,680 1,134	20 22,680 1,134	30 34,020 1,134	105 346,086 3,296
東京	66,335 68,350,117 1,030	6,097 5,862,694 962	4,535 4,807,533 1,060	5,799 6,295,418 1,086	5,477 5,981,775 1,092	6,598 6,846,400 1,038
三重	35,980 23,602,274 656	3,240 1,673,178 516	1,541 1,365,880 886	4,375 3,356,996 767	3,238 2,454,769 758	3,192 2,426,334 760
福岡	200 217,296 1,086	200 217,296 1,086				
冷たい 合計 平均単価	32,302 40,792,374 1,263	2,977 4,117,346 1,383	3,167 3,940,031 1,244	2,203 3,160,870 1,435	2,430 3,244,445 1,335	1,091 1,515,457 1,389
福島	2,091 5,245,115 2,508	351 754,380 2,149	67 324,648 4,845	75 276,998 3,693	228 361,281 1,585	71 202,727 2,855
青森	1,420 1,022,889 720	15 29,700 1,980	150 129,514 863		74 63,936 864	
宮城	4,933 6,116,322 1,240	24 65,610 2,734	475 765,871 1,612	284 470,092 1,655	357 654,750 1,834	156 223,668 1,434
埼玉	819 894,828 1,093	98 104,760 1,069	30 32,400 1,080	78 83,160 1,066	10 10,800 1,080	40 39,420 986
東京	22,718 27,071,662 1,192	2,431 3,080,924 1,267	2,341 2,557,134 1,092	1,718 2,275,324 1,324	1,761 2,153,678 1,223	776 974,474 1,256
神奈川	80 60,480 756		40 30,240 756	40 30,240 756		

上段：数量=kg
 单位 中断：金額=円
 下段：単価=円

9月	10月	11月	12月	1月	2月	3月
2,403	1,265	260	58	25	8	3
4,554,292	2,369,884	511,615	113,080	49,120	14,775	4,925
1,895	1,873	1,968	1,950	1,965	1,847	1,642
			50		10	
			17,334		14,580	
			347		1,458	
1,397	1,655	963	6,281	956	1,020	1,106
877,230	859,896	625,536	2,377,218	641,682	678,402	790,430
628	520	650	378	671	665	715
	22,500					
	1,968,300					
	87					
3,699	6,428	1,360	934	117	135	25
2,451,872	3,216,978	764,813	494,706	186,193	300,931	23,156
663	500	562	530	1,591	2,229	926
15,448	21,564	24,771	20,872	17,156	20,238	24,129
12,245,248	14,907,996	16,219,420	14,847,876	12,106,865	14,438,977	17,136,334
793	691	655	711	706	713	710
3,262	3,340	3,369	3,299	3,601	3,000	3,814
2,086,833	2,198,379	2,277,269	2,342,718	2,444,149	2,053,788	2,629,909
640	658	676	710	679	685	690
5	5		50			
32,400	47,250		32,400			
6,480	9,450		648			
5,335	9,097	10,644	11,423	7,690	6,445	11,055
3,176,658	4,609,029	4,903,033	5,964,262	4,072,993	4,153,651	7,356,265
595	507	461	522	530	644	665
84	23	102	86			96
64,557	13,554	44,496	51,581			46,494
769	589	436	600			484
23	18	21	26	18	16	8
34,884	41,850	80,946	99,252	68,742	62,640	31,320
1,517	2,325	3,855	3,817	3,819	3,915	3,915
6,126	6,775	5,353	4,149	4,043	6,371	5,012
6,348,780	6,240,067	5,662,385	5,232,762	4,539,801	5,646,358	4,886,144
1,036	921	1,058	1,261	1,123	886	975
613	2,306	5,282	1,839	1,804	4,406	4,144
501,136	1,757,867	3,251,291	1,124,901	981,180	2,522,540	2,186,202
818	762	616	612	544	573	528
1,926	3,984	2,744	3,217	1,977	4,423	2,163
2,626,914	4,607,736	3,358,385	3,895,955	2,352,687	5,062,331	2,910,217
1,364	1,157	1,224	1,211	1,190	1,145	1,345
109	375	183	159	128	48	297
417,517	1,066,446	528,649	316,034	275,994	96,336	624,105
3,830	2,844	2,889	1,988	2,156	2,007	2,101
	445	579	157			
	356,821	362,134	80,784			
	802	625	515			
25	993	407	615	219	951	427
82,620	754,600	498,614	785,376	271,728	1,015,740	527,653
3,305	760	1,225	1,277	1,241	1,068	1,236
120	110	40	150	60	53	30
126,360	118,800	43,200	165,780	77,220	60,528	32,400
1,053	1,080	1,080	1,105	1,287	1,142	1,080
1,640	2,030	1,535	2,136	1,570	3,371	1,409
1,950,305	2,262,523	1,925,788	2,547,981	1,727,745	3,889,727	1,726,059
1,189	1,115	1,255	1,193	1,100	1,154	1,225

(2) 冷凍

品目別・出荷地	計	4月	5月	6月	7月	8月
冷たい 石川	231 374,274 1,620	48 75,168 1,566	64 100,224 1,566	8 25,056 3,132		48 75,168 1,566
静岡	10 6,804 680	10 6,804 680				
冷赤魚 合計	416,848 254,800,061 611	31,313 20,047,496 640	53,031 29,677,414 560	18,438 14,040,606 762	18,243 16,654,834 913	67,956 37,471,363 551
平均単価	55,485 53,182,036 958	8,215 6,010,057 732	3,192 3,653,920 1,145	4,333 4,304,523 993	4,818 6,275,445 1,303	5,406 5,695,839 1,054
福島	235,777 105,667,421 448	11,371 5,506,574 484	41,865 19,330,013 462	7,657 3,926,127 513	8,050 4,201,917 522	53,065 23,405,294 441
宮城	98,839 75,768,694 767	10,937 8,005,013 732	7,184 6,167,521 859	5,288 5,050,436 955	4,218 5,025,685 1,191	5,511 5,086,157 923
東京	10,900 7,081,258 650	790 525,852 666	790 525,960 666	1,160 759,520 655	620 484,898 782	520 353,809 680
三重	15,847 13,100,652 827				537 666,889 1,242	3,454 2,930,264 848
大阪	124,289 121,528,596 978	10,353 9,537,390 921	8,640 8,365,780 968	10,013 9,454,047 944	6,391 8,056,484 1,261	9,084 9,800,066 1,079
冷 sake 合計	25,826 27,495,573 1,065	2,069 1,952,531 944	1,434 1,606,830 1,121	1,744 1,884,314 1,080	1,621 2,015,104 1,243	1,752 2,241,127 1,279
平均単価	2,621 1,559,709 595		150 89,100 594	2,348 1,395,144 594		113 66,825 591
北海道	5,485 4,317,192 787			515 640,980 1,245	225 138,510 616	2,012 1,541,592 766
青森	20 43,443 2,172			5 9,099 1,820		
岩手	4,667 5,360,073 1,149	283 291,438 1,030	175 150,930 862	75 102,600 1,368	150 170,100 1,134	
宮城	7,521 6,099,711 811	1,148 809,028 705	809 580,365 717	799 632,988 792	694 598,244 862	652 559,473 858
茨城	1,310 1,162,512 887					10 25,920 2,592
千葉	67,843 67,869,696 1,000	5,848 5,728,393 980	5,721 5,691,775 995	3,427 3,715,132 1,084	2,731 4,159,880 1,523	3,800 4,668,745 1,229
東京	15 36,495 2,433					
静岡	8,981 7,584,192 844	1,005 756,000 752	351 246,780 703	1,100 1,073,790 976	970 974,646 1,005	745 696,384 935
三重	52,244 72,414,460 1,386	4,054 6,128,720 1,512	3,457 5,377,790 1,556	1,913 3,245,465 1,697	2,742 4,405,606 1,607	4,208 6,646,699 1,580
冷ます 合計	1,913 1,539,446 805	500 432,000 864				3 4,320 1,440
平均単価	20,691 26,935,811 1,302	1,799 2,819,664 1,567	1,536 2,411,667 1,570	468 783,432 1,674	659 1,047,735 1,590	1,609 2,510,892 1,561
福島						
宮城						

上段：数量=kg
 单位 中断：金額=円
 下段：単価=円

9月	10月	11月	12月	1月	2月	3月
32 50,112 1,566	31 48,546 1,566					
44,591 27,004,937 606	25,463 16,647,579 654	22,899 15,043,198 657	37,330 24,345,345 652	39,030 20,528,086 526	20,054 12,999,392 648	38,500 20,339,811 528
3,966 5,060,389 1,276	2,192 2,671,189 1,219	2,988 2,952,679 988	7,849 6,644,533 847	4,581 3,704,629 809	3,479 2,826,148 812	4,466 3,382,685 757
29,306 12,682,345 433	12,428 5,633,422 453	8,790 4,140,293 471	11,513 5,647,587 491	23,180 9,052,759 391	6,925 3,485,717 503	21,627 8,655,373 400
9,397 7,703,246 820	7,875 6,018,465 764	7,509 5,437,284 724	14,656 9,793,855 668	9,167 6,169,274 673	7,284 4,932,211 677	9,813 6,379,547 650
405 240,570 594	105 67,812 646	1,050 659,079 628	2,457 1,543,374 628	924 595,350 644	1,260 814,280 646	819 510,754 624
1,517 1,318,387 869	2,863 2,256,691 788	2,562 1,853,863 724	855 715,996 837	1,178 1,006,074 854	1,106 941,036 851	1,775 1,411,452 795
9,495 9,935,287 1,046	10,827 10,062,788 929	12,449 11,776,195 946	12,957 14,116,745 1,090	4,693 5,730,096 1,221	16,297 12,134,794 745	13,090 12,558,924 959
1,659 1,969,600 1,187	1,815 1,848,793 1,019	1,802 2,699,587 1,498	1,552 2,571,565 1,657	1,214 1,746,570 1,439	6,879 3,734,964 543	2,285 3,224,588 1,411
		10 8,640 864				
158 94,770 600					1,250 945,000 756	1,325 956,340 722
	3 6,869 2,290		12 27,475 2,290			
		805 980,824 1,218	2,639 3,110,141 1,179	465 474,390 1,020		75 79,650 1,062
596 516,132 866	432 377,136 873	671 566,158 844	606 512,730 846	451 374,706 831	252 217,242 862	411 355,509 865
10 8,640 864	170 146,880 864	170 146,880 864	390 328,320 842	370 330,156 892	40 37,584 940	150 138,132 921
6,227 6,621,528 1,063	7,772 7,108,280 915	8,406 6,897,016 820	7,148 7,057,294 987	1,818 2,532,924 1,393	6,251 6,002,284 960	8,694 7,686,445 884
15 36,495 2,433						
830 688,122 829	635 574,830 905	585 477,090 816	610 509,220 835	375 271,350 724	1,625 1,197,720 737	150 118,260 788
3,352 5,412,928 1,615	3,087 4,936,295 1,599	3,553 4,964,503 1,397	5,842 9,615,526 1,646	8,048 7,033,856 874	3,144 4,934,025 1,569	8,844 9,713,047 1,098
	3 4,320 1,440	63 43,200 686	42 29,592 705		39 45,264 1,161	1,263 980,750 777
1,030 1,602,720 1,556	388 726,506 1,872	1,831 2,266,272 1,238	2,334 4,106,727 1,760	7,050 5,479,920 777	1,189 1,873,476 1,576	798 1,306,800 1,638

(2) 冷凍

品目別・出荷地	計	4月	5月	6月	7月	8月
冷ます 千葉	5 12,096 2,419		5 12,096 2,419			
東京	29,410 43,577,744 1,482	1,755 2,877,056 1,639	1,916 2,954,027 1,542	1,395 2,391,293 1,714	2,083 3,357,871 1,612	2,561 4,095,307 1,599
静岡	65 155,201 2,388					
三重	110 123,422 1,122					35 36,180 1,034
京都	50 70,740 1,415			50 70,740 1,415		
冷たら 合計 平均単価	44,542 68,828,346 1,545	2,984 4,478,209 1,501	3,142 5,073,203 1,615	3,524 5,877,559 1,668	3,456 6,152,606 1,780	3,050 5,640,330 1,849
福島	4,841 9,236,424 1,908	364 689,008 1,893	444 853,114 1,921	435 890,127 2,046	449 894,092 1,991	473 1,009,184 2,134
北海道	18 20,790 1,155				18 20,790 1,155	
青森	8 8,208 1,026					
宮城	18,922 32,319,890 1,708	1,208 1,979,322 1,639	1,292 2,501,556 1,936	1,253 2,443,341 1,950	902 2,053,636 2,277	1,442 2,980,862 2,067
東京	19,581 25,595,671 1,307	1,382 1,772,619 1,283	1,386 1,693,693 1,222	1,486 1,910,738 1,286	2,077 3,171,668 1,527	1,135 1,650,284 1,454
三重	1,172 1,647,363 1,406	30 37,260 1,242	20 24,840 1,242	350 633,353 1,810	10 12,420 1,242	
冷さわら 合計 平均単価	10,803 9,252,924 857	823 546,765 664	691 551,362 798	935 677,484 725	988 759,996 769	659 539,676 819
福島	893 1,018,261 1,140	31 39,176 1,264	105 90,310 860	35 49,464 1,413	118 132,840 1,126	69 80,568 1,168
東京	6,710 4,956,626 739	790 505,170 639	468 349,186 746	580 336,960 581	750 500,580 667	500 372,600 745
三重	3,200 3,278,037 1,024	2 2,419 1,210	118 111,866 948	320 291,060 910	120 126,576 1,055	90 86,508 961
冷めぬけ 合計 平均単価	7,479 6,541,135 875	620 549,720 887	395 277,992 704	601 488,484 813	917 723,184 789	749 658,152 879
福島	100 66,361 664				32 25,515 797	
宮城	7,329 6,441,294 879	620 549,720 887	395 277,992 704	601 488,484 813	835 664,189 795	749 658,152 879
東京	50 33,480 670				50 33,480 670	
冷きす 合計 平均単価	8,549 17,108,960 2,001	570 1,369,764 2,403	440 1,054,080 2,396	671 1,525,176 2,273	588 1,527,444 2,598	580 1,363,284 2,350
茨城	2,890 6,956,420 2,407	65 182,520 2,808	225 495,720 2,203	288 785,700 2,728	148 433,296 2,928	120 270,756 2,256

上段：数量=kg
 单位 中断：金額=円
 下段：単価=円

9月	10月	11月	12月	1月	2月	3月
2,282 3,753,508 1,645	2,663 4,126,799 1,550	1,627 2,578,500 1,585	3,431 5,448,665 1,588	998 1,553,936 1,557	1,916 3,015,285 1,574	6,783 7,425,497 1,095
	33 78,670 2,384	32 76,531 2,392				
40 56,700 1,418			35 30,542 873			
4,500 6,780,218 1,507	4,169 6,699,735 1,607	4,845 6,440,364 1,329	5,744 9,763,545 1,700	2,940 3,586,723 1,220	2,538 3,585,309 1,413	3,650 4,750,545 1,302
521 1,048,179 2,012	634 1,228,780 1,938	514 709,149 1,380	363 687,015 1,893	224 394,173 1,760	211 427,027 2,024	209 406,576 1,945
					8 8,208 1,026	
1,834 3,468,551 1,891	1,703 3,051,516 1,792	3,044 4,094,634 1,345	2,460 4,727,648 1,922	1,334 1,582,917 1,187	925 1,551,068 1,677	1,525 1,884,839 1,236
2,145 2,263,488 1,055	1,822 2,410,151 1,323	1,257 1,620,381 1,289	2,921 4,348,882 1,489	1,182 1,436,833 1,216	1,394 1,599,006 1,147	1,394 1,717,928 1,232
	10 9,288 929	30 16,200 540		200 172,800 864		522 741,202 1,420
785 851,200 1,084	849 601,992 709	849 763,895 900	1,004 853,848 850	802 781,628 975	1,156 980,748 848	1,262 1,344,330 1,065
85 100,721 1,185	9 19,008 2,112	72 84,132 1,169	104 119,880 1,153	22 36,212 1,646	56 45,684 816	187 220,266 1,178
340 407,471 1,198	540 290,952 539	527 428,339 813	440 259,416 590	300 217,080 724	960 773,496 806	515 515,376 1,001
360 343,008 953	300 292,032 973	250 251,424 1,006	460 474,552 1,032	480 528,336 1,101	140 161,568 1,154	560 608,688 1,087
784 695,326 887	640 500,256 782	671 583,114 869	670 671,112 1,002	438 397,937 909	641 674,266 1,052	353 321,592 911
20 16,200 810		15 8,100 540	20 10,800 540			13 5,746 442
764 679,126 889	640 500,256 782	656 575,014 877	650 660,312 1,016	438 397,937 909	641 674,266 1,052	340 315,846 929
1,170 1,856,822 1,587	913 1,595,916 1,748	451 1,036,152 2,297	960 2,099,466 2,187	690 1,104,840 1,601	676 1,205,496 1,783	840 1,370,520 1,632
165 415,886 2,521	458 941,436 2,056	448 1,030,212 2,300	427 1,040,958 2,438	100 278,640 2,786	226 573,696 2,538	220 507,600 2,307

(2) 冷凍

品目別・出荷地	計	4月	5月	6月	7月	8月
冷きす	5,223	295	215	383	440	460
東京	8,945,532	610,956	558,360	739,476	1,094,148	1,092,528
	1,713	2,071	2,597	1,931	2,487	2,375
山口	436	210				
	1,207,008	576,288				
	2,768	2,744				
冷にしん	21,956	1,623	1,572	1,450	1,733	1,459
合計	5,773,286	410,272	408,221	380,812	446,561	369,719
平均単価	263	253	260	263	258	253
福島	25					
	10,627					
	425					
宮城	2,424					
	581,225					
	240					
茨城	1,600	55	75	120	85	45
	864,000	29,700	40,500	64,800	45,900	24,300
	540	540	540	540	540	540
東京	17,907	1,568	1,497	1,330	1,648	1,414
	4,317,434	380,572	367,721	316,012	400,661	345,419
	241	243	246	238	243	244
冷ほっけ	461,653	22,699	53,383	33,000	37,842	35,965
合計	230,607,629	14,445,131	28,334,865	19,226,921	19,709,403	19,185,118
平均単価	500	636	531	583	521	533
福島	22,912	1,602	2,393	3,715	2,736	2,706
	17,748,905	1,465,695	2,144,493	2,969,239	2,193,093	2,193,320
	775	915	896	799	802	811
北海道	16				13	
	20,790				17,010	
	1,299				1,308	
宮城	437,044	20,780	50,919	29,242	34,858	33,220
	211,278,138	12,781,224	26,131,416	16,203,792	17,264,433	16,954,603
	483	615	513	554	495	510
東京	1,681	317	71	43	235	39
	1,559,796	198,212	58,956	53,890	234,867	37,195
	928	625	830	1,253	999	954
冷いか	133,004	9,797	12,020	11,219	12,042	14,417
合計	130,409,152	9,201,944	9,914,303	9,282,474	10,289,151	13,148,640
平均単価	980	939	825	827	854	912
福島	9,918	1,622	1,903	1,080	237	363
	10,314,271	1,554,613	1,598,730	612,360	376,380	472,176
	1,040	958	840	567	1,588	1,301
北海道	9,214	782	774	647	769	1,118
	17,077,123	1,421,690	1,388,966	1,204,848	1,372,118	1,962,446
	1,853	1,818	1,795	1,862	1,784	1,755
青森	61,992	5,442	5,327	4,929	6,363	7,665
	30,965,910	2,499,415	2,501,739	2,293,510	3,026,895	3,712,143
	500	459	470	465	476	484
宮城	1,966	168	148	130	128	146
	4,299,606	399,168	319,464	306,882	304,128	330,696
	2,187	2,376	2,159	2,361	2,376	2,265
茨城	4,848		1,965	672	1,090	667
	2,373,064		848,880	488,549	527,279	300,672
	489		432	727	484	451
千葉	20					10
	16,200					8,100
	810					810
東京	29,584	622	803	2,599	2,166	2,877
	36,135,237	1,222,794	1,207,116	2,182,540	2,291,976	3,378,964
	1,221	1,966	1,503	840	1,058	1,174
新潟	13,557	981	1,030	1,012	1,169	1,361
	25,522,261	1,802,944	1,932,228	1,921,085	2,161,415	2,575,203
	1,883	1,838	1,876	1,898	1,849	1,892
三重	5					
	16,740					
	3,348					

上段：数量=kg
 单位 中断：金額=円
 下段：単価=円

9月	10月	11月	12月	1月	2月	3月
1,005 1,440,936 1,434	455 654,480 1,438		310 433,728 1,399	590 826,200 1,400	450 631,800 1,404	620 862,920 1,392
		3 5,940 1,980	223 624,780 2,802			
1,376 346,456 252	2,342 572,638 245	1,626 413,936 255	1,337 335,742 251	2,671 759,933 285	3,123 852,780 273	1,644 476,216 290
25 10,627 425						
24 8,813 367				353 83,981 238	2,037 485,126 238	10 3,305 331
40 21,600 540	25 13,500 540	65 35,100 540	35 18,900 540	400 216,000 540	365 197,100 540	290 156,600 540
1,287 305,416 237	2,317 559,138 241	1,561 378,836 243	1,302 316,842 243	1,918 459,952 240	721 170,554 237	1,344 316,311 235
71,644 32,357,207 452	53,153 24,809,431 467	28,368 13,657,012 481	28,270 14,655,102 518	38,558 16,596,376 430	28,153 13,221,360 470	30,618 14,409,703 471
1,487 1,006,195 677	1,169 829,278 709	1,151 996,032 865	767 632,560 825	393 276,307 703	1,423 1,113,867 783	3,370 1,928,826 572
			3 3,780 1,260			
69,813 31,010,553 444	51,955 23,958,899 461	26,851 12,329,831 459	27,388 13,885,480 507	38,120 16,260,561 427	26,692 12,057,510 452	27,206 12,439,836 457
344 340,459 990	29 21,254 733	366 331,149 905	112 133,282 1,190	45 59,508 1,322	38 49,983 1,315	42 41,041 977
10,160 9,288,665 914	12,629 11,565,526 916	12,224 11,362,885 930	14,578 18,068,626 1,239	5,614 6,374,894 1,136	6,411 9,986,515 1,558	11,893 11,925,529 1,003
240 338,785 1,412	217 386,316 1,780	363 419,040 1,154	861 1,188,216 1,380	898 1,016,388 1,132	845 946,036 1,120	1,289 1,405,231 1,090
691 1,269,015 1,836	676 1,262,822 1,868	712 1,361,966 1,913	879 1,606,262 1,827	553 1,012,392 1,831	695 1,370,174 1,971	918 1,844,424 2,009
6,696 3,132,184 468	5,349 2,688,682 503	5,009 2,516,767 502	4,056 2,286,576 564	2,394 1,312,978 548	2,443 1,461,078 598	6,319 3,533,943 559
120 285,120 2,376	128 304,128 2,376	160 333,763 2,086	352 697,246 1,981	188 401,068 2,133	160 324,172 2,026	138 293,771 2,129
158 64,260 407	126 51,408 408	10 2,160 216	16 8,986 562	144 80,870 562		
	10 8,100 810					
864 1,544,562 1,788	4,806 4,367,444 909	4,811 4,518,872 939	6,671 9,060,984 1,358	474 723,006 1,525	1,050 3,548,345 3,379	1,841 2,088,634 1,135
1,211 2,304,819 1,903	1,142 2,192,498 1,920	1,089 2,074,237 1,905	1,393 2,529,156 1,816	913 1,715,872 1,879	1,098 2,070,274 1,885	1,158 2,242,530 1,937
	5 16,740 3,348					

(2) 冷凍

品目別・出荷地	計	4月	5月	6月	7月	8月
冷いか	50					
大阪	25,380					
	508					
沖縄	1,850	180	70	150	120	210
	3,663,360	301,320	117,180	272,700	228,960	408,240
	1,980	1,674	1,674	1,818	1,908	1,944
冷たこ	15,474	272	2,929	2,349	1,086	1,237
合計	21,679,437	478,526	4,046,069	3,359,794	1,487,808	1,690,243
平均単価	1,401	1,759	1,381	1,430	1,370	1,366
福島	13,740	210	2,880	2,200	1,000	1,040
	18,631,534	291,600	3,896,640	2,975,314	1,350,000	1,404,000
	1,356	1,389	1,353	1,352	1,350	1,350
青森	654	24	30	100	75	85
	1,600,656	114,566	85,925	286,416	109,350	144,763
	2,447	4,774	2,864	2,864	1,458	1,703
宮城	126	13	19	19	6	32
	423,360	42,336	63,504	63,504	21,168	105,840
	3,360	3,257	3,342	3,342	3,528	3,308
茨城	85					70
	32,335					22,680
	380					324
千葉	150	20		30		10
	168,480	21,600		34,560		12,960
	1,123	1,080		1,152		1,296
東京	719	5			5	
	823,072	8,424			7,290	
	1,145	1,685			1,458	
冷えび	192,629	14,705	15,437	14,778	17,278	17,450
合計	471,273,525	36,212,326	35,366,513	34,006,062	40,120,451	41,236,964
平均単価	2,447	2,463	2,291	2,301	2,322	2,363
福島	10,151	1,082	1,166	996	971	1,520
	26,890,723	2,861,215	3,339,955	2,460,769	2,730,802	3,886,058
	2,649	2,644	2,864	2,471	2,812	2,557
北海道	4,963	176	432	128	363	272
	11,291,496	333,072	965,043	314,928	720,792	810,648
	2,275	1,892	2,234	2,460	1,986	2,980
青森	400					
	2,262,966					
	5,657					
宮城	70,756	6,192	3,917	5,040	4,953	7,464
	147,360,612	13,434,428	9,215,107	10,164,544	10,866,451	14,806,127
	2,083	2,170	2,353	2,017	2,194	1,984
茨城	4,159	1,150	903	721	374	383
	12,864,709	3,534,491	3,122,330	2,171,977	1,084,441	1,558,417
	3,093	3,073	3,458	3,012	2,900	4,069
千葉	5,003	179	1,779	381	248	254
	12,544,085	685,962	2,628,914	981,504	611,226	674,892
	2,507	3,832	1,478	2,576	2,465	2,657
東京	51,640	2,563	4,368	4,598	5,021	3,753
	118,838,821	7,329,925	8,803,451	10,088,597	11,014,221	6,717,804
	2,301	2,860	2,015	2,194	2,194	1,790
岐阜	22,835	1,776	1,511	1,805	3,589	1,555
	55,815,604	3,756,095	3,421,435	4,128,730	8,108,127	3,680,063
	2,444	2,115	2,264	2,287	2,259	2,367
静岡	381					
	410,400					
	1,077					
愛知	16					10
	99,511					65,318
	6,219					6,532
三重	21,204	1,493	1,274	1,100	1,644	2,235
	79,801,486	4,094,618	3,654,624	3,633,431	4,743,745	8,999,275
	3,764	2,743	2,869	3,303	2,885	4,027
兵庫	1,059	94	65	5	111	
	2,658,690	182,520	150,336	23,220	202,284	
	2,511	1,942	2,313	4,644	1,822	

上段：数量=kg
 单位 中断：金額=円
 下段：単価=円

9月	10月	11月	12月	1月	2月	3月
	30				10	10
	15,228				5,076	5,076
	508				508	508
180	140	70	350	50	110	220
349,920	272,160	136,080	691,200	112,320	261,360	511,920
1,944	1,944	1,944	1,975	2,246	2,376	2,327
909	1,026	1,205	1,268	620	1,352	1,221
1,275,275	1,444,133	1,591,315	1,796,195	866,743	1,913,025	1,730,311
1,403	1,408	1,321	1,417	1,398	1,415	1,417
810	920	1,050	950	570	1,180	930
1,099,980	1,246,320	1,425,060	1,294,380	777,060	1,596,240	1,274,940
1,358	1,355	1,357	1,363	1,363	1,353	1,371
40	70	30	70	20	60	50
100,505	144,245	71,863	170,683	57,283	171,849	143,208
2,513	2,061	2,395	2,438	2,864	2,864	2,864
6	6		13		6	6
21,168	21,168		42,336		21,168	21,168
3,528	3,528		3,257		3,528	3,528
						15
						9,655
						644
20	30			30		10
21,600	32,400			32,400		12,960
1,080	1,080			1,080		1,296
33		125	235		106	210
32,022		94,392	288,796		123,768	268,380
970		755	1,229		1,168	1,278
14,187	13,962	13,316	31,822	11,124	12,332	16,238
32,421,697	32,612,931	31,461,585	93,104,220	25,143,648	30,064,244	39,522,884
2,285	2,336	2,363	2,926	2,260	2,438	2,434
1,085	857	911	813	128	386	236
2,739,193	2,086,983	2,446,985	2,160,400	367,161	1,020,282	790,920
2,525	2,435	2,686	2,657	2,868	2,643	3,351
279	411	342	1,215	311	874	160
566,957	1,150,373	946,339	2,654,057	809,298	1,666,872	353,117
2,032	2,799	2,767	2,184	2,602	1,907	2,207
		25	205	15	15	140
		257,580	881,754	154,548	154,548	814,536
		10,303	4,301	10,303	10,303	5,818
6,917	6,434	5,472	9,907	4,389	3,669	6,402
12,915,138	12,338,129	10,943,868	22,830,610	8,937,257	7,779,159	13,129,794
1,867	1,918	2,000	2,304	2,036	2,120	2,051
235	285	108				
536,608	639,365	217,080				
2,283	2,243	2,010				
143	254	99	374	737	314	241
612,090	677,916	328,644	1,685,582	1,996,099	828,900	832,356
4,280	2,669	3,320	4,507	2,708	2,640	3,454
2,323	2,885	2,898	11,321	3,336	4,126	4,448
5,700,175	6,582,883	6,802,931	28,574,291	7,130,117	9,950,371	10,144,055
2,454	2,282	2,347	2,524	2,137	2,412	2,281
1,557	1,376	1,528	2,730	1,243	1,425	2,740
3,765,293	3,461,479	3,995,021	8,455,732	2,994,245	3,482,760	6,566,624
2,418	2,516	2,615	3,097	2,409	2,444	2,397
	1	160	220			
	0	172,800	237,600			
	0	1,080	1,080			
			5	1		
			32,659	1,534		
			6,532	1,534		
1,629	1,439	1,673	4,645	851	1,413	1,808
5,478,221	5,582,923	5,096,321	24,522,248	2,413,945	4,880,896	6,701,239
3,363	3,880	3,046	5,279	2,837	3,454	3,706
15	20	100	383	105	110	51
69,660	92,880	254,016	1,030,925	277,236	300,456	75,157
4,644	4,644	2,540	2,692	2,640	2,731	1,474

(2) 冷凍

品目別・出荷地	計	4月	5月	6月	7月	8月
冷えび	62		22	4	4	4
福岡	434,422		65,318	38,362	38,362	38,362
	7,007		2,969	9,591	9,591	9,591
冷きんき	53,404	3,795	1,609	5,581	4,847	2,584
合計	53,475,738	3,425,660	1,493,899	4,155,958	3,968,610	3,709,848
平均単価	1,001	903	928	745	819	1,436
福島	1,046		53		21	6
	3,886,411		59,400		43,934	23,004
	3,715		1,121		2,092	3,834
北海道	2				2	
	12,960				12,960	
	6,480				6,480	
宮城	52,344	3,795	1,556	5,581	4,812	2,578
	49,567,003	3,425,660	1,434,499	4,155,958	3,902,352	3,686,844
	947	903	922	745	811	1,430
東京	12				12	
	9,364				9,364	
	780				780	
冷メルルーサ	446	20	24	61	42	56
合計	619,074	30,240	27,896	88,041	65,707	82,641
平均単価	1,388	1,512	1,162	1,443	1,564	1,476
宮城	225	20	10	35	25	25
	340,200	30,240	15,120	52,920	37,800	37,800
	1,512	1,512	1,512	1,512	1,512	1,512
東京	221		14	26	17	31
	278,874		12,776	35,121	27,907	44,841
	1,262		913	1,351	1,642	1,446
冷くじら	820	20	34	13	107	22
合計	2,647,521	115,128	180,986	76,399	428,047	92,891
平均単価	3,229	5,756	5,323	5,877	4,000	4,222
宮城	135					10
	256,013					20,315
	1,896					2,032
東京	685	20	34	13	107	12
	2,391,508	115,128	180,986	76,399	428,047	72,576
	3,491	5,756	5,323	5,877	4,000	6,048
冷かに	97,877	4,461	4,375	4,533	7,189	6,951
合計	267,508,470	10,714,215	11,699,884	10,934,272	17,304,568	20,045,393
平均単価	2,733	2,402	2,674	2,412	2,407	2,884
福島	3,082		320	40		501
	10,088,120		1,250,528	76,624		1,933,183
	3,273		3,908	1,916		3,859
北海道	3,447	165	481	533	723	281
	7,800,205	478,872	1,267,261	1,450,872	1,657,692	565,974
	2,263	2,902	2,635	2,722	2,293	2,014
青森	55	1		8	18	28
	435,456	0		32,832	124,416	278,208
	7,917	0		4,104	6,912	9,936
宮城	33,851	1,984	1,489	2,205	1,972	2,318
	82,761,360	4,468,435	3,811,989	4,572,968	4,310,795	5,742,360
	2,445	2,252	2,560	2,074	2,186	2,477
茨城	10,538	318	84	412	956	626
	30,800,556	1,014,876	435,294	850,908	2,140,879	1,525,446
	2,923	3,191	5,182	2,065	2,239	2,437
栃木	420					
	312,006					
	743					
千葉	3,572	181	99	71	192	364
	20,308,870	1,104,624	587,952	441,720	1,011,312	1,904,364
	5,686	6,103	5,939	6,221	5,267	5,232
東京	32,544	1,703	1,566	1,000	3,065	2,242
	84,327,956	2,969,168	2,910,028	2,255,552	7,020,546	5,055,528
	2,591	1,743	1,858	2,256	2,291	2,255
神奈川	1,486				3	400
	7,568,619				3,456	2,061,591
	5,093				1,152	5,154

上段：数量=kg
 单位 中断：金額=円
 下段：単価=円

9月	10月	11月	12月	1月	2月	3月
4			4	8		12
38,362			38,362	62,208		115,086
9,591			9,591	7,776		9,591
3,709	4,185	4,017	11,189	1,920	5,770	4,198
3,046,386	3,875,288	3,462,821	10,177,205	1,700,916	5,597,952	8,861,195
821	926	862	910	886	970	2,111
	62		289	58	141	416
	85,428		1,390,338	227,880	492,177	1,564,250
	1,378		4,811	3,929	3,491	3,760
3,709	4,123	4,017	10,900	1,862	5,629	3,782
3,046,386	3,789,860	3,462,821	8,786,867	1,473,036	5,105,775	7,296,945
821	919	862	806	791	907	1,929
49	65	45	19	24	17	24
69,854	86,788	56,473	24,494	31,752	23,436	31,752
1,426	1,335	1,255	1,289	1,323	1,379	1,323
35	30	10	5	10	10	10
52,920	45,360	15,120	7,560	15,120	15,120	15,120
1,512	1,512	1,512	1,512	1,512	1,512	1,512
14	35	35	14	14	7	14
16,934	41,428	41,353	16,934	16,632	8,316	16,632
1,210	1,184	1,182	1,210	1,188	1,188	1,188
196	76	76	83	69	20	104
634,532	254,815	178,664	220,957	143,424	66,960	254,718
3,237	3,353	2,351	2,662	2,079	3,348	2,449
10	5	32	9			69
23,360	16,070	58,568	14,418			123,282
2,336	3,214	1,830	1,602			1,787
186	71	44	74	69	20	35
611,172	238,745	120,096	206,539	143,424	66,960	131,436
3,286	3,363	2,729	2,791	2,079	3,348	3,755
4,933	8,548	7,458	33,102	4,575	4,287	7,465
11,906,051	19,506,324	18,468,636	102,306,711	10,839,610	9,883,718	23,899,088
2,414	2,282	2,476	3,091	2,369	2,306	3,201
40	42	54	1,321	190	534	40
151,243	108,605	127,008	4,482,016	841,104	1,041,185	76,624
3,781	2,586	2,352	3,393	4,427	1,950	1,916
233	286	466	46	17		216
488,700	712,526	575,208	165,672	53,914		383,514
2,097	2,491	1,234	3,602	3,171		1,776
2,438	3,119	3,034	7,138	1,577	1,894	4,683
5,318,750	6,444,600	7,139,777	16,291,431	3,476,844	4,113,050	17,070,361
2,182	2,066	2,353	2,282	2,205	2,172	3,645
304	800	700	5,271	304	264	499
895,536	1,860,084	2,270,916	16,953,581	922,752	638,280	1,292,004
2,946	2,325	3,244	3,216	3,035	2,418	2,589
	180	72	48	60	48	12
	125,386	55,986	37,324	46,655	37,324	9,331
	697	778	778	778	778	778
426	107	142	1,525	150	138	177
1,889,740	635,364	957,150	9,204,084	861,624	708,696	1,002,240
4,436	5,938	6,740	6,035	5,744	5,135	5,662
1,212	3,432	2,500	11,939	1,362	914	1,609
2,271,271	7,919,040	5,667,181	40,299,421	2,725,646	1,832,589	3,401,986
1,874	2,307	2,267	3,375	2,001	2,005	2,114
	42	129	884	8	20	
	238,032	624,996	4,540,320	22,464	77,760	
	5,667	4,845	5,136	2,808	3,888	

(2) 冷凍

品目別・出荷地	計	4月	5月	6月	7月	8月
冷かに	4,697		50		25	
大阪	8,531,261		85,320		34,960	
	1,816		1,706		1,398	
兵庫	876	12	12	12	8	12
	1,986,984	71,280	71,280	71,280	47,520	71,280
	2,268	5,940	5,940	5,940	5,940	5,940
鳥取	604	44	32	66	32	65
	4,449,816	436,104	413,640	522,720	331,344	604,800
	7,367	9,911	12,926	7,920	10,355	9,305
長崎	2,705	53	242	186	195	114
	8,137,261	170,856	866,592	658,796	621,648	302,659
	3,008	3,224	3,581	3,542	3,188	2,655
冷かつお	194,822	14,767	13,998	13,453	10,850	15,892
合計	201,333,909	14,450,736	13,401,522	12,553,131	9,644,153	16,366,149
平均単価	1,033	979	957	933	889	1,030
福島	26,079	3,753	3,407	3,428	2,628	3,363
	17,820,697	2,478,384	2,315,412	2,326,104	1,821,733	2,350,652
	683	660	680	679	693	699
宮城	39,516	2,503	5,135	4,851	3,127	2,610
	37,102,178	2,386,357	4,712,636	4,392,032	2,722,872	2,398,842
	939	953	918	905	871	919
茨城	1,490	30	50	470	235	235
	1,410,059	17,496	26,352	382,806	247,817	242,374
	946	583	527	814	1,055	1,031
東京	4,200	3,051	1,149			
	3,787,560	2,751,392	1,036,168			
	902	902	902			
静岡	123,537	5,430	4,257	4,704	4,860	9,684
	141,213,415	6,817,107	5,310,954	5,452,189	4,851,731	11,374,281
	1,143	1,255	1,248	1,159	998	1,175
冷あゆ	700	70	50	70	90	40
合計	1,014,228	70,200	71,712	93,312	120,420	41,904
平均単価	1,449	1,003	1,434	1,333	1,338	1,048
東京	610	70	50	70	90	40
	829,548	70,200	71,712	93,312	120,420	41,904
	1,360	1,003	1,434	1,333	1,338	1,048
大阪	90					
	184,680					
	2,052					
冷ほたて	51,353	5,239	6,230	4,317	3,636	4,922
合計	79,258,357	7,273,849	8,824,059	7,303,403	5,146,476	6,738,433
平均単価	1,543	1,388	1,416	1,692	1,415	1,369
福島	2,025	165	195	198	141	132
	2,800,244	214,731	253,773	257,677	183,497	171,785
	1,383	1,301	1,301	1,301	1,301	1,301
北海道	10,114	24		734	1,180	2,130
	10,822,659	64,282		783,562	1,229,040	2,192,832
	1,070	2,678		1,068	1,042	1,029
青森	1,928		400	10	10	200
	2,227,565		415,152	3,780	21,708	221,724
	1,155		1,038	378	2,171	1,109
宮城	7,778	2,910	2,470	950	180	70
	9,962,729	2,946,013	2,527,254	920,052	262,386	59,162
	1,281	1,012	1,023	968	1,458	845
群馬	16,100	1,020	1,470	1,310	540	1,070
	36,082,888	2,588,598	3,559,032	4,029,912	1,499,257	2,496,874
	2,241	2,538	2,421	3,076	2,776	2,334
東京	13,118	1,120	1,695	1,115	1,585	1,320
	16,470,732	1,460,225	2,068,848	1,308,420	1,950,588	1,596,056
	1,256	1,304	1,221	1,173	1,231	1,209
京都	290					
	891,540					
	3,074					
冷食品	518,472	40,190	43,383	41,171	54,940	49,525
合計	801,622,054	53,534,052	53,669,930	67,709,580	149,459,493	74,086,079
平均単価	1,546	1,332	1,237	1,645	2,720	1,496

上段：数量=kg
 单位 中断：金額=円
 下段：単価=円

9月	10月	11月	12月	1月	2月	3月
117 209,336 1,789	380 662,407 1,743	225 398,526 1,771	3,119 5,666,312 1,817	474 881,993 1,861	250 487,350 1,949	57 105,057 1,843
8 47,520 5,940	12 71,280 5,940	18 64,800 3,600	576 1,051,488 1,826	190 324,216 1,706	4 23,760 5,940	12 71,280 5,940
32 352,944 11,030	32 375,840 11,745	36 334,800 9,300	99 446,688 4,512	94 271,080 2,884	59 273,780 4,640	13 86,076 6,621
123 281,011 2,285	116 353,160 3,044	82 252,288 3,077	1,136 3,168,374 2,789	149 411,318 2,761	162 649,944 4,012	147 400,615 2,725
12,042 12,557,583 1,043	20,561 22,506,205 1,095	18,390 20,742,807 1,128	21,595 24,572,667 1,138	15,962 17,568,941 1,101	16,376 17,049,682 1,041	20,936 19,920,333 951
2,253 1,515,456 673	1,687 1,149,671 681	704 457,696 650	949 639,630 674	909 735,559 809	910 613,170 674	2,088 1,417,230 679
1,762 1,599,540 908	3,859 3,601,464 933	2,665 2,643,977 992	2,451 2,421,862 988	2,683 2,648,521 987	4,436 4,404,460 993	3,434 3,169,615 923
215 224,305 1,043	90 94,273 1,047	165 174,636 1,058				
7,812 9,218,282 1,180	14,925 17,660,797 1,183	14,856 17,466,498 1,176	18,195 21,511,175 1,182	12,370 14,184,861 1,147	11,030 12,032,052 1,091	15,414 15,333,488 995
80 126,360 1,580	70 146,880 2,098	20 23,760 1,188	90 123,120 1,368	30 51,840 1,728	40 69,120 1,728	50 75,600 1,512
70 99,360 1,419	50 92,880 1,858	20 23,760 1,188	90 123,120 1,368	30 51,840 1,728	10 17,280 1,728	20 23,760 1,188
10 27,000 2,700	20 54,000 2,700				30 51,840 1,728	30 51,840 1,728
2,942 4,995,400 1,698	4,212 5,876,277 1,395	4,383 6,475,134 1,477	6,765 11,518,589 1,703	3,220 4,762,206 1,479	2,945 5,963,360 2,025	2,542 4,381,171 1,724
90 117,126 1,301	132 171,784 1,301	453 561,065 1,239	135 225,990 1,674	183 306,342 1,674	111 185,814 1,674	90 150,660 1,674
1,062 1,185,948 1,117	2,280 2,362,446 1,036	1,582 1,693,105 1,070	860 972,000 1,130	242 316,116 1,306	20 23,328 1,166	
270 280,800 1,040	100 116,165 1,162	110 129,060 1,173	18 49,788 2,766		320 337,068 1,053	490 652,320 1,331
30 36,720 1,224		240 578,664 2,411	570 1,608,120 2,821	50 57,672 1,153	268 800,366 2,986	40 166,320 4,158
885 2,628,742 2,970	435 1,370,898 3,151	1,400 2,397,060 1,712	3,440 6,555,276 1,906	1,450 2,487,996 1,716	1,750 3,918,348 2,239	1,330 2,550,895 1,918
605 746,064 1,233	1,215 1,701,084 1,400	398 500,580 1,258	1,742 2,107,415 1,210	1,295 1,594,080 1,231	476 698,436 1,467	552 738,936 1,339
	50 153,900 3,078	200 615,600 3,078				40 122,040 3,051
43,431 63,443,867 1,461	37,932 50,863,898 1,341	37,321 48,901,428 1,310	50,606 66,628,159 1,317	38,313 52,284,050 1,365	39,754 54,550,916 1,372	41,906 66,490,602 1,587

(2) 冷凍

品目別・出荷地	計	4月	5月	6月	7月	8月
冷食品	45,449	4,209	3,901	3,782	3,607	4,703
福島	30,159,871	2,938,029	2,430,305	2,429,591	2,315,557	3,019,433
	664	698	623	642	642	642
北海道	8,983	853	638	803	848	303
	11,406,528	974,592	750,600	926,424	1,095,120	540,864
	1,270	1,143	1,176	1,154	1,291	1,785
青森	997					
	3,551,947					
	3,563					
岩手	397	60		20	22	45
	965,088	157,140		52,380	62,100	117,288
	2,431	2,619		2,619	2,823	2,606
宮城	82,450	5,043	6,753	5,847	10,811	7,847
	121,560,792	7,705,635	8,820,363	8,337,295	31,421,527	9,668,139
	1,474	1,528	1,306	1,426	2,906	1,232
秋田	17,052	1,524	1,512	1,344	1,368	1,764
	8,909,568	796,392	789,696	702,648	715,392	921,672
	522	523	522	523	523	522
茨城	40,870	3,586	7,900	2,336	2,750	4,263
	45,144,110	3,876,617	4,895,424	2,833,661	3,850,578	6,073,056
	1,105	1,081	620	1,213	1,400	1,425
埼玉	4,277	386	325	377	365	299
	3,927,582	344,604	267,687	356,722	350,761	241,120
	918	893	824	946	961	806
千葉	93			6	6	14
	330,372			23,328	21,600	42,012
	3,552			3,888	3,600	3,001
東京	222,743	19,462	16,163	18,956	21,281	19,604
	334,005,917	23,969,787	21,493,433	27,370,547	49,902,032	28,085,271
	1,500	1,232	1,330	1,444	2,345	1,433
神奈川	20					20
	99,360					99,360
	4,968					4,968
新潟	1,970	181	97	119	117	250
	2,303,847	192,338	130,486	125,216	129,590	295,920
	1,169	1,063	1,345	1,052	1,108	1,184
長野	271		30	10	5	5
	459,410		49,680	10,454	5,400	6,480
	1,695		1,656	1,045	1,080	1,296
岐阜	12,168	1,071	635	664	1,735	635
	12,565,184	1,187,913	814,550	730,815	1,595,955	659,166
	1,033	1,109	1,283	1,101	920	1,038
静岡	830	10	28	127	661	
	6,262,444	86,400	220,428	704,511	5,234,365	
	7,545	8,640	7,872	5,547	7,919	
愛知	48			14	10	6
	171,396			27,540	97,200	11,664
	3,571			1,967	9,720	1,944
三重	8,112	344	517	529	469	649
	10,749,691	310,528	449,467	512,924	449,982	629,423
	1,325	903	869	970	959	970
滋賀	54			13	41	
	19,440			4,860	14,580	
	360			374	356	
大阪	7,179	699	483	1,211	2,378	652
	24,072,933	2,145,042	1,763,316	4,442,993	8,168,494	2,233,440
	3,353	3,069	3,651	3,669	3,435	3,426
兵庫	44,951	1,418	3,576	2,564	3,205	6,460
	76,390,735	2,494,341	6,160,815	4,789,140	5,864,527	11,046,001
	1,699	1,759	1,723	1,868	1,830	1,710
鳥取	2,290	140	140	180	135	145
	3,845,671	236,600	234,578	303,577	226,553	243,703
	1,679	1,690	1,676	1,687	1,678	1,681
広島	12,302	715	564	1,510	4,974	1,020
	96,423,667	5,286,243	4,281,768	11,551,194	37,796,424	8,342,525
	7,838	7,393	7,592	7,650	7,599	8,179

上段：数量=kg
 单位 中断：金額=円
 下段：単価=円

9月	10月	11月	12月	1月	2月	3月
3,167 1,919,625 606	3,240 2,144,316 662	3,111 1,887,368 607	4,268 2,651,852 621	4,034 2,629,861 652	3,801 3,189,585 839	3,626 2,604,349 718
1,089 1,223,964 1,124	555 989,712 1,783	378 646,704 1,711	1,053 1,212,408 1,151	630 745,524 1,183	983 1,276,560 1,299	850 1,024,056 1,205
218 784,728 3,600	164 582,552 3,552	150 534,600 3,564	140 493,927 3,528	223 795,528 3,567	88 310,932 3,533	14 49,680 3,549
	40 104,760 2,619	40 104,760 2,619	90 157,140 1,746	20 52,380 2,619	20 52,380 2,619	40 104,760 2,619
9,258 12,121,598 1,309	4,612 5,475,256 1,187	5,138 5,637,920 1,097	7,909 8,509,365 1,076	5,332 6,899,933 1,294	7,010 7,457,303 1,064	6,890 9,506,458 1,380
1,488 777,816 523	1,272 664,632 523	1,200 626,400 522	1,740 908,280 522	1,164 608,472 523	1,320 689,688 522	1,356 708,480 522
3,286 3,859,823 1,175	2,552 3,394,029 1,330	2,490 2,784,539 1,118	3,201 3,738,312 1,168	3,090 3,589,456 1,162	1,847 1,967,501 1,065	3,569 4,281,114 1,200
354 342,858 969	388 358,668 924	299 272,353 911	389 360,418 927	300 273,390 911	397 355,686 896	398 403,315 1,013
12 36,936 3,078		1 0 0	5 7,776 1,555	12 69,984 5,832	25 58,752 2,350	12 69,984 5,832
18,287 27,525,779 1,505	17,800 24,333,720 1,367	17,742 22,544,906 1,271	18,852 25,822,024 1,370	17,544 24,221,888 1,381	18,280 26,887,384 1,471	18,772 31,849,146 1,697
184 260,310 1,415	167 174,107 1,043	140 153,208 1,094	262 368,215 1,405	107 99,743 932	149 152,624 1,024	197 222,090 1,127
40 70,848 1,771		30 54,756 1,825	25 44,280 1,771	25 44,280 1,771	76 128,952 1,697	25 44,280 1,771
979 1,088,907 1,112	1,123 1,064,268 948	1,360 1,531,767 1,126	1,220 1,197,267 981	878 886,723 1,010	983 878,799 894	885 929,054 1,050
	4 16,740 4,185					
12 23,328 1,944		6 11,664 1,944				
499 489,698 981	749 896,961 1,198	1,050 2,320,991 2,210	1,216 1,457,167 1,198	1,074 2,315,352 2,156	607 539,428 889	409 377,770 924
70 215,136 3,073	18 61,776 3,432	16 58,752 3,672	418 946,296 2,264	40 143,640 3,591	570 1,983,420 3,480	624 1,910,628 3,062
3,065 5,536,160 1,806	4,554 7,231,182 1,588	3,439 5,571,147 1,620	8,488 12,687,431 1,495	3,088 5,601,123 1,814	2,561 4,473,027 1,747	2,533 4,935,841 1,949
120 202,489 1,687	170 286,677 1,686	150 252,722 1,685	575 957,577 1,665	155 260,706 1,682	165 278,228 1,686	215 362,261 1,685
679 5,687,442 8,376	322 2,811,218 8,730	421 3,755,970 8,922	550 4,865,238 8,846	295 2,695,842 9,138	359 3,193,020 8,894	893 6,156,783 6,894

(2) 冷凍

品目別・出荷地	計	4月	5月	6月	7月	8月
冷食品	13	12				
山口	22,950	21,384				
	1,765	1,782				
香川	1,314	139	76	125	101	68
	639,394	50,806	27,899	46,043	36,971	26,084
	487	366	367	368	366	384
愛媛	3,226	290	10	521	15	745
	6,847,946	667,591	21,773	1,209,989	34,938	1,730,052
	2,123	2,302	2,177	2,322	2,329	2,322
福岡	23	3		3	1	3
	42,037	5,076		5,076	2,185	5,076
	1,828	1,692		1,692	2,185	1,692
宮崎	390	45	35	110	35	25
	744,174	86,994	67,662	212,652	67,662	48,330
	1,908	1,933	1,933	1,933	1,933	1,933
冷プロイラー	2,836	179	434	204	463	681
合計	3,620,722	225,342	545,670	265,302	592,326	937,440
平均単価	1,277	1,259	1,257	1,301	1,279	1,377
東京	2,555	155	410	180	390	665
	3,432,348	209,304	529,632	249,264	543,240	926,748
	1,343	1,350	1,292	1,385	1,393	1,394
新潟	281	24	24	24	73	16
	188,374	16,038	16,038	16,038	49,086	10,692
	670	668	668	668	672	668
冷すりみ	48		12			
合計	43,544		10,886			
平均単価	907		907			
宮城	48		12			
	43,544		10,886			
	907		907			
その他冷貝類	74,979	6,729	6,268	5,639	5,316	7,198
合計	180,997,732	13,206,882	15,375,099	13,460,388	12,857,538	17,840,896
平均単価	2,414	1,963	2,453	2,387	2,419	2,479
福島	4,675	434	377	271	270	580
	8,333,497	542,520	720,881	447,878	442,981	1,263,922
	1,783	1,250	1,912	1,653	1,641	2,179
北海道	2,070	180	40	70	90	160
	6,889,806	577,800	133,920	241,920	324,000	581,796
	3,328	3,210	3,348	3,456	3,600	3,636
青森	1,333	108	333	28	114	88
	3,407,811	182,262	763,689	50,760	291,816	228,960
	2,556	1,688	2,293	1,813	2,560	2,602
岩手	1,692		72	30	24	360
	8,687,736		326,592	136,080	108,864	1,632,960
	5,135		4,536	4,536	4,536	4,536
宮城	29,248	3,004	2,223	2,110	1,872	2,472
	65,573,873	5,532,732	5,337,360	5,058,504	4,556,412	5,804,298
	2,242	1,842	2,401	2,397	2,434	2,348
茨城	84	12			6	6
	210,925	27,864			15,876	9,720
	2,511	2,322			2,646	1,620
栃木	4,619	430	300	450	240	440
	3,474,338	322,380	226,800	336,852	181,980	326,160
	752	750	756	749	758	741
東京	30,891	2,493	2,859	2,562	2,660	3,086
	83,741,526	5,898,096	7,755,912	6,956,064	6,859,404	7,980,552
	2,711	2,366	2,713	2,715	2,579	2,586
神奈川	100	10	10	80		
	202,954	20,304	20,304	162,346		
	2,030	2,030	2,030	2,029		
山梨	77	2	15	10	30	
	136,080	9,720	29,160	19,440	58,320	
	1,767	4,860	1,944	1,944	1,944	
岐阜	136	50	33	28	10	
	224,274	80,676	47,953	50,544	17,885	
	1,649	1,614	1,453	1,805	1,789	

上段：数量=kg
 单位 中断：金額=円
 下段：単価=円

9月	10月	11月	12月	1月	2月	3月
						1
						1,566
						1,566
88	88	110	96	92	144	187
36,744	36,291	42,415	37,145	37,880	111,847	149,269
418	412	386	387	412	777	798
520	51	50	88	210	326	400
1,207,440	115,965	108,486	175,585	312,345	483,396	780,386
2,322	2,274	2,170	1,995	1,487	1,483	1,951
1	3		6		3	
3,240	5,076		11,232		5,076	
3,240	1,692		1,872		1,692	
15	60		15		40	10
28,998	115,992		19,224		77,328	19,332
1,933	1,933		1,282		1,933	1,933
230	174	129	110	58	66	108
266,782	203,958	149,958	142,560	80,946	75,492	134,946
1,160	1,172	1,162	1,296	1,396	1,144	1,250
190	150	105	110	50	50	100
239,760	187,920	133,920	142,560	75,600	64,800	129,600
1,262	1,253	1,275	1,296	1,512	1,296	1,296
40	24	24		8	16	8
27,022	16,038	16,038		5,346	10,692	5,346
676	668	668		668	668	668
	12			12	12	
	10,886			10,886	10,886	
	907			907	907	
	12			12	12	
	10,886			10,886	10,886	
	907			907	907	
5,675	5,518	6,470	9,673	5,600	4,868	6,025
13,140,582	13,243,634	15,101,666	26,909,318	14,251,396	10,925,226	14,685,107
2,316	2,400	2,334	2,782	2,545	2,244	2,437
277	472	398	419	438	413	326
450,679	631,264	538,179	814,714	1,140,472	680,794	659,213
1,627	1,337	1,352	1,944	2,604	1,648	2,022
140	200	260	250	170	130	380
534,600	637,740	818,910	822,960	552,960	449,280	1,213,920
3,819	3,189	3,150	3,292	3,253	3,456	3,195
103	88	88	239	28	28	88
278,424	228,960	228,960	679,320	50,760	50,760	373,140
2,703	2,602	2,602	2,842	1,813	1,813	4,240
138	36	42	456	230	100	204
646,704	194,400	226,800	2,511,000	1,267,488	561,168	1,075,680
4,686	5,400	5,400	5,507	5,511	5,612	5,273
2,831	2,732	2,981	3,877	1,817	1,608	1,721
5,715,738	6,259,950	5,342,004	9,930,762	4,603,824	3,624,858	3,807,431
2,019	2,291	1,792	2,561	2,534	2,254	2,212
12	12		24			12
31,493	31,493		62,986			31,493
2,624	2,624		2,624			2,624
103	390	345	509	410	440	562
67,500	292,680	261,360	389,016	305,364	334,406	429,840
655	750	758	764	745	760	765
2,051	1,588	2,346	3,899	2,478	2,137	2,732
5,396,004	4,967,147	7,667,309	11,698,560	6,270,048	5,198,040	7,094,390
2,631	3,128	3,268	3,000	2,530	2,432	2,597
20						
19,440						
972						
		10		5		
		18,144		9,072		
		1,814		1,814		

(2) 冷凍

品目別・出荷地	計	4月	5月	6月	7月	8月
その他冷貝類	54	6	6			6
京都	114,912	12,528	12,528			12,528
	2,128	2,088	2,088			2,088
その他冷凍	120,981	10,069	8,881	12,116	10,078	7,185
合計	234,622,242	20,205,765	18,040,599	19,045,581	19,942,980	15,537,484
平均単価	1,939	2,007	2,031	1,572	1,979	2,162
福島	15,180	466	490	522	397	391
	17,526,201	967,577	789,938	846,040	537,473	664,896
	1,155	2,076	1,612	1,621	1,354	1,701
北海道	274			3	19	
	518,272			0	98,064	
	1,892			0	5,161	
青森	8,641		75	1,320	418	160
	8,518,564		35,780	670,464	270,540	103,680
	986		477	508	647	648
岩手	1,987	245	309	179	142	185
	5,295,563	857,927	565,456	584,947	428,961	331,467
	2,665	3,502	1,830	3,268	3,021	1,792
宮城	16,037	1,898	1,288	2,584	1,714	1,047
	23,066,669	2,497,502	1,460,440	2,179,332	3,776,284	1,625,098
	1,438	1,316	1,134	843	2,203	1,552
茨城	18,032	3,663	1,630	1,348	670	1,060
	21,634,082	3,214,393	1,642,464	2,167,822	773,010	1,242,540
	1,200	878	1,008	1,608	1,154	1,172
千葉	5,785	376	378	127	2,044	587
	23,752,432	5,942,422	5,910,538	1,593,992	2,041,352	2,023,684
	4,106	15,804	15,636	12,551	999	3,448
東京	49,206	3,198	4,530	5,947	4,240	3,082
	126,476,544	6,135,119	7,393,556	10,875,997	11,578,642	8,911,198
	2,570	1,918	1,632	1,829	2,731	2,891
長野	80	10		10	10	10
	414,720	51,840		51,840	51,840	51,840
	5,184	5,184		5,184	5,184	5,184
静岡	532	25	106	26	79	85
	722,358	48,989	136,857	33,567	100,830	120,981
	1,358	1,960	1,291	1,291	1,276	1,423
三重	1,291	188	75	50	340	220
	1,460,861	489,996	105,570	41,580	282,744	182,952
	1,132	2,606	1,408	832	832	832
鳥取	22					9
	67,824					23,544
	3,083					2,616
島根	649					
	829,122					
	1,278					
広島	1,423				5	349
	905,602				3,240	255,604
	636				648	732
香川	150					
	156,168					
	1,041					
福岡	6					
	25,272					
	4,212					
佐賀	60					
	29,160					
	486					
宮崎	1,625					
	3,222,828					
	1,983					
沖縄	1					
	0					
	0					
冷凍めばち	169,626	12,176	13,680	10,846	13,526	15,237
合計	352,454,152	25,471,937	29,448,131	23,538,029	29,288,744	31,324,220
平均単価	2,078	2,092	2,153	2,170	2,165	2,056

単位 上段：数量=kg
 中断：金額=円
 下段：単価=円

9月	10月	11月	12月	1月	2月	3月
				24	12	
				51,408	25,920	
				2,142	2,160	
6,212	7,814	10,836	18,926	7,619	9,053	12,192
16,570,992	23,772,637	17,474,000	36,871,577	12,702,171	16,508,793	17,949,663
2,668	3,042	1,613	1,948	1,667	1,824	1,472
348	558	873	3,441	1,912	2,208	3,574
529,803	684,319	1,135,382	4,471,398	2,286,128	3,361,430	1,251,817
1,522	1,226	1,301	1,299	1,196	1,522	350
	51	76	40	72		13
	143,100	172,692	28,858	68,430		7,128
	2,806	2,272	721	950		548
100	808	1,804	3,066	707	14	169
70,200	826,503	1,544,005	2,783,684	820,918	224,316	1,168,474
702	1,023	856	908	1,161	16,023	6,914
60	113	216	95	44	109	290
233,976	436,192	414,461	378,297	184,122	393,908	485,849
3,900	3,860	1,919	3,982	4,185	3,614	1,675
842	1,067	1,084	2,081	845	898	689
1,050,062	2,037,139	1,956,084	3,170,544	1,166,476	1,262,714	884,994
1,247	1,909	1,805	1,524	1,380	1,406	1,284
855	775	939	1,509	985	2,015	2,583
1,320,030	1,154,250	1,518,858	2,457,594	1,425,303	2,074,680	2,643,138
1,544	1,489	1,618	1,629	1,447	1,030	1,023
20	710	63	657	744	39	40
36,743	562,790	317,586	3,393,124	1,801,118	50,221	78,862
1,837	793	5,041	5,165	2,421	1,288	1,972
2,785	3,610	5,721	6,297	2,233	3,683	3,880
12,550,374	17,757,704	10,284,101	17,387,092	4,834,894	9,048,127	9,719,740
4,506	4,919	1,798	2,761	2,165	2,457	2,505
	46	-36	10	10		10
	60,912	-9,072	51,840	51,840		51,840
	1,324	252	5,184	5,184		5,184
67	26	27		27	25	39
93,734	33,566	35,251		34,862	33,177	50,544
1,399	1,291	1,306		1,291	1,327	1,296
70	36	40	66	30	62	114
58,212	30,802	30,672	51,084	23,220	60,220	103,809
832	856	767	774	774	971	911
1	4	8				
5,400	19,440	19,440				
5,400	4,860	2,430				
	10	16	613			10
	25,920	30,240	729,762			43,200
	2,592	1,890	1,190			4,320
1,064		5				
622,458		24,300				
585		4,860				
						150
						156,168
						1,041
						6
						25,272
						4,212
			50	10		
			24,300	4,860		
			486	486		
			1,000			625
			1,944,000			1,278,828
			1,944			2,046
			1			
			0			
			0			
13,268	12,080	12,429	18,087	13,763	16,313	18,221
27,771,589	25,655,185	26,251,644	37,792,089	27,867,665	32,435,322	35,609,597
2,093	2,124	2,112	2,089	2,025	1,988	1,954

(2) 冷凍

品目別・出荷地	計	4月	5月	6月	7月	8月
冷凍めばち	51,058	3,064	5,199	3,498	5,137	4,053
福島	143,629,997	8,635,433	13,717,424	10,020,544	13,697,062	11,487,334
	2,813	2,818	2,638	2,865	2,666	2,834
青森	2					
	0					
	0					
宮城	19,686	2,141	1,497	1,083	1,294	2,095
	43,885,971	4,458,143	3,285,003	2,367,277	2,934,259	4,780,003
	2,229	2,082	2,194	2,186	2,268	2,282
東京	8,890	161	231	781	1,323	2,874
	15,635,302	365,904	487,662	1,316,957	2,237,217	4,492,502
	1,759	2,273	2,111	1,686	1,691	1,563
神奈川	911	118	70	32	120	237
	1,675,359	250,555	175,777	75,060	129,708	313,211
	1,839	2,123	2,511	2,346	1,081	1,322
静岡	89,079	6,692	6,683	5,452	5,652	5,978
	147,627,523	11,761,902	11,782,265	9,758,191	10,290,498	10,251,170
	1,657	1,758	1,763	1,790	1,821	1,715
冷凍きわだ	20,064	2,620	25	630	488	662
合計	21,973,085	2,588,598	33,642	759,240	577,745	812,160
平均単価	1,095	988	1,346	1,205	1,184	1,227
宮城	10	10				
	12,960	12,960				
	1,296	1,296				
静岡	20,054	2,610	25	630	488	662
	21,960,125	2,575,638	33,642	759,240	577,745	812,160
	1,095	987	1,346	1,205	1,184	1,227
冷凍かじき類	30,887	3,679	3,851	2,349	2,116	2,317
合計	31,969,901	3,510,940	3,625,625	2,355,068	2,398,795	2,597,839
平均単価	1,035	954	941	1,003	1,134	1,121
福島	13,779	1,495	1,997	665	652	1,097
	15,070,830	1,365,444	1,841,022	715,490	867,867	1,310,677
	1,094	913	922	1,076	1,331	1,195
宮城	215	15				
	164,160	30,780				
	764	2,052				
東京	5,350	400	475	350	500	350
	4,903,200	367,200	436,050	321,300	459,000	321,300
	916	918	918	918	918	918
静岡	11,543	1,769	1,379	1,334	964	870
	11,831,711	1,747,516	1,348,553	1,318,278	1,071,928	965,862
	1,025	988	978	988	1,112	1,110
冷インドまぐろ	1,142	76	43	64	220	150
合計	1,056,672	146,745	77,490	172,503	141,885	89,100
平均単価	925	1,931	1,802	2,695	645	594
宮城	1,112	76	43	64	215	150
	971,622	146,745	77,490	172,503	127,710	89,100
	874	1,931	1,802	2,695	594	594
東京	30				5	
	85,050				14,175	
	2,835				2,835	
冷凍まぐろ類	113,566	7,773	10,080	9,694	7,086	11,826
合計	210,911,753	16,091,689	18,673,177	14,931,288	13,624,243	25,529,862
平均単価	1,857	2,070	1,852	1,540	1,923	2,159
福島	28,108	2,218	1,898	1,455	1,646	3,055
	59,553,713	4,946,491	3,428,601	2,557,756	3,276,182	7,683,300
	2,119	2,230	1,806	1,758	1,990	2,515
青森	38					
	207,360					
	5,457					
宮城	64,439	3,082	6,578	7,093	3,400	6,053
	91,530,755	4,876,000	9,729,658	9,334,029	4,908,915	9,216,248
	1,420	1,582	1,479	1,316	1,444	1,523
千葉	5					5
	31,104					31,104
	6,221					6,221

上段：数量=kg
 单位 中断：金額=円
 下段：単価=円

9月	10月	11月	12月	1月	2月	3月
3,700 10,564,111 2,855	3,710 10,630,873 2,865	3,727 10,773,437 2,891	5,567 15,094,631 2,711	4,136 11,692,694 2,827	4,686 13,835,169 2,952	4,581 13,481,285 2,943
2 0 0						
2,124 4,517,241 2,127	1,293 2,949,317 2,281	1,332 3,048,905 2,289	2,957 6,942,193 2,348	1,410 3,206,502 2,274	904 2,078,422 2,299	1,556 3,318,706 2,133
1,297 2,077,281 1,602	740 1,280,133 1,730	266 600,405 2,257	311 706,502 2,272	202 459,971 2,277	230 527,234 2,292	474 1,083,534 2,286
31 77,404 2,497	21 57,024 2,715	36 107,784 2,994	57 118,498 2,079	20 39,960 1,998	109 199,012 1,826	60 131,366 2,189
6,114 10,535,552 1,723	6,316 10,737,838 1,700	7,068 11,721,113 1,658	9,195 14,930,265 1,624	7,995 12,468,538 1,560	10,384 15,795,485 1,521	11,550 17,594,706 1,523
495 592,920 1,198	415 494,640 1,192	20 27,000 1,350	1,020 1,128,600 1,106	1,523 1,612,062 1,058	4,121 4,260,384 1,034	8,045 9,086,094 1,129
2,993 3,487,475 1,165	1,385 1,444,482 1,043	3,635 3,766,288 1,036	2,465 2,480,805 1,006	1,481 1,572,993 1,062	2,674 2,641,740 988	1,942 2,087,851 1,075
1,458 1,946,171 1,335	526 547,387 1,041	2,252 2,383,785 1,059	1,215 1,280,865 1,054	603 736,853 1,222	1,092 1,193,469 1,093	727 881,800 1,213
			90 49,680 552	10 5,400 540	40 31,860 797	60 46,440 774
475 436,050 918	400 367,200 918	550 504,900 918	550 496,800 903	350 321,300 918	425 390,150 918	525 481,950 918
1,060 1,105,254 1,043	459 529,895 1,154	833 877,603 1,054	610 653,460 1,071	518 509,440 983	1,117 1,026,261 919	630 677,661 1,076
	30 73,575 2,453	150 89,100 594		135 80,190 594	5 2,700 540	269 183,384 682
	5 2,700 540	150 89,100 594		135 80,190 594	5 2,700 540	269 183,384 682
	25 70,875 2,835					
8,858 14,985,048 1,692	9,584 16,002,733 1,670	7,508 13,975,939 1,861	8,801 26,531,972 3,015	14,126 16,934,360 1,199	10,136 18,324,341 1,808	8,094 15,307,101 1,891
2,104 4,100,530 1,949	1,439 2,539,594 1,765	1,432 2,529,442 1,766	3,728 9,396,222 2,520	2,391 4,876,951 2,040	4,696 9,807,625 2,089	2,046 4,411,019 2,156
					38 207,360 5,457	
4,938 6,943,553 1,406	6,611 9,431,574 1,427	4,435 7,212,112 1,626	2,419 7,212,055 2,981	10,711 10,121,701 945	4,331 5,206,313 1,202	4,788 7,338,597 1,533

(2) 冷凍

品目別・出荷地	計	4月	5月	6月	7月	8月
冷凍まぐろ類	8,389	514	152	282	986	1,022
東京	23,426,032	1,232,442	766,687	634,791	2,565,140	4,146,238
	2,792	2,398	5,044	2,251	2,602	4,057
神奈川	8 50,328 6,291					
静岡	12,579 36,112,461 2,871	1,959 5,036,756 2,571	1,452 4,748,231 3,270	864 2,404,712 2,783	1,054 2,874,006 2,727	1,691 4,452,972 2,633

上段：数量=kg
 单位 中断：金額=円
 下段：単価=円

9月	10月	11月	12月	1月	2月	3月
832	490	693	1,545	493	581	799
1,693,419	1,285,859	1,593,486	5,358,280	377,428	1,616,315	2,155,947
2,035	2,624	2,299	3,468	766	2,782	2,698
			5	3		
			42,228	8,100		
			8,446	2,700		
984	1,044	948	1,104	528	490	461
2,247,546	2,745,706	2,640,899	4,523,187	1,550,180	1,486,728	1,401,538
2,284	2,630	2,786	4,097	2,936	3,034	3,040

(3) 塩干・加工品

品目別・出荷地	計	4月	5月	6月	7月	8月
塩さけ	491,807	37,710	30,083	36,110	50,553	48,816
合計	496,895,804	35,823,728	30,349,772	34,408,523	52,344,473	52,549,481
平均単価	1,010	950	1,009	953	1,035	1,076
福島	11,092 11,906,935 1,073	608 786,208 1,293	491 828,764 1,688	522 712,191 1,364	775 919,953 1,187	453 675,936 1,492
北海道	51,754 57,331,739 1,108	2,845 2,256,991 793	2,478 2,110,325 852	4,290 3,107,769 724	5,943 8,337,854 1,403	7,674 10,495,078 1,368
青森	21,363 27,749,573 1,299	1,860 2,331,017 1,253	1,557 2,074,571 1,332	1,885 2,466,935 1,309	3,634 4,006,011 1,102	1,783 2,413,714 1,354
宮城	197,075 191,602,240 972	13,541 12,803,800 946	11,366 10,947,897 963	13,379 12,389,055 926	20,369 19,133,214 939	17,867 18,015,991 1,008
山形	136 154,914 1,139					136 154,914 1,139
茨城	510 512,180 1,004	24 17,626 734	40 29,376 734	40 47,520 1,188	144 123,898 860	
埼玉	80 142,012 1,775					
千葉	140,064 135,633,088 968	9,944 9,670,452 972	9,020 8,646,463 959	9,288 8,815,032 949	13,330 12,913,157 969	14,230 14,025,925 986
東京	48,269 51,955,871 1,076	6,752 5,954,558 882	3,539 4,103,081 1,159	5,316 5,425,437 1,021	4,322 4,779,850 1,106	3,219 4,189,747 1,302
新潟	302 413,640 1,370	300 405,540 1,352		2 8,100 4,050		
三重	21,162 19,493,612 921	1,836 1,597,536 870	1,592 1,609,295 1,011	1,388 1,436,484 1,035	2,036 2,130,536 1,046	3,454 2,578,176 746
塩ます	7,612	415	257	411	761	354
合計	8,470,050	476,515	325,955	461,461	854,846	413,538
平均単価	1,113	1,148	1,268	1,123	1,123	1,168
福島	15 64,735 4,316					
北海道	12 25,920 2,160					
宮城	6,173 6,244,386 1,012	329 359,011 1,091	194 215,363 1,110	323 328,232 1,016	666 714,014 1,072	244 267,306 1,096
埼玉	220 379,512 1,725					
千葉	1,121 1,600,992 1,428	80 101,952 1,274	60 102,816 1,714	82 117,677 1,435	90 127,872 1,421	90 127,872 1,421
東京	64 116,143 1,815	6 15,552 2,592	3 7,776 2,592	6 15,552 2,592	5 12,960 2,592	20 18,360 918
富山	2 29,808 14,904					
兵庫	5 8,554 1,711					
塩ほっけ	18,553	1,198	1,076	975	828	1,121
合計	13,765,807	923,993	844,701	700,947	624,795	909,288
平均単価	742	771	785	719	755	811

上段：数量=kg
 单位 中断：金額=円
 下段：単価=円

9月	10月	11月	12月	1月	2月	3月
31,067	34,666	42,914	76,474	25,140	33,560	44,714
31,677,440	34,735,345	41,911,329	85,391,422	25,668,945	31,987,947	40,047,399
1,020	1,002	977	1,117	1,021	953	896
1,188	453	740	2,057	532	669	2,604
1,189,217	577,680	884,534	2,869,353	711,752	800,419	950,928
1,001	1,275	1,195	1,395	1,338	1,196	365
3,424	1,780	4,592	8,918	2,323	2,053	5,434
3,233,186	2,113,680	5,349,256	12,022,074	2,241,363	1,972,351	4,091,812
944	1,187	1,165	1,348	965	961	753
1,570	1,616	1,275	2,472	1,397	905	1,409
2,138,486	2,217,240	1,781,415	3,285,209	1,897,866	1,268,202	1,868,907
1,362	1,372	1,397	1,329	1,359	1,401	1,326
12,310	16,478	20,233	29,122	8,250	16,392	17,768
12,358,138	15,279,912	18,682,717	32,381,321	8,200,310	15,033,484	16,376,401
1,004	927	923	1,112	994	917	922
40	40	40	62		40	40
47,520	47,520	47,520	56,160		47,520	47,520
1,188	1,188	1,188	906		1,188	1,188
	14	20	46			
	22,974	36,353	82,685			
	1,641	1,818	1,798			
9,146	10,343	9,231	24,783	8,729	9,587	12,433
9,091,074	10,313,070	9,196,122	24,787,304	8,154,316	8,775,644	11,244,529
994	997	996	1,000	934	915	904
2,137	2,286	5,115	7,846	2,857	1,890	2,990
2,414,972	2,620,815	4,313,239	8,746,705	3,432,154	2,287,505	3,687,808
1,130	1,146	843	1,115	1,201	1,210	1,233
1,252	1,656	1,668	1,168	1,052	2,024	2,036
1,204,847	1,542,454	1,620,173	1,160,611	1,031,184	1,802,822	1,779,494
962	931	971	994	980	891	874
250	263	336	714	871	1,898	1,082
295,369	351,673	404,054	997,852	891,517	1,861,081	1,136,189
1,181	1,337	1,203	1,398	1,024	981	1,050
						15
						64,735
						4,316
	12					
	25,920					
	2,160					
180	182	206	356	811	1,818	864
188,406	204,015	220,789	390,859	802,374	1,759,129	794,888
1,047	1,121	1,072	1,098	989	968	920
		11	199			10
		18,889	351,897			8,726
		1,717	1,768			873
66	60	112	158	50	80	193
96,595	102,816	136,512	240,192	76,896	101,952	267,840
1,464	1,714	1,219	1,520	1,538	1,274	1,388
4	4	6		10		
10,368	10,368	12,960		12,247		
2,592	2,592	2,160		1,225		
		1	1			
		14,904	14,904			
		14,904	14,904			
	5					
	8,554					
	1,711					
1,035	1,458	1,970	1,387	2,294	3,324	1,887
836,041	1,050,599	1,365,336	1,151,264	1,621,352	2,384,024	1,353,467
808	721	693	830	707	717	717

(3) 塩干・加工品

品目別・出荷地	計	4月	5月	6月	7月	8月
塩ほっけ	9,468	1,198	1,076	975	828	1,121
福島	7,520,275	923,993	844,701	700,947	624,795	909,288
	794	771	785	719	755	811
宮城	9,085					
	6,245,532					
	687					
筋子	80,771	4,726	5,101	5,630	6,741	10,822
合計	215,615,229	14,505,260	15,615,980	17,214,403	20,017,800	28,038,150
平均単価	2,669	3,069	3,061	3,058	2,970	2,591
福島	15					
	105,300					
	7,020					
北海道	1,103	64	132	179	197	52
	5,536,512	295,920	768,312	1,152,036	1,049,868	235,008
	5,020	4,624	5,821	6,436	5,329	4,519
青森	18,970	755	1,284	1,532	1,665	1,417
	53,771,004	2,834,028	4,161,240	4,428,962	5,287,464	4,469,472
	2,835	3,754	3,241	2,891	3,176	3,154
宮城	28,942	1,555	1,512	1,757	1,239	4,546
	73,669,104	4,613,270	4,353,848	5,259,968	3,876,876	11,377,638
	2,545	2,967	2,880	2,994	3,129	2,503
秋田	1,970	115	120	225	230	
	5,623,128	291,762	291,600	777,600	752,706	
	2,854	2,537	2,430	3,456	3,273	
山形	240					
	518,400					
	2,160					
東京	27,171	2,007	1,883	1,277	3,030	4,217
	69,961,083	5,768,280	5,602,500	3,761,133	7,870,986	10,429,344
	2,575	2,874	2,975	2,945	2,598	2,473
新潟	2,360	230	170	660	380	590
	6,430,698	702,000	438,480	1,834,704	1,179,900	1,526,688
	2,725	3,052	2,579	2,780	3,105	2,588
いくら	35,586	2,597	3,153	2,151	2,635	2,767
合計	176,165,966	12,214,486	14,492,094	10,043,426	12,732,568	13,543,887
平均単価	4,950	4,703	4,596	4,669	4,832	4,895
北海道	23,397	1,466	1,670	1,500	1,705	1,728
	116,025,910	6,667,845	7,729,226	6,915,232	7,948,712	8,262,999
	4,959	4,548	4,628	4,610	4,662	4,782
青森	93	6	12	6	12	6
	548,853	36,547	73,094	36,547	73,094	36,547
	5,902	6,091	6,091	6,091	6,091	6,091
岩手	1,279	84	93	80	186	79
	8,447,790	590,972	654,734	527,727	1,016,060	608,078
	6,605	7,035	7,040	6,597	5,463	7,697
宮城	1,492	139	390	80	101	100
	5,612,244	480,754	1,267,002	297,000	426,600	411,480
	3,762	3,459	3,249	3,713	4,224	4,115
茨城	193					
	914,681					
	4,739					
東京	8,784	782	880	425	631	814
	42,708,128	3,790,368	4,184,838	1,942,920	3,268,102	3,988,263
	4,862	4,847	4,755	4,572	5,179	4,900
熊本	348	120	108	60		40
	1,908,360	648,000	583,200	324,000		236,520
	5,484	5,400	5,400	5,400		5,913
助子	129,813	12,425	10,347	10,146	9,621	12,584
合計	243,362,569	20,606,934	17,959,339	19,038,152	19,094,432	24,889,650
平均単価	1,875	1,659	1,736	1,876	1,985	1,978
北海道	4,460	635	382	220	340	352
	9,068,839	1,124,064	758,916	434,884	732,089	687,377
	2,033	1,770	1,987	1,977	2,153	1,953
青森	317	37	18	27		36
	482,610	63,764	31,882	47,822		63,764
	1,522	1,723	1,771	1,771		1,771

上段：数量=kg
 单位 中断：金額=円
 下段：単価=円

9月	10月	11月	12月	1月	2月	3月
1,035	628	300	707	334	584	682
836,041	476,903	211,032	681,248	266,600	524,156	520,571
808	759	703	964	798	898	763
	830	1,670	680	1,960	2,740	1,205
	573,696	1,154,304	470,016	1,354,752	1,859,868	832,896
	691	691	691	691	679	691
6,738	6,087	6,157	11,833	4,789	6,116	6,031
17,708,641	15,293,664	15,350,105	29,989,726	12,031,362	15,286,752	14,563,386
2,628	2,513	2,493	2,534	2,512	2,499	2,415
	10	3	2			
	81,000	16,200	8,100			
	8,100	5,400	4,050			
44	72	58	97	52	76	80
195,156	324,648	236,736	422,064	225,612	319,680	311,472
4,435	4,509	4,082	4,351	4,339	4,206	3,893
1,333	1,270	1,434	2,944	1,073	1,762	2,501
4,156,380	3,628,584	3,748,896	7,135,344	3,034,756	4,810,644	6,075,234
3,118	2,857	2,614	2,424	2,828	2,730	2,429
3,441	2,795	2,667	5,425	1,953	1,607	445
8,417,077	6,482,646	6,214,223	13,429,978	4,680,764	3,898,476	1,064,340
2,446	2,319	2,330	2,476	2,397	2,426	2,392
			430	90	170	590
			1,257,660	228,420	466,020	1,557,360
			2,925	2,538	2,741	2,640
					240	
					518,400	
					2,160	
1,850	1,940	1,895	2,925	1,621	2,231	2,295
4,782,888	4,776,786	4,861,944	7,718,220	3,861,810	5,214,132	5,313,060
2,585	2,462	2,566	2,639	2,382	2,337	2,315
70		100	10		30	120
157,140		272,106	18,360		59,400	241,920
2,245		2,721	1,836		1,980	2,016
2,833	2,926	2,591	5,405	1,952	2,691	3,885
14,614,240	14,962,368	13,306,358	28,240,952	9,805,899	13,049,498	19,160,190
5,159	5,114	5,136	5,225	5,024	4,849	4,932
2,172	2,350	2,018	3,637	1,554	1,522	2,075
11,224,832	11,832,965	10,226,975	18,626,231	7,730,608	7,732,086	11,128,199
5,168	5,035	5,068	5,121	4,975	5,080	5,363
6	6	8	11	6	6	8
36,547	36,547	37,195	73,094	36,547	36,547	36,547
6,091	6,091	4,649	6,645	6,091	6,091	4,568
71	78	138	261	69	61	79
508,546	550,536	829,176	1,686,089	492,994	424,566	558,312
7,163	7,058	6,009	6,460	7,145	6,960	7,067
110	70	110	290	32	30	40
444,182	301,212	449,874	1,081,620	130,680	136,080	185,760
4,038	4,303	4,090	3,730	4,084	4,536	4,644
			193			
			914,681			
			4,739			
454	422	317	1,013	291	1,072	1,683
2,283,493	2,241,108	1,763,138	5,859,237	1,415,070	4,720,219	7,251,372
5,030	5,311	5,562	5,784	4,863	4,403	4,309
20						
116,640						
5,832						
9,383	10,677	10,260	14,698	7,783	10,137	11,752
17,568,091	20,089,973	19,660,569	30,332,038	14,850,572	18,619,777	20,653,042
1,872	1,882	1,916	2,064	1,908	1,837	1,757
249	519	256	694	248	179	386
490,949	1,089,396	532,656	1,621,620	497,988	344,088	754,812
1,972	2,099	2,081	2,337	2,008	1,922	1,955
	18	16	36	18	39	72
	31,882	31,882	63,764	31,882	52,204	63,764
	1,771	1,993	1,771	1,771	1,339	886

(3) 塩干・加工品

品目別・出荷地	計	4月	5月	6月	7月	8月
助子	23,777	1,821	1,946	2,075	1,949	1,529
宮城	38,859,036	2,813,404	3,210,716	3,533,362	3,305,061	2,514,785
	1,634	1,545	1,650	1,703	1,696	1,645
東京	35,724	2,937	2,791	2,922	2,321	2,012
	69,162,146	5,637,080	5,188,922	5,354,774	4,664,460	4,077,873
	1,936	1,919	1,859	1,833	2,010	2,027
兵庫	20					
	29,160					
	1,458					
山口	193	10	10	22	10	30
	616,896	25,920	25,920	101,088	25,920	77,760
	3,196	2,592	2,592	4,595	2,592	2,592
愛媛	8	8				
	12,182	12,182				
	1,523	1,523				
福岡	65,314	6,977	5,200	4,880	5,001	8,625
	125,131,700	10,930,520	8,742,983	9,566,222	10,366,902	17,468,091
	1,916	1,567	1,681	1,960	2,073	2,025
数の子	24,923	196	282	327	171	150
合計	58,770,612	522,394	660,180	720,215	447,287	415,449
平均単価	2,358	2,665	2,341	2,202	2,616	2,770
福島	1,425					
	3,558,170					
	2,497					
北海道	2,427	92	135	152	16	23
	7,272,198	234,447	320,112	384,426	17,280	101,477
	2,996	2,548	2,371	2,529	1,080	4,412
青森	7,126	94	130	107	113	127
	17,952,105	234,487	321,924	262,306	278,203	313,972
	2,519	2,495	2,476	2,451	2,462	2,472
宮城	6,689		17	68	12	
	13,419,116		18,144	73,483	13,996	
	2,006		1,067	1,081	1,166	
東京	7,004	10			30	
	16,219,644	53,460			137,808	
	2,316	5,346			4,594	
兵庫	10					
	38,880					
	3,888					
山口	242					
	310,499					
	1,283					
丸干いわし	46,833	2,739	2,436	2,301	2,048	1,836
合計	27,143,056	1,612,323	1,399,896	1,415,911	1,242,834	1,111,601
平均単価	580	589	575	615	607	605
福島	158	12	17	10	12	15
	166,794	15,422	19,850	12,830	15,422	13,479
	1,056	1,285	1,168	1,283	1,285	899
宮城	99	2	2	3	11	1
	163,789	9,699	9,700	11,382	17,589	6,790
	1,654	4,850	4,850	3,794	1,599	6,790
茨城	2,499	36	122	15	68	10
	1,008,478	16,720	52,178	8,273	56,959	6,610
	404	464	428	552	838	661
千葉	42,871	2,653	2,278	2,258	1,943	1,799
	24,677,029	1,532,076	1,285,206	1,362,439	1,131,877	1,075,952
	576	577	564	603	583	598
東京	783	36	17	15	14	11
	712,080	38,406	32,962	20,987	20,987	8,770
	909	1,067	1,939	1,399	1,499	797
山口	423					
	414,886					
	981					
開干あじ	73,494	7,476	7,310	6,766	6,724	6,460
合計	78,551,003	7,507,695	8,106,787	7,418,496	7,228,189	7,270,453
平均単価	1,069	1,004	1,109	1,096	1,075	1,125

上段：数量=kg
 单位 中断：金額=円
 下段：単価=円

9月	10月	11月	12月	1月	2月	3月
1,988	1,866	1,910	2,905	1,348	1,799	2,641
3,247,984	3,078,887	3,095,727	4,965,143	2,317,423	3,067,323	3,709,221
1,634	1,650	1,621	1,709	1,719	1,705	1,404
2,774	2,849	3,071	3,985	2,876	3,614	3,572
5,343,007	5,360,187	6,218,963	8,371,196	5,697,247	6,881,032	6,367,405
1,926	1,881	2,025	2,101	1,981	1,904	1,783
						20
						29,160
						1,458
	37	12	22	22	13	5
	146,448	25,920	51,840	101,088	24,624	10,368
	3,958	2,160	2,356	4,595	1,894	2,074
4,372	5,388	4,995	7,056	3,271	4,493	5,056
8,486,151	10,383,173	9,755,421	15,258,475	6,204,944	8,250,506	9,718,312
1,941	1,927	1,953	2,162	1,897	1,836	1,922
216	424	3,217	19,091	340	301	208
579,762	1,041,677	8,031,474	44,609,138	758,613	599,940	384,483
2,684	2,457	2,497	2,337	2,231	1,993	1,848
		210	1,215			
		524,362	3,033,808			
		2,497	2,497			
97	118	363	1,109	95	163	64
252,072	331,647	1,114,604	3,678,610	252,180	407,700	177,643
2,599	2,811	3,071	3,317	2,655	2,501	2,776
100	119	258	5,915	116	7	40
246,258	308,486	649,997	14,912,811	293,717	24,192	105,752
2,463	2,592	2,519	2,521	2,532	3,456	2,644
5	18	806	5,451	101	125	86
27,000	50,760	2,300,746	10,565,023	147,484	156,384	66,096
5,400	2,820	2,855	1,938	1,460	1,251	769
14	169	1,552	5,177	28	6	18
54,432	350,784	3,372,753	12,138,519	65,232	11,664	34,992
3,888	2,076	2,173	2,345	2,330	1,944	1,944
		10				
		38,880				
		3,888				
		18	224			
		30,132	280,367			
		1,674	1,252			
1,926	2,170	2,019	2,370	11,606	12,386	2,996
1,175,422	1,262,905	1,171,002	1,333,125	6,649,824	7,034,404	1,733,809
610	582	580	563	573	568	579
10			15	32	30	5
8,986			12,441	33,113	30,067	5,184
899			829	1,035	1,002	1,037
1	34	1	1	40	2	1
6,789	45,072	5,820	3,879	28,642	10,668	7,759
6,789	1,326	5,820	3,879	716	5,334	7,759
		24	44	481	1,656	43
		15,228	23,219	287,108	518,466	23,717
		635	528	597	313	552
1,909	2,128	1,991	2,263	10,658	10,084	2,907
1,135,455	1,193,641	1,137,858	1,235,872	5,939,563	6,000,051	1,647,039
595	561	572	546	557	595	567
6	8	3	38	160	450	25
24,192	24,192	12,096	48,384	133,475	313,069	34,560
4,032	3,024	4,032	1,273	834	696	1,382
			9	235	164	15
			9,330	227,923	162,083	15,550
			1,037	970	988	1,037
5,321	5,450	5,143	5,473	5,150	5,406	6,815
5,573,444	5,789,329	5,350,861	5,616,942	5,663,554	5,803,673	7,221,580
1,047	1,062	1,040	1,026	1,100	1,074	1,060

(3) 塩干・加工品

品目別・出荷地	計	4月	5月	6月	7月	8月
開干あじ	1,443	226	152	117	189	143
福島	1,972,269	242,765	212,610	175,134	245,971	217,967
	1,367	1,074	1,399	1,497	1,301	1,524
宮城	96	29				
	99,502	39,659				
	1,036	1,368				
茨城	6,205	767	723	671	567	438
	10,748,784	1,295,919	1,376,309	968,967	897,620	807,899
	1,732	1,690	1,904	1,444	1,583	1,845
千葉	525	38	47	29	50	70
	723,078	49,695	63,989	42,113	68,767	92,492
	1,377	1,308	1,361	1,452	1,375	1,321
東京	512	124	108	72	64	5
	463,707	94,241	79,985	74,066	59,206	19,181
	906	760	741	1,029	925	3,836
神奈川	3,278	544	715	795	252	80
	1,759,460	302,928	384,880	399,330	129,600	31,914
	537	557	538	502	514	399
石川	1					1
	5,508					5,508
	5,508					5,508
静岡	61,382	5,748	5,558	5,059	5,602	5,701
	62,689,433	5,482,488	5,982,966	5,702,996	5,827,025	6,068,168
	1,021	954	1,076	1,127	1,040	1,064
愛媛	45			23		22
	83,214			55,890		27,324
	1,849			2,430		1,242
福岡	7		7			
	6,048		6,048			
	864		864			
開干さんま	59,237	5,531	5,241	6,180	5,137	4,070
合計	55,054,776	5,170,141	4,771,835	4,911,937	4,652,886	3,958,354
平均単価	929	935	910	795	906	973
福島	49,623	4,742	4,563	5,353	4,200	3,402
	43,330,467	4,156,068	3,925,352	3,934,737	3,611,074	3,120,634
	873	876	860	735	860	917
北海道	172		12	88	28	16
	174,204		16,200	72,144	37,800	21,060
	1,013		1,350	820	1,350	1,316
宮城	1,869	189	146	144	144	172
	1,570,100	177,899	117,066	124,416	124,416	148,608
	840	941	802	864	864	864
茨城	5,235	369	329	340	542	320
	6,222,314	452,736	446,958	364,932	520,911	407,646
	1,189	1,227	1,359	1,073	961	1,274
千葉	2,220	231	135	243	223	160
	3,660,772	383,438	221,612	402,748	358,685	260,406
	1,649	1,660	1,642	1,657	1,608	1,628
東京	14			12		
	21,816			12,960		
	1,558			1,080		
山口	104		56			
	75,103		44,647			
	722		797			
丸干さんま	4,136	359	419	365	378	392
合計	4,425,774	422,205	481,591	379,596	443,256	428,813
平均単価	1,070	1,176	1,149	1,040	1,173	1,094
福島	4,124	359	407	365	378	392
	4,400,070	422,205	455,887	379,596	443,256	428,813
	1,067	1,176	1,120	1,040	1,173	1,094
東京	12		12			
	25,704		25,704			
	2,142		2,142			
開干ほっけ	116,606	7,373	9,051	9,864	10,398	11,282
合計	157,891,405	11,758,588	11,698,306	11,578,958	13,033,906	14,092,978
平均単価	1,354	1,595	1,292	1,174	1,254	1,249

上段：数量=kg
 单位 中断：金額=円
 下段：単価=円

9月	10月	11月	12月	1月	2月	3月
130	55	87	204	41	38	61
161,111	74,477	121,068	310,609	59,832	55,577	95,148
1,239	1,354	1,392	1,523	1,459	1,463	1,560
						67
						59,843
						893
488	391	352	365	381	458	604
748,035	696,389	622,587	664,524	768,663	871,167	1,030,705
1,533	1,781	1,769	1,821	2,017	1,902	1,706
34	48	36	69	25	41	38
58,330	61,467	59,149	86,122	34,856	56,729	49,369
1,716	1,281	1,643	1,248	1,394	1,384	1,299
25	2	9	31	72		
23,838	11,016	29,160	22,470	50,544		
954	5,508	3,240	725	702		
234	450	50		88	40	30
100,440	324,000	29,970		30,748	11,880	13,770
429	720	599		349	297	459
4,410	4,504	4,609	4,804	4,543	4,829	6,015
4,481,690	4,621,980	4,488,927	4,533,217	4,718,911	4,808,320	5,972,745
1,016	1,026	974	944	1,039	996	993
4,252	4,125	4,155	4,329	5,171	5,310	5,736
4,033,350	4,093,086	4,014,136	4,211,715	4,875,039	5,015,860	5,346,437
949	992	966	973	943	945	932
3,191	3,392	3,429	3,573	4,337	4,360	5,081
2,818,871	3,149,897	3,072,853	3,274,710	3,844,170	3,969,265	4,452,836
883	929	896	917	886	910	876
4	4	20				
5,400	5,400	16,200				
1,350	1,350	810				
120	104	116	188	153	217	176
103,680	89,856	100,224	162,432	132,408	154,311	134,784
864	864	864	864	865	711	766
736	392	429	414	493	605	266
770,904	512,488	560,305	538,812	583,686	671,922	391,014
1,047	1,307	1,306	1,301	1,184	1,111	1,470
201	183	161	154	188	128	213
334,495	296,133	264,554	235,761	314,775	220,362	367,803
1,664	1,618	1,643	1,531	1,674	1,722	1,727
	2					
	8,856					
	4,428					
	48					
	30,456					
	635					
194	273	341	505	256	272	382
243,681	261,799	369,864	532,511	234,992	238,567	388,899
1,256	959	1,085	1,054	918	877	1,018
194	273	341	505	256	272	382
243,681	261,799	369,864	532,511	234,992	238,567	388,899
1,256	959	1,085	1,054	918	877	1,018
10,404	9,351	8,955	11,415	9,457	9,652	9,404
14,302,015	14,386,018	13,180,926	15,732,119	12,970,883	12,386,396	12,770,312
1,375	1,538	1,472	1,378	1,372	1,283	1,358

(3) 塩干・加工品

品目別・出荷地	計	4月	5月	6月	7月	8月
開干ほっけ	44,729	1,688	2,215	3,250	2,896	4,522
福島	73,931,954	4,140,517	3,806,977	4,443,773	5,212,826	6,400,865
	1,653	2,453	1,719	1,367	1,800	1,415
北海道	10 31,320 3,132					
青森	25 20,304 812		1 7,344 7,344		24 12,960 540	
宮城	5,960 6,786,791 1,139	346 453,812 1,312	569 575,035 1,011	968 893,009 923	647 636,578 984	338 400,246 1,184
茨城	16,871 27,623,566 1,637	1,522 2,537,742 1,667	1,660 2,714,921 1,635	1,675 2,602,541 1,554	1,425 2,303,867 1,617	1,576 2,534,696 1,608
千葉	45,775 46,201,849 1,009	3,440 4,163,111 1,210	4,320 4,250,028 984	3,647 3,280,382 899	5,175 4,608,475 891	4,524 4,486,631 992
東京	58 73,764 1,272					32 37,260 1,164
富山	79 212,024 2,684	14 43,545 3,110	10 21,772 2,177		5 11,923 2,385	
静岡	3,099 3,009,833 971	363 419,861 1,157	276 322,229 1,167	324 359,253 1,109	226 247,277 1,094	290 233,280 804
開干きちじ 合計 平均単価	8,056 17,464,257 2,168	462 1,116,562 2,417	414 1,036,151 2,503	381 886,771 2,327	491 1,307,879 2,664	1,019 2,413,405 2,368
福島	7,903 17,153,779 2,171	359 886,436 2,469	404 1,026,161 2,540	373 880,183 2,360	491 1,307,879 2,664	1,015 2,383,165 2,348
北海道	4 30,240 7,560					4 30,240 7,560
宮城	149 280,238 1,881	103 230,126 2,234	10 9,990 999	8 6,588 824		
開干さば 合計 平均単価	34,956 30,896,619 884	3,371 2,904,555 862	3,367 2,786,549 828	2,745 2,504,534 912	2,910 2,493,098 857	2,925 2,455,365 839
福島	2,969 4,711,684 1,587	337 488,499 1,450	287 454,129 1,582	202 353,287 1,749	203 342,264 1,686	261 381,558 1,462
青森	6 1,728 288					
宮城	1,062 928,150 874			171 149,161 872	125 105,486 844	148 121,500 821
茨城	28,157 22,360,914 794	2,877 2,219,950 772	2,860 2,111,164 738	2,131 1,684,178 790	2,381 1,837,061 772	2,277 1,686,720 741
千葉	1,643 1,813,872 1,104	108 142,448 1,319	145 155,674 1,074	133 148,150 1,114	153 160,591 1,050	139 161,007 1,158
東京	383 306,487 800					
石川	1 5,940 5,940			1 5,940 5,940		
静岡	650 606,762 933	49 53,658 1,095	75 65,582 874	63 53,658 852	48 47,696 994	59 53,658 909

上段：数量=kg
 单位 中断：金額=円
 下段：単価=円

9月	10月	11月	12月	1月	2月	3月
4,547	4,735	3,638	4,646	4,504	3,987	4,101
7,921,795	7,937,278	6,308,079	7,400,678	7,411,749	6,538,330	6,409,087
1,742	1,676	1,734	1,593	1,646	1,640	1,563
						10
						31,320
						3,132
93	434	846	765	283	283	388
105,234	590,908	1,072,984	949,965	362,527	294,483	452,010
1,132	1,362	1,268	1,242	1,281	1,041	1,165
1,273	1,191	1,291	1,639	1,168	1,242	1,209
2,080,200	2,184,743	2,073,865	2,504,542	2,005,078	2,039,722	2,041,649
1,634	1,834	1,606	1,528	1,717	1,642	1,689
4,143	2,761	2,976	4,196	3,189	3,708	3,696
3,917,787	3,395,702	3,543,910	4,641,580	2,900,059	3,177,938	3,836,246
946	1,230	1,191	1,106	909	857	1,038
24	2					
25,056	11,448					
1,044	5,724					
			25	25		
			67,392	67,392		
			2,696	2,696		
324	228	204	144	288	432	
251,943	265,939	182,088	167,962	224,078	335,923	
778	1,166	893	1,166	778	778	
301	509	377	2,395	716	310	681
764,698	1,070,121	933,233	4,495,208	1,551,488	694,691	1,194,050
2,541	2,102	2,475	1,877	2,167	2,241	1,753
301	509	377	2,394	716	310	654
764,698	1,070,121	933,233	4,495,208	1,551,488	694,691	1,160,516
2,541	2,102	2,475	1,878	2,167	2,241	1,774
			1			27
			0			33,534
			0			1,242
2,470	2,330	2,881	2,494	2,980	3,192	3,291
1,992,794	2,134,378	2,469,804	2,423,512	2,833,158	3,121,005	2,777,867
807	916	857	972	951	978	844
128	181	198	413	327	248	184
199,042	273,420	318,348	560,380	666,658	408,678	265,421
1,555	1,511	1,608	1,357	2,039	1,648	1,443
		6				
		1,728				
		288				
90	93	76	224	70	63	2
58,320	98,725	102,130	193,617	63,344	32,285	3,582
648	1,062	1,344	864	905	512	1,791
2,025	1,839	2,336	1,519	2,435	2,688	2,789
1,515,402	1,520,075	1,781,084	1,319,404	1,955,430	2,486,226	2,244,220
748	827	762	869	803	925	805
126	125	172	222	67	102	151
128,503	158,174	177,994	234,375	72,814	120,460	153,682
1,020	1,265	1,035	1,056	1,087	1,181	1,018
49	40	45	72	29	49	99
43,831	36,288	40,824	68,040	27,216	37,584	52,704
895	907	907	945	938	767	532
52	52	48	44	52	42	66
47,696	47,696	47,696	47,696	47,696	35,772	58,258
917	917	994	1,084	917	852	883

(3) 塩干・加工品

品目別・出荷地	計	4月	5月	6月	7月	8月
開干さば	4			4		
兵庫	15,120			15,120		
	3,780			3,780		
愛媛	81			40		41
	145,962			95,040		50,922
	1,802			2,376		1,242
身欠にしん	14,307	3,234	1,941	1,014	726	603
合計	13,356,266	2,831,485	1,846,713	931,047	718,529	571,121
平均単価	934	876	951	918	990	947
北海道	14,305	3,234	1,941	1,014	726	601
	13,347,518	2,831,485	1,846,713	931,047	718,529	562,373
	933	876	951	918	990	936
東京	2					2
	8,748					8,748
	4,374					4,374
煮干	74,483	5,505	5,543	6,014	9,780	9,977
合計	164,671,981	12,928,618	13,715,347	12,561,301	18,074,175	16,795,927
平均単価	2,211	2,349	2,474	2,089	1,848	1,683
福島	4,489	8	6	36	1,807	1,393
	9,957,698	4,596	3,447	121,693	3,188,653	2,537,180
	2,218	575	575	3,380	1,765	1,821
宮城	2,375	101	213	254	205	317
	14,695,946	879,553	1,227,404	1,500,572	1,264,026	1,703,390
	6,188	8,708	5,762	5,908	6,166	5,373
茨城	12,384	211	118	623	3,134	4,042
	20,613,692	798,725	537,462	697,119	4,334,082	5,179,147
	1,665	3,785	4,555	1,119	1,383	1,281
埼玉	3					3
	11,016					11,016
	3,672					3,672
千葉	2,687	506	319	99	264	90
	13,156,784	1,893,607	1,510,681	493,128	1,520,726	457,488
	4,896	3,742	4,736	4,981	5,760	5,083
東京	46,569	4,186	4,450	4,553	3,926	3,696
	87,080,734	7,622,372	8,945,077	8,415,330	6,474,642	5,664,787
	1,870	1,821	2,010	1,848	1,649	1,533
新潟	192	18	12	18	12	18
	445,824	41,796	27,864	41,796	27,864	41,472
	2,322	2,322	2,322	2,322	2,322	2,304
富山	5					
	11,664					
	2,333					
静岡	2,656	297	249	262	242	235
	8,946,957	1,067,234	965,862	832,269	811,228	821,078
	3,369	3,593	3,879	3,177	3,352	3,494
愛知	1,342	30	20	25	20	
	4,860,207	76,722	51,148	63,935	51,148	
	3,622	2,557	2,557	2,557	2,557	
兵庫	53	8	9	4	4	4
	121,822	20,217	20,044	10,195	10,022	10,022
	2,299	2,527	2,227	2,549	2,506	2,506
島根	20	3		5		2
	85,860	14,904		19,872		4,968
	4,293	4,968		3,974		2,484
広島	48	10			10	4
	217,080	43,416			43,416	25,920
	4,523	4,342			4,342	6,480
愛媛	195	19	17	15	12	17
	1,291,044	132,239	113,338	101,004	83,011	101,415
	6,621	6,960	6,667	6,734	6,918	5,966
福岡	1,465	108	130	120	144	156
	3,175,653	333,237	313,020	264,388	265,357	238,044
	2,168	3,086	2,408	2,203	1,843	1,526
みりん干	25,978	2,238	2,382	2,422	1,958	2,076
合計	38,473,149	3,239,079	3,659,190	3,704,135	3,040,387	3,209,707
平均単価	1,481	1,447	1,536	1,529	1,553	1,546

上段：数量=kg
 单位 中断：金額=円
 下段：単価=円

9月	10月	11月	12月	1月	2月	3月
562	685	728	2,515	515	715	1,069
474,395	724,404	715,828	2,410,409	498,740	649,054	984,541
844	1,058	983	958	968	908	921
562	685	728	2,515	515	715	1,069
474,395	724,404	715,828	2,410,409	498,740	649,054	984,541
844	1,058	983	958	968	908	921
6,844	5,745	5,574	5,115	4,996	4,848	4,542
14,029,232	13,727,502	12,593,395	12,018,949	11,604,711	13,648,098	12,974,726
2,050	2,389	2,259	2,350	2,323	2,815	2,857
813	140	17	95	39	111	24
961,550	1,025,362	121,176	522,243	309,985	1,095,042	66,771
1,183	7,324	7,128	5,497	7,948	9,865	2,782
238	413	168	111	95	161	99
1,429,551	1,999,238	1,155,396	730,763	912,787	1,120,711	772,555
6,007	4,841	6,877	6,583	9,608	6,961	7,804
2,311	856	511	353	53	107	65
5,187,079	2,045,856	475,474	683,100	154,440	255,798	265,410
2,245	2,390	930	1,935	2,914	2,391	4,083
103	79	272	244	203	291	217
405,335	355,417	1,535,079	1,295,567	843,946	1,433,505	1,412,305
3,935	4,499	5,644	5,310	4,157	4,926	6,508
3,081	3,867	4,267	3,789	4,291	3,355	3,108
5,084,426	7,191,782	8,325,219	7,250,606	8,405,052	6,601,639	7,099,802
1,650	1,860	1,951	1,914	1,959	1,968	2,284
12	12	18	30	12	18	12
27,864	27,864	41,796	69,984	27,864	41,796	27,864
2,322	2,322	2,322	2,333	2,322	2,322	2,322
			5			
			11,664			
			2,333			
184	218	189	248	135	198	199
591,773	683,076	560,474	781,635	471,028	585,464	775,836
3,216	3,133	2,965	3,152	3,489	2,957	3,899
		20	65	43	437	682
		47,001	152,754	187,704	2,094,473	2,135,322
		2,350	2,350	4,365	4,793	3,131
8	4		4	4		4
10,023	10,195		10,195	10,195		10,714
1,253	2,549		2,549	2,549		2,679
2	2	1	3			2
4,968	10,368	5,184	15,552			10,044
2,484	5,184	5,184	5,184			5,022
	16		8			
	43,416		60,912			
	2,714		7,614			
17	14	13	15	12	24	20
98,693	95,261	85,734	102,066	81,648	163,297	133,338
5,805	6,804	6,595	6,804	6,804	6,804	6,667
75	124	98	145	109	146	110
227,970	239,667	240,862	331,908	200,062	256,373	264,765
3,040	1,933	2,458	2,289	1,835	1,756	2,407
1,814	2,196	2,032	1,930	2,597	1,990	2,343
2,576,776	3,106,107	2,980,216	2,917,984	3,651,536	2,886,434	3,501,598
1,420	1,414	1,467	1,512	1,406	1,450	1,494

(3) 塩干・加工品

品目別・出荷地	計	4月	5月	6月	7月	8月
みりん干	25,444	2,176	2,347	2,362	1,914	2,045
福島	37,664,947	3,151,332	3,603,593	3,611,792	2,979,559	3,150,815
	1,480	1,448	1,535	1,529	1,557	1,541
宮城	23	15		1	1	1
	60,482	7,290		9,660	7,759	8,694
	2,630	486		9,660	7,759	8,694
茨城	511	47	35	59	43	30
	747,720	80,457	55,597	82,683	53,069	50,198
	1,463	1,712	1,588	1,401	1,234	1,673
するめ	36,773	2,435	1,402	1,900	1,603	2,729
合計	72,018,046	3,601,660	2,457,398	2,833,389	3,007,357	4,008,278
平均単価	1,958	1,479	1,753	1,491	1,876	1,469
福島	6,855	459	214	615	369	734
	14,136,144	627,383	413,284	1,057,429	688,795	1,219,354
	2,062	1,367	1,931	1,719	1,867	1,661
北海道	8,776	130	140	130	30	110
	18,529,550	282,312	304,020	274,968	65,448	225,720
	2,111	2,172	2,172	2,115	2,182	2,052
青森	5,805	577	446	502	443	722
	5,988,263	562,086	425,466	518,454	421,081	721,386
	1,032	974	954	1,033	951	999
岩手	1,140	148	96	46	104	72
	2,702,008	327,434	241,542	118,886	251,262	185,814
	2,370	2,212	2,516	2,584	2,416	2,581
宮城	2,099	211	154	125	124	176
	4,293,455	364,155	261,963	218,375	231,594	269,912
	2,045	1,726	1,701	1,747	1,868	1,534
茨城	1,863		14	29	113	355
	3,865,959		41,083	43,415	243,905	275,528
	2,075		2,935	1,497	2,158	776
千葉	5,438	281	221	80	312	301
	12,059,334	609,768	483,516	173,232	698,112	657,396
	2,218	2,170	2,188	2,165	2,238	2,184
東京	3,854	484	53	294	38	191
	6,742,310	350,892	133,704	222,134	38,988	90,828
	1,749	725	2,523	756	1,026	476
愛知	34	8	10	8	4	
	126,900	27,648	34,884	27,864	14,040	
	3,732	3,456	3,488	3,483	3,510	
大阪	459	57	14	21	46	60
	2,600,233	351,864	79,056	121,608	281,772	354,564
	5,665	6,173	5,647	5,791	6,125	5,909
兵庫	260				10	
	760,752				62,640	
	2,926				6,264	
福岡	190	80	40	50	10	8
	213,138	98,118	38,880	57,024	9,720	7,776
	1,122	1,226	972	1,140	972	972
その他干物	141,167	14,415	14,026	11,803	13,240	11,210
合計	155,757,773	14,498,545	15,586,007	12,739,550	14,696,021	12,596,361
平均単価	1,103	1,006	1,111	1,079	1,110	1,124
福島	36,279	4,663	4,136	2,905	3,834	3,147
	49,926,782	4,984,705	5,594,972	3,629,764	5,393,125	4,197,563
	1,376	1,069	1,353	1,249	1,407	1,334
北海道	2,371	217	225	193	137	135
	2,374,068	286,740	248,552	204,606	184,194	69,012
	1,001	1,321	1,105	1,060	1,344	511
青森	3,584	630	382	313	272	125
	3,098,680	470,126	299,551	224,037	314,596	192,197
	865	746	784	716	1,157	1,538
宮城	716	74	36	130	122	25
	2,341,086	189,438	197,027	250,354	222,888	150,748
	3,270	2,560	5,473	1,926	1,827	6,030
茨城	32,409	2,623	3,349	2,394	2,628	2,463
	36,721,948	2,843,416	3,740,890	3,099,926	2,997,536	2,820,868
	1,133	1,084	1,117	1,295	1,141	1,145

上段：数量=kg
 单位 中断：金額=円
 下段：単価=円

9月	10月	11月	12月	1月	2月	3月
1,774	2,162	2,001	1,899	2,546	1,955	2,263
2,523,298	3,064,349	2,927,173	2,859,896	3,582,379	2,837,448	3,373,313
1,422	1,417	1,463	1,506	1,407	1,451	1,491
1	1	1	1	1	0	0
6,790	7,706	2,910	2,901	3,862	970	1,940
6,790	7,706	2,910	2,901	3,862	0	0
39	33	30	30	50	35	80
46,688	34,052	50,133	55,187	65,295	48,016	126,345
1,197	1,032	1,671	1,840	1,306	1,372	1,579
2,558	3,961	4,705	11,037	1,501	1,359	1,583
4,727,534	8,650,552	9,393,787	24,977,656	2,733,311	2,466,415	3,160,709
1,848	2,184	1,997	2,263	1,821	1,815	1,997
490	650	747	1,598	587	202	190
801,888	1,411,857	1,211,508	4,985,826	951,734	402,579	364,507
1,637	2,172	1,622	3,120	1,621	1,993	1,918
416	1,320	2,022	4,048	70	150	210
871,668	2,891,782	4,364,280	8,335,348	152,928	337,284	423,792
2,095	2,191	2,158	2,059	2,185	2,249	2,018
613	444	490	680	191	378	319
810,756	452,866	415,302	643,290	194,184	358,236	465,156
1,323	1,020	848	946	1,017	948	1,458
48	178	80	137	101	52	78
123,606	369,846	184,680	334,044	236,520	128,304	200,070
2,575	2,078	2,309	2,438	2,342	2,467	2,565
149	141	194	217	97	203	308
288,262	631,077	430,253	684,333	176,083	317,249	420,199
1,935	4,476	2,218	3,154	1,815	1,563	1,364
30	428	51	767	13	40	23
59,614	1,128,242	123,890	1,794,753	35,120	74,128	46,281
1,987	2,636	2,429	2,340	2,702	1,853	2,012
241	412	402	2,314	212	264	398
539,136	899,208	903,042	5,134,212	475,578	587,466	898,668
2,237	2,183	2,246	2,219	2,243	2,225	2,258
550	210	620	1,130	220	54	10
1,140,696	430,380	1,437,480	2,362,500	415,260	93,528	25,920
2,074	2,049	2,319	2,091	1,888	1,732	2,592
2		2				
0		22,464				
0		11,232				
7	38	37	146	10	16	7
30,888	137,646	211,464	703,350	95,904	167,641	64,476
4,413	3,622	5,715	4,817	9,590	10,478	9,211
10	140	60				40
59,400	297,648	89,424				251,640
5,940	2,126	1,490				6,291
2						
1,620						
810						
9,808	10,255	10,421	12,175	10,840	10,947	12,027
9,780,353	11,028,566	11,389,397	18,009,778	11,248,092	11,335,218	12,849,885
997	1,075	1,093	1,479	1,038	1,035	1,068
2,043	2,618	2,618	3,601	2,372	2,186	2,156
2,497,840	3,206,368	3,681,864	7,607,685	3,124,086	3,091,202	2,917,608
1,223	1,225	1,406	2,113	1,317	1,414	1,353
45	330	319	534	102	12	122
23,004	176,580	238,734	641,736	125,334	32,400	143,176
511	535	748	1,202	1,229	2,700	1,174
478	180	266	316	319	61	242
268,014	229,220	262,420	273,523	199,952	95,387	269,657
561	1,273	987	866	627	1,564	1,114
19	29	30	15	36	105	95
135,891	148,059	167,415	136,312	153,684	318,230	271,040
7,152	5,105	5,581	9,087	4,269	3,031	2,853
2,330	2,487	2,025	2,544	2,771	3,125	3,670
2,465,207	3,022,378	2,411,421	3,326,335	3,188,007	3,219,653	3,586,311
1,058	1,215	1,191	1,308	1,150	1,030	977

(3) 塩干・加工品

品目別・出荷地	計	4月	5月	6月	7月	8月
その他干物	1,699	117	147	83	160	95
千葉	2,163,250	139,978	188,090	111,045	272,526	136,722
	1,273	1,196	1,280	1,338	1,703	1,439
東京	3,515	553	535	483	96	37
	4,194,041	835,191	744,292	708,372	142,713	39,161
	1,193	1,510	1,391	1,467	1,487	1,058
神奈川	24		8			6
	44,846		8,856			10,367
	1,869		1,107			1,728
石川	2			2		
	11,880			11,880		
	5,940			5,940		
福井	192	18	6	24	6	30
	274,752	25,758	8,586	34,344	8,586	42,930
	1,431	1,431	1,431	1,431	1,431	1,431
静岡	695	39	42	40	124	93
	2,593,269	172,260	225,288	179,334	502,470	340,443
	3,731	4,417	5,364	4,483	4,052	3,661
兵庫	24,128	2,319	2,041	1,969	2,664	2,141
	29,133,312	2,615,331	2,310,814	2,041,923	2,569,305	2,615,015
	1,207	1,128	1,132	1,037	964	1,221
鳥取	711			30	105	89
	1,085,671			46,786	163,566	117,419
	1,527			1,560	1,558	1,319
広島	180					
	160,380					
	891					
山口	34,077	3,119	3,094	3,164	2,996	2,744
	20,635,930	1,868,426	1,946,297	2,013,903	1,846,972	1,761,370
	606	599	629	637	616	642
愛媛	330	22	25	73	16	59
	773,982	44,496	72,792	183,276	47,304	79,866
	2,345	2,023	2,912	2,511	2,957	1,354
福岡	255	21			80	21
	223,896	22,680			30,240	22,680
	878	1,080			378	1,080
焼物 合計	26,942	2,777	2,284	2,159	2,733	2,547
平均単価	48,072,448	4,573,221	4,808,311	4,239,638	4,508,983	4,346,106
	1,784	1,647	2,105	1,964	1,650	1,706
福島	6,335	733	705	607	514	517
	13,829,143	1,583,540	1,525,247	1,326,930	1,118,035	1,128,191
	2,183	2,160	2,163	2,186	2,175	2,182
青森	2,232	81	112	30	413	98
	1,371,816	103,680	73,008	41,040	235,440	59,400
	615	1,280	652	1,368	570	606
宮城	9,071	1,379	741	711	695	1,120
	14,077,909	1,679,790	1,328,070	1,236,880	1,316,619	1,747,774
	1,552	1,218	1,792	1,740	1,894	1,561
茨城	419	32	89	30	21	18
	1,442,204	110,173	567,432	47,706	54,924	55,987
	3,442	3,443	6,376	1,590	2,615	3,110
千葉	2,996	225	237	277	286	270
	3,750,786	286,902	294,732	351,216	366,120	342,360
	1,252	1,275	1,244	1,268	1,280	1,268
東京	434				302	132
	170,880				148,068	22,812
	394				490	173
鳥取	15					
	26,676					
	1,778					
島根	9	8				1
	22,939	20,736				2,203
	2,549	2,592				2,203
岡山	12		12			
	46,656		46,656			
	3,888		3,888			

上段：数量=kg
 单位 中断：金額=円
 下段：単価=円

9月	10月	11月	12月	1月	2月	3月
56	34	45	241	101	221	399
57,250	51,321	76,224	214,022	87,797	303,830	524,445
1,022	1,509	1,694	888	869	1,375	1,314
522	625	86	119	86	190	183
304,430	408,845	114,669	145,756	166,364	277,204	307,044
583	654	1,333	1,225	1,934	1,459	1,678
			6			4
			15,795			9,828
			2,633			2,457
18	18	24	12	6	18	12
25,758	25,758	34,344	17,172	8,586	25,758	17,172
1,431	1,431	1,431	1,431	1,431	1,431	1,431
21	23	53	137	88	25	10
108,864	105,548	239,112	426,406	182,736	38,880	71,928
5,184	4,589	4,512	3,112	2,077	1,555	7,193
1,169	1,310	1,836	2,120	2,230	2,005	2,324
1,856,169	1,884,512	2,165,683	3,508,903	2,473,404	2,156,518	2,935,735
1,588	1,439	1,180	1,655	1,109	1,076	1,263
85	114	52	16	35	40	145
136,599	166,146	82,686	18,921	56,246	64,282	233,020
1,607	1,457	1,590	1,183	1,607	1,607	1,607
		180				
		160,380				
		891				
2,973	2,453	2,801	2,449	2,690	2,950	2,644
1,812,356	1,537,843	1,633,917	1,543,821	1,468,936	1,695,760	1,506,329
610	627	583	630	546	575	570
26	34	26	20	4	4	21
65,124	65,988	75,168	58,968	12,960	11,448	56,592
2,505	1,941	2,891	2,948	3,240	2,862	2,695
23		60	45		5	
23,847		45,360	74,423		4,666	
1,037		756	1,654		933	
2,122	1,876	2,329	1,836	2,081	1,857	2,341
3,647,327	3,588,924	3,825,482	3,054,833	3,688,808	3,572,727	4,218,088
1,719	1,913	1,643	1,664	1,773	1,924	1,802
473	441	478	408	495	451	513
1,026,460	971,042	1,106,178	890,900	1,077,776	955,041	1,119,803
2,170	2,202	2,314	2,184	2,177	2,118	2,183
61	9	604	200	350		274
43,200	9,720	332,640	108,000	189,000		176,688
708	1,080	551	540	540		645
946	697	504	623	517	555	583
1,268,900	1,030,627	838,213	880,169	896,392	880,409	974,066
1,341	1,479	1,663	1,413	1,734	1,586	1,671
12	8	33	21	9	88	58
23,147	54,432	79,134	74,779	31,428	212,166	130,896
1,929	6,804	2,398	3,561	3,492	2,411	2,257
240	229	229	239	192	258	314
306,666	293,976	295,056	256,770	246,402	311,796	398,790
1,278	1,284	1,288	1,074	1,283	1,209	1,270
				15		
				26,676		
				1,778		

(3) 塩干・加工品

品目別・出荷地	計	4月	5月	6月	7月	8月
焼物	8	8				
広島	9,720 1,215	9,720 1,215				
山口	36 36,180 1,005			30 30,780 1,026	6 5,400 900	
愛媛	16 44,928 2,808		4 11,664 2,916		4 10,800 2,700	
大分	5,359 13,242,611 2,471	311 778,680 2,504	384 961,502 2,504	474 1,205,086 2,542	492 1,253,577 2,548	391 987,379 2,525
揚物 合計 平均単価	414,796 399,989,923 964	31,761 30,645,997 965	31,160 30,626,785 983	33,264 32,613,847 980	27,855 27,786,713 998	29,042 28,896,644 995
福島	20,149 47,598,491 2,362	1,535 3,326,383 2,167	1,634 3,570,102 2,185	1,425 3,531,447 2,478	1,440 3,240,944 2,251	1,627 3,913,550 2,405
北海道	45 115,752 2,572	2 6,149 3,075	7 1,490 213	0 0 0	2 7,089 3,545	
青森	2 0 0				2 0 0	
宮城	169,038 121,123,765 717	12,013 8,834,671 735	10,767 8,028,047 746	11,651 8,583,341 737	9,765 7,110,495 728	10,062 7,513,417 747
秋田	8,267 3,182,832 385	700 270,308 386	668 257,900 386	707 274,936 389	620 241,304 389	644 250,134 388
山形	742 819,606 1,105	61 64,017 1,049	55 66,095 1,202	43 46,481 1,081	32 34,061 1,064	64 71,365 1,115
茨城	77,689 102,624,022 1,321	6,622 8,524,788 1,287	6,501 8,573,495 1,319	6,889 9,179,414 1,332	5,566 7,408,538 1,331	5,681 7,140,177 1,257
栃木	6,222 6,311,625 1,014	648 514,071 793	374 336,648 900	501 479,501 957	613 794,722 1,296	444 470,734 1,060
群馬	50 256,666 5,133	8 18,694 2,337	2 4,622 2,311	6 13,866 2,311	7 13,867 1,981	4 9,245 2,311
千葉	7,637 5,790,190 758	603 426,878 708	562 407,542 725	625 478,502 766	581 381,238 656	479 331,117 691
東京	600 1,555,735 2,593	2 3,888 1,944	38 327,597 8,621	14 100,698 7,193	140 197,216 1,409	50 105,041 2,101
神奈川	89 125,455 1,410					
新潟	110,152 86,898,967 789	8,151 6,611,412 811	9,597 7,442,237 775	10,594 8,407,638 794	8,138 6,533,147 803	8,981 7,030,541 783
福井	438 399,389 912	3 3,597 1,199				68 67,566 994
静岡	1,768 6,130,040 3,467	248 863,298 3,481	196 688,522 3,513	208 715,538 3,440	224 859,972 3,839	350 1,139,481 3,256
愛知	8,505 12,056,484 1,418	823 825,081 1,003	563 641,848 1,140	491 580,612 1,183	611 777,293 1,272	432 579,825 1,342
三重	69 103,037 1,493					12 14,904 1,242

上段：数量=kg
 单位 中断：金額=円
 下段：単価=円

9月	10月	11月	12月	1月	2月	3月
	4	4				
	11,664	10,800				
	2,916	2,700				
390	488	477	345	503	505	599
978,954	1,217,463	1,163,461	844,215	1,221,134	1,213,315	1,417,845
2,510	2,495	2,439	2,447	2,428	2,403	2,367
33,389	38,043	38,666	40,809	37,149	37,540	36,118
31,263,540	35,670,148	36,990,809	40,383,172	34,915,311	35,877,168	34,319,789
936	938	957	990	940	956	950
1,516	1,780	1,893	2,240	1,543	1,591	1,925
3,597,884	4,072,457	4,452,838	6,272,407	3,632,118	3,567,596	4,420,765
2,373	2,288	2,352	2,800	2,354	2,242	2,297
8	8	7	11			
20,866	23,912	23,457	32,789			
2,608	2,989	3,351	2,981			
14,335	17,803	17,764	17,540	17,909	16,737	12,692
9,828,514	12,400,387	12,500,846	12,442,122	12,523,613	11,928,001	9,430,311
686	697	704	709	699	713	743
618	689	737	673	657	752	802
235,478	263,814	280,086	264,296	253,137	286,583	304,856
381	383	380	393	385	381	380
56	62	60	72	78	79	80
53,543	68,427	66,156	82,251	88,387	88,558	90,265
956	1,104	1,103	1,142	1,133	1,121	1,128
6,389	6,420	6,539	6,863	6,336	6,636	7,247
8,384,085	8,632,551	8,587,807	8,839,823	8,612,601	9,077,618	9,663,125
1,312	1,345	1,313	1,288	1,359	1,368	1,333
446	527	517	677	364	412	699
448,761	444,402	395,379	945,856	301,680	497,216	682,655
1,006	843	765	1,397	829	1,207	977
1	3	2	12	2	3	
4,622	23,370	13,866	116,413	13,866	24,235	
4,622	7,790	6,933	9,701	6,933	8,078	
618	684	578	590	575	841	901
448,506	513,943	446,555	562,617	441,748	611,591	739,953
726	751	773	954	768	727	821
19	59	44	50	37	75	72
47,103	113,823	56,961	85,666	93,912	177,509	246,321
2,479	1,929	1,295	1,713	2,538	2,367	3,421
	13	54	3	9	1	9
	21,125	58,062	6,869	22,810	0	16,589
	1,625	1,075	2,290	2,534	0	1,843
8,450	8,836	8,911	10,139	8,210	9,171	10,974
6,573,513	7,167,104	7,449,334	7,870,641	6,724,346	7,353,697	7,735,357
778	811	836	776	819	802	705
40	78	62	52	57	48	30
33,694	65,835	53,102	54,691	55,015	40,617	25,272
842	844	856	1,052	965	846	842
120	118	77	121	41	39	26
472,861	384,207	285,259	322,769	145,213	168,381	84,539
3,941	3,256	3,705	2,668	3,542	4,317	3,252
460	610	1,103	1,035	1,030	800	547
673,005	973,658	1,867,026	1,555,077	1,539,855	1,318,649	724,555
1,463	1,596	1,693	1,502	1,495	1,648	1,325
			21	36		
			31,728	56,405		
			1,511	1,567		

(3) 塩干・加工品

品目別・出荷地	計	4月	5月	6月	7月	8月
揚物	290	40	40		50	29
滋賀	266,440	31,104	31,104		62,208	38,085
	919	778	778		1,244	1,313
兵庫	1,790				9	23
	2,177,222				7,465	19,073
	1,216				829	829
鳥取	6					
	8,294					
	1,382					
島根	7				1	
	16,330				0	
	2,333				0	
岡山	1					
	0					
	0					
広島	94					
	375,688					
	3,997					
山口	605	64	72	25	42	76
	1,495,339	151,112	166,791	63,503	106,009	187,529
	2,472	2,361	2,317	2,540	2,524	2,467
香川	6					
	28,013					
	4,669					
愛媛	61			61		
	136,080			136,080		
	2,231			2,231		
福岡	254	202	52			
	190,135	137,111	53,024			
	749	679	1,020			
長崎	220	36	32	24	12	16
	204,326	33,435	29,721	22,290	11,145	14,860
	929	929	929	929	929	929
かまぼこ	262,432	20,851	21,384	23,810	21,147	19,895
合計	240,913,735	17,535,504	17,609,105	19,726,697	17,537,871	16,967,154
平均単価	918	841	823	829	829	853
福島	69,627	4,257	3,910	3,819	3,372	3,323
	72,839,147	3,836,710	3,653,094	3,449,266	3,076,285	3,101,490
	1,046	901	934	903	912	933
北海道	616	30	10	45	40	205
	1,296,810	46,008	15,336	72,576	61,344	309,690
	2,105	1,534	1,534	1,613	1,534	1,511
宮城	104,786	8,322	8,278	8,942	7,909	7,066
	86,284,824	6,708,189	6,425,012	7,177,383	6,313,726	5,759,168
	823	806	776	803	798	815
山形	556	162	42	10	48	120
	530,712	154,224	37,584	9,720	46,656	113,400
	955	952	895	972	972	945
茨城	7,429	502	637	624	540	741
	2,497,708	151,468	207,487	220,796	176,771	224,983
	336	302	326	354	327	304
栃木	11					
	16,174					
	1,470					
埼玉	903	187	180	185	177	169
	631,958	130,872	125,970	129,471	123,872	118,274
	700	700	700	700	700	700
千葉	2,767	344	245	272	224	245
	3,363,611	407,979	297,258	376,436	249,052	282,136
	1,216	1,186	1,213	1,384	1,112	1,152
東京	1,913	110	110	100	110	100
	7,341,991	619,045	595,382	623,300	626,292	678,629
	3,838	5,628	5,413	6,233	5,694	6,786
神奈川	46,586	4,536	5,563	7,318	6,291	5,533
	36,042,677	3,209,905	3,967,784	5,262,876	4,535,572	3,976,607
	774	708	713	719	721	719

上段：数量=kg
 单位 中断：金額=円
 下段：単価=円

9月	10月	11月	12月	1月	2月	3月
1	40	20	30		40	
2,851	31,104	15,552	23,328		31,104	
2,851	778	778	778		778	
250	210	221	603	223	171	80
307,834	265,651	296,135	676,752	301,913	224,674	77,725
1,231	1,265	1,340	1,122	1,354	1,314	972
		6				
		8,294				
		1,382				
		6				
		16,330				
		2,722				
1						
0						
0						
6	6	9	30	15	19	9
22,939	22,939	33,696	112,320	55,879	94,219	33,696
3,823	3,823	3,744	3,744	3,725	4,959	3,744
35	73	40	35	18	112	13
88,906	159,149	69,208	73,612	41,927	354,933	32,660
2,540	2,180	1,730	2,103	2,329	3,169	2,512
				1	5	
				3,456	24,557	
				3,456	4,911	
20	24	16	12	8	8	12
18,575	22,290	14,860	11,145	7,430	7,430	11,145
929	929	929	929	929	929	929
17,998	16,894	16,760	40,379	17,469	21,441	24,404
15,324,245	14,621,125	14,235,467	57,187,807	14,832,294	16,752,038	18,584,428
851	865	849	1,416	849	781	762
3,651	4,523	5,350	21,537	5,229	4,864	5,792
3,209,610	3,752,966	4,392,969	31,245,428	4,310,608	4,108,562	4,702,159
879	830	821	1,451	824	845	812
40	30	40	50	66	20	40
61,344	46,008	61,344	76,680	454,464	30,672	61,344
1,534	1,534	1,534	1,534	6,886	1,534	1,534
7,736	7,007	7,205	10,463	7,695	12,051	12,112
6,130,793	6,081,577	5,987,185	13,023,724	6,014,042	8,375,232	8,288,793
793	868	831	1,245	782	695	684
34	48	24	36	22	8	2
33,048	46,656	23,328	34,992	21,384	7,776	1,944
972	972	972	972	972	972	972
679	675	531	795	590	488	627
230,579	235,639	188,210	296,028	187,272	173,221	205,254
340	349	354	372	317	355	327
		2	9			
		16,174	0			
		8,087	0			
5						
3,499						
700						
223	279	185	214	176	192	168
443,249	365,816	183,732	201,285	169,916	195,889	190,863
1,988	1,311	993	941	965	1,020	1,136
151	170	153	143	208	291	267
654,048	587,240	560,229	476,550	520,910	695,164	705,202
4,331	3,454	3,662	3,333	2,504	2,389	2,641
3,002	2,289	1,668	3,182	1,655	1,666	3,883
2,195,806	1,655,667	1,195,300	4,766,132	1,181,843	1,204,405	2,890,780
731	723	717	1,498	714	723	744

(3) 塩干・加工品

品目別・出荷地	計	4月	5月	6月	7月	8月
かまぼこ	21,488	2,068	1,940	2,005	1,947	1,904
新潟	22,567,570	1,795,623	1,661,060	1,718,359	1,716,808	1,759,940
	1,050	868	856	857	882	924
福井	184 202,046 1,098					
岐阜	44 222,176 5,049	4 22,744 5,686	5 26,502 5,300	5 26,632 5,326	3 15,811 5,270	7 32,100 4,586
静岡	86 140,400 1,633	8 10,800 1,350	8 10,800 1,350	32 67,500 2,109	2 2,700 1,350	8 10,800 1,350
愛知	2,723 2,881,874 1,058	206 220,147 1,069	276 287,583 1,042	205 205,546 1,003	250 258,336 1,033	280 292,032 1,043
兵庫	1,806 1,951,604 1,081	71 82,103 1,156	139 164,420 1,183	187 209,543 1,121	184 190,364 1,035	145 152,951 1,055
和歌山	230 481,658 2,094	5 8,100 1,620	5 9,396 1,879	25 48,600 1,944	25 54,432 2,177	20 50,544 2,527
広島	5 5,858 1,172					
山口	517 1,009,856 1,953	16 45,878 2,867	23 56,008 2,435	4 11,664 2,916	10 38,010 3,801	16 35,981 2,249
愛媛	145 587,801 4,054	13 68,429 5,264	13 68,429 5,264	32 117,029 3,657	15 51,840 3,456	13 68,429 5,264
福岡	10 17,280 1,728	10 17,280 1,728				
ちくわ	76,625	6,448	8,231	7,923	6,931	5,919
計	51,524,698	4,309,464	4,553,504	4,430,893	4,087,142	3,942,206
平均単価	672	668	553	559	590	666
福島	841 2,145,169 2,551	83 245,621 2,959	6 13,542 2,257	32 90,968 2,843	54 161,059 2,983	37 102,372 2,767
青森	9,879 9,577,293 969	812 788,744 971	848 823,866 972	810 796,390 983	824 803,128 975	708 682,472 964
宮城	38,495 15,893,835 413	3,479 1,430,213 411	5,403 1,938,407 359	5,275 1,816,214 344	4,813 1,828,764 380	3,489 1,495,336 429
茨城	860 650,160 756	25 18,900 756	13 9,828 756	12 9,072 756	10 7,560 756	21 15,876 756
東京	396 867,222 2,190	34 93,096 2,738	15 35,856 2,390	16 38,016 2,376	11 29,484 2,680	7 14,094 2,013
新潟	22,275 17,727,724 796	1,477 1,224,417 829	1,411 1,189,370 843	1,380 1,179,857 855	853 797,628 935	1,333 1,216,949 913
愛知	3,158 4,058,830 1,285	333 338,184 1,016	379 417,809 1,102	294 417,999 1,422	265 379,111 1,431	246 354,456 1,441
兵庫	710 596,360 840	194 162,184 836	156 124,826 800	104 82,377 792	101 80,408 796	78 60,651 778
福岡	11 8,105 737	11 8,105 737				
なると	25,866	1,261	1,399	999	1,259	1,281
計	26,122,151	1,284,154	1,226,452	895,856	1,020,496	1,030,979
平均単価	1,010	1,018	877	897	811	805

上段：数量=kg
 单位 中断：金額=円
 下段：単価=円

9月	10月	11月	12月	1月	2月	3月
1,990	1,399	1,026	3,216	1,556	1,419	1,018
1,800,694	1,308,109	1,010,190	5,984,180	1,566,244	1,356,313	890,050
905	935	985	1,861	1,007	956	874
		151	33			
		127,202	74,844			
		842	2,268			
3	4	2	5	2	2	2
12,589	18,404	10,498	23,653	10,498	10,498	12,247
4,196	4,601	5,249	4,731	5,249	5,249	6,124
6	10	4		4	2	2
8,100	13,500	5,400		5,400	2,700	2,700
1,350	1,350	1,350		1,350	1,350	1,350
233	220	163	470	10	195	215
250,474	235,872	182,002	500,040	11,232	208,073	230,537
1,075	1,072	1,117	1,064	1,123	1,067	1,072
214	207	227	78	140	111	103
209,216	196,760	210,834	163,382	171,597	104,971	95,463
978	951	929	2,095	1,226	946	927
15	20	15	35	15	15	35
29,160	38,880	34,992	73,872	29,160	36,482	68,040
1,944	1,944	2,333	2,111	1,944	2,432	1,944
						5
						5,858
						1,172
6	8	4	100	96	116	118
17,174	20,535	10,886	178,588	160,552	242,080	192,500
2,862	2,567	2,722	1,786	1,672	2,087	1,631
10	5	10	13	5	1	15
34,862	17,496	34,992	68,429	17,172	0	40,694
3,486	3,499	3,499	5,264	3,434	0	2,713
5,607	5,927	5,132	6,144	5,222	6,161	6,980
4,314,853	4,502,071	3,761,399	4,761,220	3,851,324	4,639,982	4,370,640
770	760	733	775	738	753	626
189	174	96	170			
457,858	414,570	227,895	431,284			
2,423	2,383	2,374	2,537			
824	916	816	896	780	800	845
799,630	888,148	780,838	868,967	752,070	773,192	819,848
970	970	957	970	964	966	970
2,786	2,276	2,159	1,653	1,745	1,936	3,481
1,152,483	1,121,127	1,097,971	854,539	902,145	935,758	1,320,878
414	493	509	517	517	483	379
71	122	130	150	156	102	48
53,676	92,232	98,280	113,400	117,936	77,112	36,288
756	756	756	756	756	756	756
0			2	80	184	47
810			4,514	180,702	373,070	97,580
0			2,257	2,259	2,028	2,076
1,553	2,232	1,766	2,990	2,232	2,766	2,282
1,588,047	1,687,814	1,314,451	2,147,538	1,625,072	2,025,048	1,731,533
1,023	756	744	718	728	732	759
180	195	153	283	217	372	241
259,239	282,628	225,116	340,978	256,551	455,024	331,735
1,440	1,449	1,471	1,205	1,182	1,223	1,376
4	12	12		12	1	36
3,110	15,552	16,848		16,848	778	32,778
778	1,296	1,404		1,404	778	911
1,118	1,475	1,283	12,031	1,475	1,167	1,118
978,316	1,274,467	1,088,261	13,632,046	1,481,016	1,019,536	1,190,572
875	864	848	1,133	1,004	874	1,065

(3) 塩干・加工品

品目別・出荷地	計	4月	5月	6月	7月	8月
なると 福島	15,535 12,264,188 789	699 467,375 669	645 548,910 851	531 351,270 662	554 373,388 674	640 432,972 677
岩手	1,404 1,429,044 1,018	160 164,850 1,030	146 150,077 1,028	102 105,107 1,030	116 118,908 1,025	148 153,058 1,034
宮城	1,684 1,484,495 882	46 146,604 3,187	275 76,074 277	62 31,228 504	319 141,587 444	224 81,078 362
茨城	156 143,967 923					
千葉	494 1,489,062 3,014					
東京	950 1,681,399 1,770	77 114,952 1,493	81 121,040 1,494	66 100,048 1,516	71 106,986 1,507	62 93,635 1,510
新潟	5,066 6,190,614 1,222	190 196,587 1,035	160 159,408 996	163 164,606 1,010	128 127,216 994	156 157,743 1,011
三重	428 555,336 1,298	72 93,312 1,296	81 105,624 1,304	65 84,240 1,296	58 75,168 1,296	41 53,136 1,296
福岡	149 884,046 5,933	17 100,474 5,910	11 65,319 5,938	10 59,357 5,936	13 77,243 5,942	10 59,357 5,936
その他練製品 合計 平均単価	689,345 532,511,256 772	55,192 41,842,266 758	54,997 39,984,544 727	55,567 40,194,812 723	53,361 39,121,087 733	57,348 40,374,990 704
福島	26,210 26,054,705 994	2,301 2,148,086 934	2,085 2,107,725 1,011	2,118 2,103,174 993	1,984 1,964,472 990	2,004 1,920,600 958
北海道	10,634 20,002,353 1,881	936 1,782,232 1,904	951 1,815,848 1,909	903 1,719,101 1,904	750 1,388,881 1,852	966 1,764,851 1,827
青森	150 147,312 982	20 20,304 1,015	15 15,228 1,015	5 5,076 1,015	35 35,532 1,015	35 30,780 879
岩手	4,032 5,767,633 1,430	370 424,510 1,147	479 939,052 1,960	352 436,212 1,239	343 590,501 1,722	416 997,359 2,397
宮城	207,692 165,188,641 795	15,765 11,986,802 760	16,730 11,333,636 677	16,771 11,112,549 663	15,576 10,815,624 694	16,988 10,651,062 627
秋田	111 56,643 510	1 1,011 1,011				
山形	9,348 5,379,444 575	729 431,101 591	687 416,586 606	704 434,755 618	700 434,865 621	731 451,215 617
茨城	171,361 65,639,750 383	13,783 5,355,863 389	14,688 5,623,157 383	14,574 5,423,532 372	14,659 5,362,205 366	15,595 5,883,862 377
栃木	1,224 2,148,007 1,755	49 91,661 1,871	45 72,687 1,615	35 70,542 2,015	59 129,388 2,193	48 67,912 1,415
群馬	8,981 8,085,035 900	485 434,266 895	242 258,111 1,067	234 259,191 1,108	226 262,535 1,162	678 626,604 924
埼玉	1,611 9,670,374 6,003	106 673,002 6,349	108 789,750 7,313	125 754,164 6,033	117 857,790 7,332	169 1,233,630 7,300
千葉	38,729 40,597,005 1,048	2,873 3,308,832 1,152	2,476 2,921,216 1,180	2,782 3,228,315 1,160	2,453 2,796,504 1,140	2,543 2,734,224 1,075

上段：数量=kg
 单位 中断：金額=円
 下段：単価=円

9月	10月	11月	12月	1月	2月	3月
638 430,272 674	785 536,598 684	807 545,540 676	7,692 6,864,854 892	1,004 675,302 673	799 541,134 677	741 496,573 670
152 156,559 1,030	250 246,176 985	96 96,035 1,000	90 91,369 1,015	66 67,199 1,018	36 36,937 1,026	42 42,769 1,018
63 20,294 322	48 10,847 226	8 30,262 3,783	639 946,521 1,481			
	20 20,989 1,049	35 31,384 897	30 27,192 906	26 23,580 907	45 40,822 907	
			494 1,489,062 3,014	0 0 0		
63 94,085 1,493	74 111,867 1,512	45 67,583 1,502	83 83,684 1,008	129 354,744 2,750	60 88,437 1,474	139 344,338 2,477
152 152,170 1,001	256 242,234 946	271 234,252 864	2,996 4,088,151 1,365	225 248,475 1,104	203 225,114 1,109	166 194,658 1,173
37 47,952 1,296	31 40,176 1,296	9 11,664 1,296		8 10,368 1,296	12 15,552 1,296	14 18,144 1,296
13 76,984 5,922	11 65,580 5,962	12 71,541 5,962	7 41,213 5,888	17 101,348 5,962	12 71,540 5,962	16 94,090 5,881
57,079 42,369,647 742	61,489 48,552,872 790	56,559 45,345,479 802	65,071 60,065,125 923	59,848 47,291,245 790	56,371 45,325,528 804	56,463 42,043,661 745
2,317 2,331,661 1,006	2,322 2,383,946 1,027	2,229 2,296,127 1,030	2,373 2,650,554 1,117	2,572 2,484,675 966	2,024 1,982,572 980	1,881 1,681,113 894
862 1,634,749 1,896	852 1,606,026 1,885	763 1,437,294 1,884	1,158 2,125,778 1,836	724 1,355,908 1,873	761 1,434,145 1,885	1,008 1,937,540 1,922
5 5,076 1,015	15 15,228 1,015					20 20,088 1,004
372 534,860 1,438	383 459,870 1,201	286 322,898 1,129	251 262,025 1,044	241 264,903 1,099	259 259,006 1,000	280 276,437 987
16,253 11,824,904 728	18,323 15,248,202 832	17,677 15,352,427 868	21,481 21,362,841 994	19,774 17,997,704 910	16,796 15,510,494 923	15,558 11,992,396 771
			10 6,143 614	11 7,697 700	40 18,816 470	49 22,976 469
886 438,070 494	679 404,579 596	562 332,834 592	554 361,778 653	620 365,310 589	841 461,214 548	1,655 847,137 512
13,330 5,142,260 386	13,986 5,323,907 381	12,909 4,943,786 383	14,966 6,020,632 402	14,081 5,299,481 376	14,016 5,469,226 390	14,774 5,791,839 392
50 82,557 1,651	149 250,551 1,682	125 246,095 1,969	426 687,151 1,613	47 66,886 1,423	80 138,057 1,726	111 244,520 2,203
980 853,086 870	1,064 926,687 871	1,045 913,741 874	618 598,946 969	831 726,374 874	1,322 1,159,038 877	1,256 1,066,456 849
137 947,970 6,919	181 954,720 5,275	103 708,210 6,876	136 946,350 6,958	198 655,344 3,310	124 491,454 3,963	107 657,990 6,149
4,106 3,722,725 907	3,824 3,950,323 1,033	3,935 3,710,229 943	3,684 3,813,540 1,035	3,491 3,614,654 1,035	3,427 3,451,500 1,007	3,135 3,344,943 1,067

(3) 塩干・加工品

品目別・出荷地	計	4月	5月	6月	7月	8月
その他練製品	14,759	1,307	1,028	1,354	1,269	1,277
東京	18,403,597	1,551,410	1,084,505	1,489,561	1,465,200	1,464,049
	1,247	1,187	1,055	1,100	1,155	1,146
神奈川	7,715	936	767	792	757	711
	13,568,170	1,475,182	1,317,454	1,339,351	1,253,494	1,171,737
	1,759	1,576	1,718	1,691	1,656	1,648
新潟	112,793	8,321	8,976	8,581	8,982	8,251
	89,248,997	6,358,211	6,619,578	6,584,544	6,561,464	5,887,055
	791	764	737	767	731	713
富山	25					
	62,520					
	2,501					
福井	48,772	5,054	3,586	3,871	2,937	4,679
	28,005,612	2,756,505	1,916,160	2,084,481	1,561,251	2,273,069
	574	545	534	538	532	486
山梨	8					
	48,600					
	6,075					
岐阜	4				4	
	7,582				7,582	
	1,896				1,896	
静岡	6,248	588	441	549	574	737
	11,174,616	1,073,896	815,135	927,498	1,154,949	1,344,204
	1,789	1,826	1,848	1,689	2,012	1,824
愛知	10,788	1,030	743	976	1,002	1,035
	9,482,638	915,035	688,351	871,962	771,110	945,155
	879	888	926	893	770	913
三重	2,641	128	403	361	378	88
	1,979,784	122,105	339,489	303,070	318,348	74,128
	750	954	842	840	842	842
滋賀	1,619	140	245	140	114	118
	803,773	72,058	104,389	63,936	50,112	83,084
	496	515	426	457	440	704
大阪	67	5	5	10	10	10
	636,768	47,520	47,520	95,040	95,040	95,040
	9,504	9,504	9,504	9,504	9,504	9,504
兵庫	589	12	32	92	56	70
	1,884,238	100,440	131,760	228,960	200,880	180,360
	3,199	8,370	4,118	2,489	3,587	2,577
鳥取	21	1	3	1	3	1
	427,287	20,347	61,041	20,347	61,041	20,347
	20,347	20,347	20,347	20,347	20,347	20,347
岡山	1	1				
	0	0				
	0	0				
広島	1,685	117	67	72	217	92
	4,018,929	222,966	149,877	160,704	516,348	218,295
	2,385	1,906	2,237	2,232	2,379	2,373
山口	998	72	137	129	125	82
	2,059,561	144,737	282,985	258,136	310,473	154,189
	2,064	2,010	2,066	2,001	2,484	1,880
香川	123	12	3	3	6	3
	208,014	21,384	5,346	5,346	10,692	5,346
	1,691	1,782	1,782	1,782	1,782	1,782
愛媛	168	26	12	29	13	21
	854,158	120,042	64,000	171,201	60,350	96,833
	5,084	4,617	5,333	5,903	4,642	4,611
福岡	198	24	43	4	12	
	864,950	182,758	63,958	44,064	84,456	
	4,368	7,615	1,487	11,016	7,038	
長崎	40					
	34,560					
	864					
佃煮・漬物	57,371	4,831	4,185	5,635	3,621	4,074
合計	67,174,076	6,285,647	5,355,685	6,515,586	4,525,054	5,244,854
平均単価	1,171	1,301	1,280	1,156	1,250	1,287

上段：数量=kg
 单位 中断：金額=円
 下段：単価=円

9月	10月	11月	12月	1月	2月	3月
1,348	1,215	1,072	1,259	1,074	1,131	1,425
1,457,912	1,486,306	1,337,570	2,588,169	1,270,501	1,427,764	1,780,650
1,082	1,223	1,248	2,056	1,183	1,262	1,250
523	519	481	620	353	530	726
993,689	948,457	897,072	1,140,525	712,241	1,027,923	1,291,045
1,900	1,827	1,865	1,840	2,018	1,939	1,778
9,253	10,133	9,386	11,442	10,232	9,723	9,513
7,086,650	8,162,767	7,555,011	11,894,132	7,969,313	7,846,989	6,723,283
766	806	805	1,040	779	807	707
20		5				
50,208		12,312				
2,510		2,462				
4,520	5,461	3,808	3,924	4,093	3,515	3,324
2,420,580	3,287,019	2,617,364	2,312,904	2,500,328	2,318,690	1,957,261
536	602	687	589	611	660	589
8						
48,600						
6,075						
545	492	547	587	438	389	361
1,100,575	833,512	806,279	1,030,756	775,737	689,387	622,688
2,019	1,694	1,474	1,756	1,771	1,772	1,725
727	963	807	1,025	584	939	957
619,122	860,428	686,914	992,281	480,720	791,844	859,716
852	893	851	968	823	843	898
287	397	323	55	173	34	14
218,071	218,376	207,186	52,566	100,020	15,474	10,951
760	550	641	956	578	455	782
289	88	154	76	85	160	10
176,825	45,723	57,024	33,961	29,613	70,632	16,416
612	520	370	447	348	441	1,642
	7		20			
	66,528		190,080			
	9,504		9,504			
48	79	77	80	25	8	10
131,760	258,120	241,558	180,360	74,520	69,120	86,400
2,745	3,267	3,137	2,255	2,981	8,640	8,640
1	1	2	3	2	2	1
20,347	20,347	40,694	61,041	40,694	40,694	20,347
20,347	20,347	20,347	20,347	20,347	20,347	20,347
121	159	166	231	100	150	193
337,041	378,745	386,242	509,138	239,150	412,015	488,408
2,785	2,382	2,327	2,204	2,392	2,747	2,531
82	69	64	22	72	82	62
152,981	154,911	120,243	41,033	158,838	154,208	126,827
1,866	2,245	1,879	1,865	2,206	1,881	2,046
6	9	12	42	12	9	6
10,692	16,038	21,481	63,575	21,384	16,038	10,692
1,782	1,782	1,790	1,514	1,782	1,782	1,782
2	11	12	15	5	4	18
15,660	51,062	56,570	79,812	27,410	19,980	91,238
7,830	4,642	4,714	5,321	5,482	4,995	5,069
1	68	9	13	10	5	9
11,016	205,934	38,318	59,054	51,840	49,248	74,304
11,016	3,028	4,258	4,543	5,184	9,850	8,256
	40					
	34,560					
	864					
4,756	5,790	4,031	8,961	3,334	3,991	4,162
4,611,760	5,364,073	4,900,587	10,947,426	3,588,219	4,604,920	5,230,265
970	926	1,216	1,222	1,076	1,154	1,257

(3) 塩干・加工品

品目別・出荷地	計	4月	5月	6月	7月	8月
佃煮・漬物	65		4	1		
福島	27,670		9,526	0		
	426		2,382	0		
北海道	98	24	24			12
	112,753	27,864	26,871			14,256
	1,151	1,161	1,120			1,188
青森	256	20	22	30	25	20
	946,304	49,768	99,536	74,652	84,502	99,536
	3,697	2,488	4,524	2,488	3,380	4,977
宮城	1,309	179	157	161	49	170
	2,526,536	366,004	249,915	252,719	128,316	306,756
	1,930	2,045	1,592	1,570	2,619	1,804
山形	1,540	212	145	210	110	135
	2,388,710	313,892	225,354	332,944	170,814	207,966
	1,551	1,481	1,554	1,585	1,553	1,540
茨城	1,571	3	4	1,401	121	1
	1,436,732	10,411	16,178	1,195,074	115,927	5,767
	915	3,470	4,045	853	958	5,767
栃木	27			14		11
	113,218			64,696		48,522
	4,193			4,621		4,411
群馬	4,535					
	424,980					
	94					
埼玉	155	15	15			20
	178,720	16,848	16,848			23,458
	1,153	1,123	1,123			1,173
千葉	1,886	44	68	111	122	112
	602,528	49,441	39,786	40,153	38,447	36,265
	319	1,124	585	362	315	324
東京	25,365	2,428	1,962	1,973	1,698	2,005
	30,690,557	2,908,706	2,378,816	2,348,732	2,136,071	2,405,209
	1,210	1,198	1,212	1,190	1,258	1,200
神奈川	199	20	23	17	16	28
	360,336	30,996	51,678	30,618	24,721	55,339
	1,811	1,550	2,247	1,801	1,545	1,976
新潟	2,775	170	160	126	115	127
	4,666,999	241,351	202,037	175,687	144,543	153,043
	1,682	1,420	1,263	1,394	1,257	1,205
石川	1,510	161	135	118	120	105
	3,141,399	298,319	258,445	232,244	227,945	214,078
	2,080	1,853	1,914	1,968	1,900	2,039
福井	2				2	
	4,320				4,320	
	2,160				2,160	
愛知	464	45	42	46	30	50
	491,832	49,680	45,684	50,436	29,484	50,112
	1,060	1,104	1,088	1,096	983	1,002
三重	1,430	152	130	138	97	124
	7,733,470	821,232	700,704	744,984	523,476	671,760
	5,408	5,403	5,390	5,398	5,397	5,417
兵庫	7,931	853	501	843	630	717
	6,421,969	680,421	434,226	660,678	501,617	588,795
	810	798	867	784	796	821
和歌山	12	6	6			
	32,400	16,200	16,200			
	2,700	2,700	2,700			
鳥取	3,962	400	262	350	335	311
	2,780,828	280,098	183,924	245,614	235,170	218,322
	702	700	702	702	702	702
岡山	650	39	60	96	72	36
	553,720	44,064	39,658	66,355	48,601	25,142
	852	1,130	661	691	675	698
広島	203		6		31	
	251,316		17,496		54,108	
	1,238		2,916		1,745	

上段：数量=kg
 单位 中断：金額=円
 下段：単価=円

9月	10月	11月	12月	1月	2月	3月
	60 18,144 302					
	12 14,256 1,188	12 14,904 1,242		12 14,256 1,188		2 346 173
18 49,768 2,765	35 87,094 2,488	20 49,768 2,488	28 136,862 4,888	10 49,768 4,977	8 37,326 4,666	20 127,724 6,386
55 142,765 2,596	42 110,235 2,625	131 220,536 1,683	180 390,353 2,169	25 63,071 2,523	121 176,612 1,460	39 119,254 3,058
127 202,696 1,596	177 274,820 1,553	124 192,970 1,556	84 130,184 1,550	40 63,094 1,577	62 99,404 1,603	114 174,572 1,531
	18 38,296 2,128	1 5,767 5,767	6 16,653 2,776		3 11,340 3,780	13 21,319 1,640
		2 0 0				
900 73,710 82	1,385 169,830 123		1,800 144,990 81	450 36,450 81		
20 23,458 1,173	20 24,106 1,205	20 23,458 1,173	30 33,696 1,123			15 16,848 1,123
152 46,946 309	164 51,709 315	190 48,923 257	257 68,342 266	181 51,903 287	216 58,557 271	269 72,056 268
1,941 2,266,831 1,168	2,084 2,388,157 1,146	1,984 2,296,110 1,157	3,763 5,256,194 1,397	1,380 1,605,146 1,163	1,977 2,153,582 1,089	2,170 2,547,003 1,174
12 17,496 1,458	21 36,223 1,725	19 32,400 1,705	9 20,169 2,241	12 17,496 1,458	7 14,985 2,141	15 28,215 1,881
195 225,038 1,154	194 222,464 1,147	125 219,699 1,758	1,178 2,512,524 2,133	95 136,112 1,433	138 169,140 1,226	152 265,361 1,746
97 198,072 2,042	126 261,425 2,075	128 263,218 2,056	174 491,228 2,823	79 180,446 2,284	136 262,915 1,933	131 253,064 1,932
43 44,712 1,040	35 40,284 1,151	33 34,884 1,057	60 58,860 981	30 38,556 1,285	20 19,656 983	30 29,484 983
88 478,462 5,437	98 534,384 5,453	102 552,744 5,419	115 623,916 5,425	124 667,440 5,383	128 689,904 5,390	134 724,464 5,406
597 446,212 747	765 622,900 814	581 478,461 824	887 710,596 801	390 298,037 764	593 508,907 858	574 491,119 856
381 267,462 702	362 254,124 702	349 244,998 702	261 183,514 703	250 175,500 702	328 230,256 702	373 261,846 702
48 32,660 680	76 76,982 1,013	102 83,917 823	49 62,209 1,270	9 24,494 2,722		63 49,638 788
52 55,296 1,063	38 41,472 1,091				76 82,944 1,091	

(3) 塩干・加工品

品目別・出荷地	計	4月	5月	6月	7月	8月
佃煮・漬物	1,426	60	459		48	90
香川	1,286,779	80,352	342,803		56,992	120,528
	902	1,339	747		1,187	1,339
切身もろみ	44,694	4,151	4,231	4,287	4,405	3,515
合計	54,060,700	5,446,749	5,305,536	4,850,262	5,315,687	4,394,016
平均単価	1,210	1,312	1,254	1,131	1,207	1,250
福島	14,518	1,229	1,109	1,183	1,131	894
	18,296,439	1,532,834	1,397,715	1,460,486	1,402,071	1,181,526
	1,260	1,247	1,260	1,235	1,240	1,322
北海道	170	10	20		30	18
	361,044	19,440	36,612		56,052	50,652
	2,124	1,944	1,831		1,868	2,814
青森	1,613	16	157	537	65	90
	734,487	22,032	88,344	259,632	28,080	58,320
	455	1,377	563	483	432	648
宮城	16,639	1,883	1,964	1,659	1,995	1,481
	22,383,043	2,691,864	2,683,566	2,096,771	2,748,269	2,065,290
	1,345	1,430	1,366	1,264	1,378	1,395
埼玉	3,336	255	253	369	393	308
	3,611,822	346,420	365,473	449,062	387,827	310,264
	1,083	1,359	1,445	1,217	987	1,007
千葉	352	36	36	28	28	32
	722,304	73,872	73,872	57,456	57,456	65,664
	2,052	2,052	2,052	2,052	2,052	2,052
東京	344	27	12	14	7	85
	769,316	69,012	33,696	39,312	19,656	115,560
	2,236	2,556	2,808	2,808	2,808	1,360
静岡	7,287	634	650	475	610	593
	6,637,221	613,515	577,658	454,495	505,814	521,036
	911	968	889	957	829	879
島根	7	7				
	18,144	18,144				
	2,592	2,592				
山口	428	54	30	22	146	14
	526,880	59,616	48,600	33,048	110,462	25,704
	1,231	1,104	1,620	1,502	757	1,836
切身粕	60,734	5,698	5,206	4,732	5,728	5,781
合計	73,711,252	7,167,771	6,280,873	5,971,246	6,518,508	6,873,307
平均単価	1,214	1,258	1,206	1,262	1,138	1,189
福島	81	24	22	8	9	4
	69,602	17,628	16,159	5,876	8,122	2,938
	859	735	735	735	902	735
青森	849	166	89	77	116	137
	1,334,189	261,468	101,304	166,644	99,252	223,020
	1,571	1,575	1,138	2,164	856	1,628
宮城	53,347	4,845	4,722	4,293	5,064	5,083
	63,581,028	5,862,566	5,603,160	5,223,950	5,725,874	5,869,025
	1,192	1,210	1,187	1,217	1,131	1,155
群馬	18	18				
	19,830	19,830				
	1,102	1,102				
埼玉	1,526	1	4	2	195	114
	1,212,622	4,320	6,480	5,292	143,208	83,722
	795	4,320	1,620	2,646	734	734
千葉	873	80	84	80	84	80
	1,789,344	164,160	172,368	164,160	172,368	164,160
	2,050	2,052	2,052	2,052	2,052	2,052
東京	1,217	176	142	24	38	122
	1,400,071	238,723	176,472	37,584	31,968	134,352
	1,150	1,356	1,243	1,566	841	1,101
石川	2,625	340	120	215	210	235
	4,117,932	549,180	185,490	335,124	328,644	390,420
	1,569	1,615	1,546	1,559	1,565	1,661
静岡	198	48	23	33	12	6
	186,634	49,896	19,440	32,616	9,072	5,670
	943	1,040	845	988	756	945

上段：数量=kg
 单位 中断：金額=円
 下段：単価=円

9月	10月	11月	12月	1月	2月	3月
30	78	108	80	247	178	48
40,176	97,168	137,830	107,136	166,450	89,392	47,952
1,339	1,246	1,276	1,339	674	502	999
3,396	3,401	3,078	2,619	3,483	3,706	4,422
4,194,583	4,238,954	3,826,315	3,275,408	4,069,748	4,234,088	4,909,354
1,235	1,246	1,243	1,251	1,168	1,142	1,110
1,262	1,418	1,323	893	1,378	1,194	1,504
1,651,130	1,773,615	1,717,612	1,131,372	1,703,799	1,486,705	1,857,574
1,308	1,251	1,298	1,267	1,236	1,245	1,235
10	20	20	4	10	4	24
19,440	37,260	35,640	16,416	19,440	16,416	53,676
1,944	1,863	1,782	4,104	1,944	4,104	2,237
85	204	144	152	55		108
45,360	80,266	43,546	52,056	24,192		32,659
534	393	302	342	440		302
1,087	905	810	1,032	1,107	1,249	1,467
1,487,284	1,385,799	1,178,378	1,422,140	1,402,649	1,536,378	1,684,655
1,368	1,531	1,455	1,378	1,267	1,230	1,148
410	310	266	141	283	121	227
425,834	369,458	270,994	195,112	236,973	87,772	166,633
1,039	1,192	1,019	1,384	837	725	734
24	32	24	20	32	36	24
49,248	65,664	49,248	41,040	65,664	73,872	49,248
2,052	2,052	2,052	2,052	2,052	2,052	2,052
20	17	13	25	12	13	99
53,244	47,736	35,856	68,904	33,858	37,584	214,898
2,662	2,808	2,758	2,756	2,822	2,891	2,171
490	469	438	334	584	1,070	940
448,355	450,026	458,321	318,992	539,109	958,641	791,259
915	960	1,046	955	923	896	842
8	26	40	18	22	19	29
14,688	29,130	36,720	29,376	44,064	36,720	58,752
1,836	1,120	918	1,632	2,003	1,933	2,026
4,868	4,771	5,095	4,686	4,536	4,533	5,100
5,765,733	5,933,021	5,797,485	5,998,231	5,460,194	5,723,997	6,220,886
1,184	1,244	1,138	1,280	1,204	1,263	1,220
	14					
	18,879					
	1,349					
35	68	48	63	8	26	16
53,741	115,538	38,880	189,000	11,772	38,189	35,381
1,535	1,699	810	3,000	1,472	1,469	2,211
4,217	4,219	4,482	3,862	4,070	3,993	4,497
4,935,240	5,151,261	5,037,520	4,753,228	4,896,466	5,040,399	5,482,339
1,170	1,221	1,124	1,231	1,203	1,262	1,219
160	141	195	171	213	135	195
118,330	133,035	139,925	181,635	156,428	99,145	141,102
740	944	718	1,062	734	734	724
64	68	68	52	68	72	73
131,328	139,536	139,536	106,704	139,536	147,744	147,744
2,052	2,052	2,052	2,052	2,052	2,052	2,024
160	51	88	147	37	109	123
179,874	58,062	119,082	161,136	42,822	103,950	116,046
1,124	1,138	1,353	1,096	1,157	954	943
220	200	200	385	130	185	185
335,880	307,260	309,312	600,858	203,580	282,690	289,494
1,527	1,536	1,547	1,561	1,566	1,528	1,565
12	10	14	6	10	13	11
11,340	9,450	13,230	5,670	9,590	11,880	8,780
945	945	945	945	959	914	798

(3) 塩干・加工品

品目別・出荷地	計	4月	5月	6月	7月	8月
切身みりん	94,004	8,543	8,371	7,404	6,937	7,791
合計	73,122,262	6,784,774	6,451,748	5,564,623	5,525,308	5,721,930
平均単価	778	794	771	752	796	734
福島	7,921 7,455,290 941	468 539,306 1,152	730 721,761 989	453 490,052 1,082	810 719,381 888	736 662,724 900
青森	4,305 1,642,896 382	111 52,521 473	72 33,567 466	451 191,581 425	181 83,916 464	1,301 510,849 393
宮城	15,928 11,604,164 729	2,018 1,336,454 662	2,515 1,818,350 723	2,051 1,449,677 707	1,483 1,132,215 763	1,318 955,813 725
茨城	38,746 24,656,533 636	2,029 1,401,856 691	2,916 1,619,897 556	2,489 1,281,015 515	2,800 1,632,910 583	2,735 1,588,681 581
千葉	5,181 3,063,423 591	1,832 771,599 421	720 416,734 579	443 271,258 612	264 168,483 638	256 175,956 687
東京	40 26,217 655	16 8,640 540				
静岡	14,926 16,579,626 1,111	1,414 1,904,386 1,347	831 1,156,118 1,391	906 1,173,310 1,295	806 1,102,376 1,368	804 1,088,379 1,354
山口	6,947 8,066,465 1,161	655 770,012 1,176	587 685,321 1,167	611 707,730 1,158	593 686,027 1,157	631 711,880 1,128
愛媛	10 27,648 2,765					10 27,648 2,765
切身しょうが	5,591	572	540	567	564	476
合計	6,070,461	668,532	645,310	633,879	601,233	583,307
平均単価	1,086	1,169	1,195	1,118	1,066	1,225
福島	2,546 2,194,733 862	224 193,759 865	219 188,964 863	215 184,947 860	225 193,760 861	199 172,374 866
青森	1,715 2,140,662 1,248	199 257,648 1,295	164 214,167 1,306	201 223,821 1,114	121 136,697 1,130	178 262,394 1,474
宮城	1,247 1,637,541 1,313	146 212,265 1,454	148 228,873 1,546	151 225,111 1,491	218 270,776 1,242	92 130,913 1,423
茨城	3 4,860 1,620	3 4,860 1,620				
東京	64 61,733 965					
愛知	16 30,932 1,933		9 13,306 1,478			7 17,626 2,518
その他切身	140,673	12,623	12,391	13,546	12,786	12,371
合計	155,228,203	14,239,953	13,504,186	15,075,860	14,115,778	15,448,338
平均単価	1,103	1,128	1,090	1,113	1,104	1,249
福島	22,046 30,581,857 1,387	2,200 2,389,738 1,086	2,491 3,075,992 1,235	2,321 4,016,107 1,730	2,135 2,562,411 1,200	2,107 4,136,665 1,963
北海道	417 1,269,972 3,045	46 171,180 3,721	64 152,388 2,381	87 201,636 2,318	57 124,686 2,187	34 127,494 3,750
青森	12,465 20,417,564 1,638	988 1,502,514 1,521	1,076 1,694,914 1,575	895 1,609,434 1,798	1,253 2,077,300 1,658	1,198 2,139,470 1,786
宮城	25,730 26,879,609 1,045	2,118 2,713,632 1,281	1,740 2,060,581 1,184	3,278 2,687,550 820	2,307 2,404,084 1,042	1,571 2,048,559 1,304

上段：数量=kg
 单位 中断：金額=円
 下段：単価=円

9月	10月	11月	12月	1月	2月	3月
7,141 5,846,734 819	7,504 5,578,155 743	8,373 6,269,626 749	6,608 5,850,915 885	7,945 6,138,839 773	9,006 6,834,251 759	8,381 6,555,359 782
574 536,830 935	447 463,701 1,037	593 538,646 908	813 766,702 943	626 558,878 893	932 801,544 860	739 655,765 887
225 97,491 433	121 62,953 520	1,113 339,521 305	228 86,540 380	21 14,796 705	218 77,533 356	263 91,628 348
1,134 862,832 761	949 778,875 821	921 662,077 719	508 380,117 748	995 759,064 763	941 700,011 744	1,095 768,679 702
3,008 1,969,617 655	4,096 2,044,975 499	3,659 2,493,639 682	3,123 2,487,914 797	3,901 2,484,887 637	3,912 2,863,647 732	4,078 2,787,495 684
242 177,523 734	204 150,792 739	246 184,733 751	251 188,458 751	275 204,982 745	254 192,279 757	194 160,626 828
			24 17,577 732			
1,334 1,484,787 1,113	1,130 1,420,767 1,257	1,355 1,476,366 1,090	1,172 1,349,358 1,151	1,566 1,458,651 931	2,165 1,540,166 711	1,443 1,424,962 987
624 717,654 1,150	557 656,092 1,178	486 574,644 1,182	489 574,249 1,174	561 657,581 1,172	584 659,071 1,129	569 666,204 1,171
389 394,328 1,014	382 402,139 1,053	353 331,648 940	456 505,733 1,109	374 385,613 1,031	400 424,979 1,062	518 493,760 953
199 171,856 864	200 171,857 859	190 163,044 858	199 171,856 864	232 200,110 863	229 197,518 863	215 184,688 859
121 131,642 1,088	115 154,577 1,344	100 95,079 951	181 241,851 1,336	78 110,111 1,412	76 120,480 1,585	181 192,195 1,062
59 75,062 1,272	67 75,705 1,130	63 73,525 1,167	66 76,258 1,155	64 75,392 1,178	95 106,981 1,126	78 86,680 1,111
10 15,768 1,577			10 15,768 1,577			44 30,197 686
10,056 11,063,067 1,100	10,116 10,830,910 1,071	10,331 11,137,537 1,078	11,403 12,975,930 1,138	12,550 12,545,572 1,000	11,223 12,649,744 1,127	11,277 11,641,328 1,032
1,516 2,063,032 1,361	1,624 1,784,643 1,099	1,280 1,720,230 1,344	1,504 1,775,452 1,180	1,549 1,960,860 1,266	1,512 2,786,618 1,843	1,807 2,310,109 1,278
24 48,060 2,003	18 54,108 3,006	26 91,908 3,535	33 118,368 3,587	15 90,072 6,005	3 21,168 7,056	10 68,904 6,890
839 1,490,482 1,776	1,061 1,621,829 1,529	888 1,480,313 1,667	1,130 1,934,870 1,712	808 1,493,798 1,849	1,039 1,595,140 1,535	1,290 1,777,500 1,378
1,232 1,594,042 1,294	2,241 2,201,981 983	1,780 1,952,796 1,097	2,058 2,727,460 1,325	3,391 2,706,864 798	2,034 2,067,144 1,016	1,980 1,714,916 866

(3) 塩干・加工品

品目別・出荷地	計	4月	5月	6月	7月	8月
その他切身	89	4			8	12
山形	568,296 6,385	25,488 6,372			49,248 6,156	78,840 6,570
茨城	66,414 58,994,928 888	6,108 5,904,328 967	5,666 5,096,137 899	5,804 5,237,112 902	5,552 4,995,002 900	6,103 5,206,763 853
埼玉	71 69,401 977				10 10,206 1,021	
千葉	10,237 13,007,092 1,271	942 1,270,355 1,349	865 927,575 1,072	807 939,631 1,164	1,213 1,619,051 1,335	967 1,328,780 1,374
東京	1,039 1,234,802 1,188	62 80,892 1,305	306 271,810 888	151 192,866 1,277	118 138,402 1,173	110 129,816 1,180
新潟	37 250,614 6,773	4 27,540 6,885	8 55,080 6,885		2 13,770 6,885	4 27,540 6,885
静岡	381 313,470 823	45 36,450 810	54 43,740 810	54 43,740 810	45 36,450 810	48 43,740 911
大阪	50 38,880 778			50 38,880 778		
山口	215 293,935 1,367	24 28,952 1,206	17 22,289 1,311	16 22,288 1,393	4 5,572 1,393	44 65,921 1,498
福岡	1,276 751,583 589	63 37,584 597	86 55,080 640	67 43,416 648	65 33,696 518	156 68,850 441
大分	206 556,200 2,700	19 51,300 2,700	18 48,600 2,700	16 43,200 2,700	17 45,900 2,700	17 45,900 2,700
生珍味 合計 平均単価	158,843 196,429,435 1,237	14,430 17,753,967 1,230	14,906 17,063,235 1,145	14,789 16,668,195 1,127	13,516 16,315,461 1,207	14,045 19,273,940 1,372
福島	10,282 14,646,036 1,424	744 950,674 1,278	895 1,196,279 1,337	984 1,184,712 1,204	747 1,028,719 1,377	893 1,204,764 1,349
北海道	3,903 6,356,060 1,629	212 521,726 2,461	350 394,632 1,128	268 342,230 1,277	311 484,243 1,557	194 481,399 2,481
青森	902 2,026,804 2,247	79 158,322 2,004	61 162,248 2,660	67 132,090 1,971	75 175,274 2,337	94 196,312 2,088
岩手	14 81,648 5,832	8 44,928 5,616				
宮城	30,850 37,766,797 1,224	2,821 3,974,127 1,409	3,169 4,136,534 1,305	2,650 3,171,207 1,197	2,707 3,387,526 1,251	2,610 4,684,716 1,795
山形	2 0 0					
茨城	5,446 10,528,659 1,933	540 1,069,999 1,981	484 907,740 1,875	444 880,805 1,984	505 949,385 1,880	593 1,094,051 1,845
群馬	56,479 31,615,740 560	5,791 3,122,455 539	6,515 3,822,656 587	6,295 3,645,927 579	4,983 2,890,401 580	4,882 2,819,042 577
埼玉	1,586 2,717,326 1,713	149 235,744 1,582	155 228,312 1,473	99 152,021 1,536	120 213,883 1,782	134 243,692 1,819
千葉	211 1,158,253 5,489	18 126,576 7,032	27 109,857 4,069	9 63,331 7,037	48 127,491 2,656	27 175,360 6,495

上段：数量=kg
 单位 中断：金額=円
 下段：単価=円

9月	10月	11月	12月	1月	2月	3月
8	8	4	32	4		9
51,840	51,840	25,920	207,360	25,920		51,840
6,480	6,480	6,480	6,480	6,480		5,760
5,487	4,392	5,130	5,133	6,090	5,782	5,167
4,684,051	4,037,296	4,425,949	4,394,052	5,450,192	5,093,709	4,470,337
854	919	863	856	895	881	865
48	1	10			2	
48,989	0	10,206			0	
1,021	0	1,021			0	
679	623	1,050	1,164	549	613	765
862,372	845,500	1,237,197	1,510,734	618,789	806,039	1,041,069
1,270	1,357	1,178	1,298	1,127	1,315	1,361
97	27	14	30	17	52	55
99,306	55,512	25,488	68,256	32,184	80,222	60,048
1,024	2,056	1,821	2,275	1,893	1,543	1,092
	6	2	2	2	4	3
	41,310	13,770	20,655	13,770	27,540	9,639
	6,885	6,885	10,328	6,885	6,885	3,213
18	27	9	18	18	27	18
14,580	21,870	7,290	14,580	14,580	21,870	14,580
810	810	810	810	810	810	810
23	28	15	14	6	10	14
30,389	35,317	20,866	20,867	8,943	14,905	17,626
1,321	1,261	1,391	1,491	1,491	1,491	1,259
72	42	106	274	77	125	143
40,824	31,104	79,704	153,576	64,800	81,389	61,560
567	741	752	560	842	651	430
13	18	17	11	24	20	16
35,100	48,600	45,900	29,700	64,800	54,000	43,200
2,700	2,700	2,700	2,700	2,700	2,700	2,700
12,198	11,508	12,801	14,261	9,387	12,559	14,443
15,167,778	15,754,082	15,819,464	22,189,986	11,209,813	13,808,022	15,405,492
1,243	1,369	1,236	1,556	1,194	1,099	1,067
805	874	805	1,076	779	849	831
1,144,923	1,435,313	1,277,839	1,981,708	994,535	1,210,836	1,035,734
1,422	1,642	1,587	1,842	1,277	1,426	1,246
86	183	1,052	451	162	255	379
244,469	395,894	540,658	1,137,337	343,666	497,038	972,768
2,843	2,163	514	2,522	2,121	1,949	2,567
120	99	78	86	37	61	45
240,732	225,072	193,558	176,515	108,626	140,227	117,828
2,006	2,273	2,482	2,053	2,936	2,299	2,618
		6				
		36,720				
		6,120				
2,120	2,295	2,728	3,324	1,989	2,101	2,336
2,858,250	2,966,283	2,983,739	4,340,348	1,851,260	1,544,282	1,868,525
1,348	1,292	1,094	1,306	931	735	800
		2				
		0				
		0				
303	493	450	429	443	310	452
603,104	925,817	910,343	808,877	860,166	637,092	881,280
1,990	1,878	2,023	1,885	1,942	2,055	1,950
4,575	3,645	3,043	2,342	2,960	5,008	6,440
2,625,991	2,096,743	1,758,318	1,368,348	1,666,945	2,538,047	3,260,867
574	575	578	584	563	507	506
132	133	140	165	56	128	175
238,248	208,224	256,219	358,560	132,797	214,877	234,749
1,805	1,566	1,830	2,173	2,371	1,679	1,341
8	8	12	20	9	19	6
67,392	66,355	100,051	167,443	39,096	79,445	35,856
8,424	8,294	8,338	8,372	4,344	4,181	5,976

(3) 塩干・加工品

品目別・出荷地	計	4月	5月	6月	7月	8月
生珍味	24,969	2,324	1,498	2,209	2,121	2,734
東京	45,225,798	3,985,121	2,821,577	3,807,154	3,468,567	4,713,149
	1,811	1,715	1,884	1,723	1,635	1,724
神奈川	5,149	621	466	452	422	441
	11,425,044	1,196,952	932,023	784,074	821,221	1,032,618
	2,219	1,927	2,000	1,735	1,946	2,342
新潟	9,934	626	658	662	747	755
	12,699,482	977,366	736,431	905,793	927,666	975,232
	1,278	1,561	1,119	1,368	1,242	1,292
富山	40	10	20	10		
	73,440	18,360	36,720	18,360		
	1,836	1,836	1,836	1,836		
山梨	1,273	110	35	113	123	87
	1,854,998	141,520	44,450	159,664	172,364	111,582
	1,457	1,287	1,270	1,413	1,401	1,283
静岡	108	36	7	16	2	10
	250,008	113,335	7,484	22,398	5,135	18,032
	2,315	3,148	1,069	1,400	2,568	1,803
愛知	27	3			12	3
	60,480	10,800			22,680	10,800
	2,240	3,600			1,890	3,600
三重	181	16	14	13	16	13
	3,250,692	285,768	254,988	231,336	294,840	231,336
	17,960	17,861	18,213	17,795	18,428	17,795
滋賀	22					
	11,023					
	501					
京都	40					
	57,499					
	1,437					
大阪	70					
	148,846					
	2,126					
兵庫	1,074	75	97	82	98	47
	2,181,596	187,057	184,056	160,944	196,886	124,438
	2,031	2,494	1,897	1,963	2,009	2,648
鳥取	605	63	69	23	33	51
	1,852,546	203,211	195,240	83,461	131,153	202,693
	3,062	3,226	2,830	3,629	3,974	3,974
広島	5					
	11,923					
	2,385					
山口	854	74	58	69	84	86
	2,443,294	220,838	160,229	184,010	240,668	245,916
	2,861	2,984	2,763	2,667	2,865	2,859
愛媛	20				8	
	46,872				28,080	
	2,344				3,510	
福岡	1,197	110	108	112	107	130
	2,388,787	209,088	256,046	250,798	243,022	250,560
	1,996	1,901	2,371	2,239	2,271	1,927
熊本	3,600		220	212	247	261
	5,549,784		475,733	487,880	506,257	458,248
	1,542		2,162	2,301	2,050	1,756
干珍味 合計	15,817	1,582	1,146	1,247	1,260	1,346
平均単価	38,248,387	3,995,902	2,812,684	2,896,922	3,130,263	3,254,178
	2,418	2,526	2,454	2,323	2,484	2,418
福島	221	11	31	12	4	48
	479,378	25,402	48,060	28,189	9,526	92,730
	2,169	2,309	1,550	2,349	2,382	1,932
北海道	601	11	9	15	25	4
	1,294,724	54,367	52,164	58,579	145,411	15,552
	2,154	4,942	5,796	3,905	5,816	3,888
青森	5,055	389	264	271	351	474
	12,685,251	1,186,380	734,670	753,084	910,764	1,054,296
	2,509	3,050	2,783	2,779	2,595	2,224

上段：数量=kg
 单位 中断：金額=円
 下段：単価=円

9月	10月	11月	12月	1月	2月	3月
2,064	1,457	2,268	3,545	1,228	2,063	1,458
3,612,747	3,302,052	3,922,227	6,636,819	2,547,957	3,801,875	2,606,553
1,750	2,266	1,729	1,872	2,075	1,843	1,788
392	461	364	466	242	340	482
858,847	1,078,299	907,311	1,379,956	535,800	811,448	1,086,495
2,191	2,339	2,493	2,961	2,214	2,387	2,254
888	1,020	963	1,363	736	670	846
1,149,037	1,255,722	988,934	1,744,466	757,313	884,702	1,396,820
1,294	1,231	1,027	1,280	1,029	1,320	1,651
106	108	103	214	94	65	115
136,076	138,798	201,352	391,501	120,656	83,461	153,574
1,284	1,285	1,955	1,829	1,284	1,284	1,335
5	5	8	7	2	5	5
11,373	5,444	29,010	12,653	2,722	9,008	13,414
2,275	1,089	3,626	1,808	1,361	1,802	2,683
	2	2	2	2	1	
	5,400	5,400	5,400	0	0	
	2,700	2,700	2,700	0	0	
15	18	14	18	11	13	20
272,160	312,984	258,552	322,056	190,512	235,872	360,288
18,144	17,388	18,468	17,892	17,319	18,144	18,014
				22		
				11,023		
				501		
		40				
		57,499				
		1,437				
	6	31	12		15	6
	11,664	62,014	23,328		41,472	10,368
	1,944	2,000	1,944		2,765	1,728
30	75	131	144	99	82	114
99,771	138,434	324,799	196,583	187,624	182,543	198,461
3,326	1,846	2,479	1,365	1,895	2,226	1,741
57	31	60	72	57	45	44
190,768	119,231	149,557	202,693	138,930	121,044	114,565
3,347	3,846	2,493	2,815	2,437	2,690	2,604
	5					
	11,923					
	2,385					
70	124	78	98	35	28	50
190,965	360,029	241,812	284,245	84,866	75,816	153,900
2,728	2,903	3,100	2,900	2,425	2,708	3,078
					1	11
					0	18,792
					0	1,708
80	81	85	94	118	89	83
148,284	167,517	161,460	193,041	213,591	146,772	148,608
1,854	2,068	1,900	2,054	1,810	1,649	1,790
342	385	338	333	306	411	545
474,641	526,884	452,092	458,109	421,728	552,165	736,047
1,388	1,369	1,338	1,376	1,378	1,343	1,351
1,168	1,725	1,453	1,859	882	936	1,213
3,163,020	4,182,533	3,641,054	4,195,337	2,163,783	2,125,578	2,687,133
2,708	2,425	2,506	2,257	2,453	2,271	2,215
8	4	15	22	20	21	25
19,052	19,052	38,103	48,796	43,352	48,795	58,321
2,382	4,763	2,540	2,218	2,168	2,324	2,333
167	123	217	13		13	4
271,274	207,619	332,683	75,168		55,015	26,892
1,624	1,688	1,533	5,782		4,232	6,723
365	653	490	756	311	239	492
1,121,553	1,572,399	1,284,130	1,559,564	842,972	572,605	1,092,834
3,073	2,408	2,621	2,063	2,711	2,396	2,221

(3) 塩干・加工品

品目別・出荷地	計	4月	5月	6月	7月	8月
干珍味	1,823	204	139	191	123	107
宮城	4,407,949	436,660	274,322	366,676	310,205	374,775
	2,418	2,140	1,974	1,920	2,522	3,503
山形	92	8	4	4	8	8
	385,103	33,113	16,783	16,783	33,113	33,566
	4,186	4,139	4,196	4,196	4,139	4,196
茨城	229	29	32	4	20	36
	314,064	38,664	44,064	5,508	27,540	49,572
	1,371	1,333	1,377	1,377	1,377	1,377
千葉	20	10				10
	143,640	73,440				70,200
	7,182	7,344				7,020
東京	1,949	150	113	127	165	114
	2,895,598	214,712	164,478	134,991	199,835	161,236
	1,486	1,431	1,456	1,063	1,211	1,414
神奈川	2					
	5,265					
	2,633					
新潟	685	110	110	102	69	56
	1,414,639	130,032	145,152	171,504	127,656	124,848
	2,065	1,182	1,320	1,681	1,850	2,229
石川	479	60	32	50	43	46
	742,111	140,270	61,518	92,988	86,357	73,397
	1,549	2,338	1,922	1,860	2,008	1,596
福井	177	17	15	19	24	13
	441,504	46,440	37,800	42,120	62,640	33,480
	2,494	2,732	2,520	2,217	2,610	2,575
静岡	1,167	99	96	87	108	81
	4,499,385	372,060	329,184	299,059	423,004	285,120
	3,856	3,758	3,429	3,437	3,917	3,520
愛知	1,494	220	215	168	159	220
	4,275,508	705,974	614,520	500,107	429,399	617,674
	2,862	3,209	2,858	2,977	2,701	2,808
大阪	19			1		
	74,390			15,552		
	3,915			15,552		
兵庫	337	101	10	11	7	4
	1,450,492	236,574	122,288	68,644	87,577	67,608
	4,304	2,342	12,229	6,240	12,511	16,902
島根	749	82	70	101	56	69
	1,705,234	199,260	156,492	240,646	127,116	144,828
	2,277	2,430	2,236	2,383	2,270	2,099
岡山	58			8	10	4
	181,656			21,708	30,672	12,312
	3,132			2,714	3,067	3,078
広島	398	23	2	36	88	12
	651,489	41,904	5,400	54,000	119,448	16,200
	1,637	1,822	2,700	1,500	1,357	1,350
山口	21	1				
	20,552	6,512				
	979	6,512				
福岡	39	35	4			
	33,575	27,786	5,789			
	861	794	1,447			
熊本	202	22		40		40
	146,880	26,352		26,784		26,784
	727	1,198		670		670
たこ類	8,361	400	377	379	390	442
合計	15,424,817	388,368	1,545,119	423,144	478,116	551,966
平均単価	1,845	971	4,098	1,116	1,226	1,249
福島	3,899	362	316	300	279	271
	6,934,157	333,936	1,460,879	311,904	327,996	315,576
	1,778	922	4,623	1,040	1,176	1,164
青森	2,262					
	4,046,328					
	1,789					

単位 上段：数量=kg
 中断：金額=円
 下段：単価=円

9月	10月	11月	12月	1月	2月	3月
130 339,354 2,610	197 538,952 2,736	154 459,379 2,983	239 491,302 2,056	87 248,592 2,857	152 296,969 1,954	100 270,763 2,708
8 33,566 4,196	4 16,783 4,196	12 50,349 4,196	12 50,349 4,196	8 33,566 4,196	8 33,566 4,196	8 33,566 4,196
28 38,556 1,377	8 11,016 1,377	8 11,016 1,377	8 11,016 1,377	36 49,572 1,377	20 27,540 1,377	
38 62,316 1,640	29 72,101 2,486	143 297,477 2,080	318 638,456 2,008	186 211,912 1,139	237 329,526 1,390	329 408,558 1,242
		2 5,265 2,633				
26 96,768 3,722	45 129,384 2,875	27 85,320 3,160	46 150,876 3,280	15 48,600 3,240	30 83,160 2,772	49 121,339 2,476
29 36,807 1,269	96 107,266 1,117	8 15,552 1,944	64 60,824 950	32 30,542 954	17 32,702 1,924	2 3,888 1,944
5 16,200 3,240	24 58,320 2,430	12 29,160 2,430	24 58,320 2,430	5 16,200 3,240	12 27,864 2,322	7 12,960 1,851
104 422,658 4,064	148 586,116 3,960	123 517,374 4,206	103 339,066 3,292	50 225,126 4,503	82 332,554 4,056	86 368,064 4,280
134 375,948 2,806	120 344,034 2,867	64 158,112 2,471	102 253,584 2,486	48 152,064 3,168	26 61,020 2,347	18 63,072 3,504
2 31,622 15,811	2 0 0	12 10,368 864	2 16,848 8,424			
44 115,690 2,629	58 165,305 2,850	79 185,792 2,352	9 156,642 17,405	7 126,598 18,085	3 43,470 14,490	4 74,304 18,576
45 104,004 2,311	90 187,272 2,081	47 103,032 2,192	63 150,984 2,397	34 63,504 1,868	61 142,236 2,332	31 85,860 2,770
19 50,652 2,666		2 6,156 3,078	11 52,488 4,772		2 6,156 3,078	2 1,512 756
16 27,000 1,688	84 140,130 1,668	38 51,786 1,363	47 67,662 1,440	23 57,791 2,513	13 32,400 2,492	16 37,768 2,361
						20 14,040 702
	40 26,784 670		20 13,392 670	20 13,392 670		20 13,392 670
377 491,778 1,304	251 319,702 1,274	229 326,236 1,425	4,863 10,020,847 2,061	145 198,072 1,366	243 337,122 1,387	265 344,347 1,299
221 278,910 1,262	217 271,102 1,249	157 204,304 1,301	1,284 2,797,005 2,178	115 149,796 1,303	191 250,722 1,313	186 232,027 1,247
	1 0 0	30 31,860 1,062	2,221 3,996,108 1,799		10 18,360 1,836	

(3) 塩干・加工品

品目別・出荷地	計	4月	5月	6月	7月	8月
たこ類	1,181					
宮城	2,830,877					
	2,397					
茨城	127	2		1	17	
	220,374	3,888		1,728	12,528	
	1,735	1,944		1,728	737	
千葉	36					
	69,984					
	1,944					
東京	832	36	61	78	94	171
	1,257,757	50,544	84,240	109,512	137,592	236,390
	1,512	1,404	1,381	1,404	1,464	1,382
広島	24					
	65,340					
	2,723					
塩から	85,889	7,400	6,338	6,722	8,797	7,392
合計	92,807,438	8,155,940	6,911,878	7,459,746	7,957,809	8,382,074
平均単価	1,081	1,102	1,091	1,110	905	1,134
福島	346	40		40		
	118,962	10,800		17,280		
	344	270		432		
北海道	5,027	489	422	629	398	506
	7,392,311	698,304	624,625	801,337	525,092	756,321
	1,471	1,428	1,480	1,274	1,319	1,495
青森	13,451	1,309	1,106	1,116	1,275	1,021
	16,459,955	1,540,183	1,354,016	1,358,681	1,484,089	1,217,228
	1,224	1,177	1,224	1,217	1,164	1,192
岩手	337	24	14	16	48	22
	2,297,808	158,976	116,640	117,504	305,856	176,256
	6,818	6,624	8,331	7,344	6,372	8,012
宮城	54,552	4,476	3,907	3,923	6,024	4,614
	51,298,552	4,426,320	3,680,764	3,788,263	4,314,477	4,691,840
	940	989	942	966	716	1,017
茨城	54	5	10	5	25	
	134,914	11,340	22,491	11,340	56,889	
	2,498	2,268	2,249	2,268	2,276	
東京	5,324	516	385	434	404	478
	5,611,870	524,569	402,018	434,914	435,678	497,202
	1,054	1,017	1,044	1,002	1,078	1,040
神奈川	2,566	234	176	184	261	280
	4,520,945	430,692	341,879	358,785	461,724	491,328
	1,762	1,841	1,942	1,950	1,769	1,755
新潟	391	16	8	37	10	44
	603,980	32,832	16,416	201,572	20,952	44,064
	1,545	2,052	2,052	5,448	2,095	1,001
静岡	3,357	286	295	304	281	408
	3,724,940	310,519	318,814	331,190	303,717	459,364
	1,110	1,086	1,081	1,089	1,081	1,126
愛知	56				56	
	15,120				15,120	
	270				270	
滋賀	177			24		
	109,373			16,070		
	618			670		
兵庫	154	5	15	10	15	15
	349,710	11,405	34,215	22,810	34,215	34,215
	2,271	2,281	2,281	2,281	2,281	2,281
広島	90					
	130,248					
	1,447					
山口	3					
	24,494					
	8,165					
愛媛	4					4
	14,256					14,256
	3,564					3,564

上段：数量=kg
 单位 中断：金額=円
 下段：単価=円

9月	10月	11月	12月	1月	2月	3月
	3		1,178			
	0		2,830,877			
	0		2,403			
			52			55
			128,790			73,440
			2,477			1,335
			36			
			69,984			
			1,944			
156	30	30	86	24	42	24
212,868	48,600	48,600	183,611	38,880	68,040	38,880
1,365	1,620	1,620	2,135	1,620	1,620	1,620
		12	6	6		
		41,472	14,472	9,396		
		3,456	2,412	1,566		
7,013	7,035	6,885	8,569	5,888	6,262	7,588
7,400,575	7,846,476	7,445,288	9,917,912	6,173,408	6,789,197	8,367,135
1,055	1,115	1,081	1,157	1,048	1,084	1,103
87			40		115	24
32,832			16,740		31,590	9,720
377			419		275	405
323	283	319	471	236	281	670
516,300	451,373	460,896	730,078	386,226	482,349	959,410
1,598	1,595	1,445	1,550	1,637	1,717	1,432
890	1,115	1,114	1,432	942	877	1,254
1,173,055	1,413,355	1,380,739	1,541,636	1,252,130	1,179,080	1,565,763
1,318	1,268	1,239	1,077	1,329	1,344	1,249
32	35	32	74	16	8	16
58,752	264,384	242,352	575,424	117,504	58,752	105,408
1,836	7,554	7,574	7,776	7,344	7,344	6,588
4,607	4,582	4,425	5,271	3,961	4,046	4,716
4,237,881	4,457,033	4,156,490	5,522,318	3,546,345	3,914,922	4,561,899
920	973	939	1,048	895	968	967
9						
32,854						
3,650						
478	368	513	546	349	425	428
510,873	414,358	543,949	579,629	330,670	456,144	481,866
1,069	1,126	1,060	1,062	947	1,073	1,126
229	218	210	348	116	144	166
383,111	380,279	354,013	515,099	238,321	261,567	304,147
1,673	1,744	1,686	1,480	2,054	1,816	1,832
44	44	44	22	33	44	45
44,928	44,928	44,928	22,464	33,696	44,928	52,272
1,021	1,021	1,021	1,021	1,021	1,021	1,162
269	326	223	311	203	218	233
303,846	362,294	250,516	349,594	226,409	245,785	262,892
1,130	1,111	1,123	1,124	1,115	1,127	1,128
	44		40	17	34	18
	12,852		34,560	7,892	32,950	5,049
	292		864	464	969	281
15	20	5	14	15	10	15
34,215	45,620	11,405	30,370	34,215	22,810	34,215
2,281	2,281	2,281	2,169	2,281	2,281	2,281
30					60	
71,928					58,320	
2,398					972	
						3
						24,494
						8,165

(3) 塩干・加工品

品目別・出荷地	計	4月	5月	6月	7月	8月
昆布・わかめ	193,206	13,599	9,591	10,282	10,969	10,699
合計	93,966,732	8,074,906	6,757,923	6,824,577	6,432,656	6,845,154
平均単価	486	594	705	664	586	640
福島	20,433 22,834,859 1,118	1,959 2,036,399 1,040	1,491 1,660,095 1,113	1,746 1,956,096 1,120	1,504 1,702,312 1,132	1,897 1,860,510 981
北海道	2,693 7,011,632 2,604	161 379,490 2,357	172 465,739 2,708	157 367,330 2,340	132 286,038 2,167	201 531,987 2,647
青森	644 1,302,111 2,022	53 94,770 1,788	37 74,790 2,021	41 81,756 1,994	70 148,455 2,121	88 172,775 1,963
宮城	44,256 29,054,412 657	4,342 2,620,642 604	4,151 2,627,295 633	3,916 2,252,321 575	3,947 2,262,566 573	3,727 2,494,694 669
栃木	18 49,572 2,754	1 2,808 2,808		3 8,424 2,808	3 8,424 2,808	2 5,616 2,808
群馬	116,696 14,581,721 125	6,374 1,533,868 241	2,764 757,214 274	3,796 906,216 239	4,836 1,053,993 218	4,370 908,344 208
埼玉	563 641,124 1,139	81 82,643 1,020	61 82,427 1,351	95 78,344 825	68 69,014 1,015	30 39,227 1,308
東京	3,196 9,017,724 2,822	198 440,748 2,226	150 318,816 2,125	182 404,892 2,225	104 237,470 2,283	109 282,313 2,590
新潟	172 471,873 2,743	14 47,855 3,418	12 27,896 2,325	11 26,892 2,445	15 17,010 1,134	14 44,712 3,194
富山	88 428,328 4,867	3 14,256 4,752		3 14,256 4,752	3 14,256 4,752	
石川	126 315,468 2,504	12 30,105 2,509	12 29,781 2,482	10 24,786 2,479	10 25,110 2,511	10 25,434 2,543
福井	36 129,600 3,600			5 19,440 3,888	6 12,960 2,160	
静岡	630 979,074 1,554	67 85,536 1,277	60 99,792 1,663	60 88,128 1,469	43 67,068 1,560	62 72,576 1,171
愛知	1,340 775,014 578	92 92,816 1,009	508 156,212 308	86 65,114 757	62 35,392 571	58 46,732 806
三重	403 1,543,401 3,830	41 138,159 3,370	39 115,020 2,949	26 129,600 4,985	34 160,920 4,733	5 34,236 6,847
滋賀	9 21,168 2,352					
兵庫	1,833 4,709,233 2,569	172 442,843 2,575	134 342,846 2,559	145 400,982 2,765	121 311,818 2,577	120 316,278 2,636
広島	47 81,864 1,742	9 19,440 2,160			8 13,824 1,728	6 9,720 1,620
愛媛	3 6,026 2,009				3 6,026 2,009	
熊本	20 12,528 626	20 12,528 626				
ハム・ソーセージ	235	12	15	42	40	17
合計	293,260	10,886	24,105	49,896	56,937	25,898
平均単価	1,248	907	1,607	1,188	1,423	1,523

上段：数量=kg
 单位 中断：金額=円
 下段：単価=円

9月	10月	11月	12月	1月	2月	3月
8,651 6,434,449 744	8,956 8,478,290 947	11,288 8,432,336 747	12,796 16,967,575 1,326	5,739 5,298,825 923	6,242 5,865,629 940	84,394 7,554,412 90
1,843 1,863,648 1,011	1,704 2,011,224 1,180	1,872 1,941,273 1,037	1,704 2,185,963 1,283	1,536 1,901,858 1,238	1,422 1,791,747 1,260	1,755 1,923,734 1,096
160 380,895 2,381	312 740,826 2,374	298 732,413 2,458	621 1,873,725 3,017	128 363,690 2,841	122 342,144 2,804	229 547,355 2,390
58 119,855 2,066	70 139,932 1,999	56 118,839 2,122	38 80,295 2,113	44 86,528 1,967	46 96,226 2,092	43 87,890 2,044
3,231 2,179,333 675	4,101 2,769,233 675	3,290 2,351,647 715	5,096 3,945,578 774	2,066 1,283,562 621	2,438 1,691,341 694	3,951 2,576,200 652
	2 5,400 2,700	2 5,400 2,700		4 10,800 2,700		1 2,700 2,700
2,878 816,405 284	2,110 1,238,185 587	5,047 1,495,486 296	3,373 3,118,399 925	1,588 716,296 451	1,669 891,136 534	77,891 1,146,179 15
20 26,440 1,322	42 51,323 1,222	47 57,934 1,233	31 38,880 1,254	27 36,352 1,346	25 33,050 1,322	36 45,490 1,264
152 390,357 2,568	230 689,540 2,998	317 806,181 2,543	1,412 4,480,715 3,173	55 168,676 3,067	134 320,761 2,394	153 477,255 3,119
13 43,578 3,352	18 34,830 1,935	26 87,156 3,352	16 46,980 2,936	15 45,846 3,056	10 11,210 1,121	8 37,908 4,739
	4 14,904 3,726	18 89,424 4,968	54 268,272 4,968	3 12,960 4,320		
12 29,160 2,430	14 35,694 2,550	4 10,530 2,633	16 40,014 2,501	7 17,712 2,530	3 7,452 2,484	16 39,690 2,481
5 19,440 3,888	5 19,440 3,888	5 19,440 3,888	5 19,440 3,888			5 19,440 3,888
61 103,680 1,700	39 50,544 1,296	43 87,480 2,034	68 115,344 1,696	36 48,816 1,356	38 49,248 1,296	53 110,862 2,092
69 57,316 831	84 70,676 841	51 42,520 834	130 79,024 608	40 37,228 931	101 68,364 677	59 23,620 400
29 97,578 3,365	48 198,288 4,131	44 170,532 3,876	80 270,000 3,375	19 116,316 6,122	33 78,300 2,373	5 34,452 6,890
	9 21,168 2,352					
120 306,764 2,556	158 377,363 2,388	162 406,361 2,508	152 404,946 2,664	165 442,465 2,682	195 474,930 2,436	189 481,637 2,548
	6 9,720 1,620	6 9,720 1,620		6 9,720 1,620	6 9,720 1,620	
4 7,776 1,944	15 22,464 1,498	22 23,242 1,056	8 11,534 1,442		5 7,452 1,490	55 53,070 965

(3) 塩干・加工品

品目別・出荷地	計	4月	5月	6月	7月	8月
ハム・ソーセージ	171	12	15	38	40	17
福島	227,122	10,886	24,105	44,280	56,937	25,898
	1,328	907	1,607	1,165	1,423	1,523
宮城	4			4		
	5,616			5,616		
	1,404			1,404		
東京	60					
	60,522					
	1,009					
その他	109,290	14,509	10,747	8,744	8,794	8,209
合計	142,847,755	15,170,206	11,781,363	10,812,092	12,474,789	12,130,239
平均単価	1,307	1,046	1,096	1,237	1,419	1,478
福島	1,716	226	257	267	192	152
	1,544,616	208,517	217,122	227,568	162,496	136,653
	900	923	845	852	846	899
北海道	6,353	1,215	648	558	380	390
	5,315,316	649,907	332,139	282,366	402,532	406,070
	837	535	513	506	1,059	1,041
青森	4,101	472	403	300	311	437
	6,417,759	718,649	640,054	485,394	478,977	673,184
	1,565	1,523	1,588	1,618	1,540	1,540
岩手	429	32	20	20	56	40
	5,140,206	444,528	344,736	318,816	900,720	624,672
	11,982	13,892	17,237	15,941	16,084	15,617
宮城	39,251	3,714	4,224	3,895	3,644	2,415
	70,614,206	5,952,724	6,097,458	6,089,830	6,269,722	5,198,579
	1,799	1,603	1,444	1,563	1,721	2,153
秋田	20					
	36,676					
	1,834					
山形	4,275	481	328	102	189	271
	3,360,735	295,683	262,408	274,482	248,258	330,738
	786	615	800	2,691	1,314	1,220
茨城	1,975	522	85	78	104	248
	4,331,908	1,095,036	218,300	211,242	244,266	421,788
	2,193	2,098	2,568	2,708	2,349	1,701
栃木	10			5		
	14,580			7,290		
	1,458			1,458		
千葉	17,109	1,627	1,475	1,360	1,502	1,528
	11,124,969	1,289,964	808,123	624,112	945,780	1,070,477
	650	793	548	459	630	701
東京	5,614	615	470	372	473	403
	5,397,045	481,507	404,604	364,289	541,378	445,317
	961	783	861	979	1,145	1,105
神奈川	4,470	2,056	1,041	111	6	78
	2,274,329	724,248	416,242	38,751	16,200	202,154
	509	352	400	349	2,700	2,592
新潟	13,052	1,245	1,002	1,014	1,025	1,327
	14,263,779	1,255,162	1,191,290	1,061,262	1,104,293	1,430,941
	1,093	1,008	1,189	1,047	1,077	1,078
山梨	50			6		
	72,327			6,156		
	1,447			1,026		
静岡	2,759	1,330	214	76	282	175
	1,709,899	819,979	129,816	45,252	220,212	110,700
	620	617	607	595	781	633
愛知	1,183	191	144	98	135	196
	1,773,197	208,717	165,520	122,340	241,208	351,617
	1,499	1,093	1,149	1,248	1,787	1,794
三重	102					16
	80,290					31,104
	787					1,944
滋賀	15	15				
	19,926	19,926				
	1,328	1,328				

上段：数量=kg
 单位 中断：金額=円
 下段：単価=円

9月	10月	11月	12月	1月	2月	3月
4	15	22	8			
7,776	22,464	23,242	11,534			
1,944	1,498	1,056	1,442			
					5	55
					7,452	53,070
					1,490	965
8,546	9,274	8,149	10,114	6,103	7,345	8,756
11,299,649	11,457,064	12,307,749	14,971,461	8,881,615	10,453,167	11,108,361
1,322	1,235	1,510	1,480	1,455	1,423	1,269
119	131	131	62	95	54	30
112,686	125,336	124,302	69,430	80,239	46,903	33,364
947	957	949	1,120	845	869	1,112
149	475	160	523	212	388	1,255
158,271	720,102	214,635	565,547	240,516	503,226	840,005
1,062	1,516	1,341	1,081	1,135	1,297	669
290	297	304	412	334	274	267
429,377	458,624	445,892	605,564	679,732	404,321	397,991
1,481	1,544	1,467	1,470	2,035	1,476	1,491
8	32	52	92	20	32	25
71,280	327,888	513,216	951,264	189,432	290,304	163,350
8,910	10,247	9,870	10,340	9,472	9,072	6,534
3,272	3,174	3,890	3,587	2,232	2,528	2,676
5,793,443	5,529,195	7,428,389	7,263,790	4,530,011	5,091,892	5,369,173
1,771	1,742	1,910	2,025	2,030	2,014	2,006
			17			3
			34,538			2,138
			2,032			713
358	518	258	237	410	331	792
301,364	250,518	238,203	192,348	270,085	204,401	492,247
842	484	923	812	659	618	622
27	107	82	74	59	391	198
180,468	315,999	270,767	265,902	205,246	535,133	367,761
6,684	2,953	3,302	3,593	3,479	1,369	1,857
			5			
			7,290			
			1,458			
1,335	1,493	1,354	1,992	989	1,125	1,329
769,637	948,750	892,611	1,405,048	717,619	703,644	949,204
577	635	659	705	726	625	714
706	946	178	821	176	155	299
806,029	418,541	299,406	820,660	203,892	223,016	388,406
1,142	442	1,682	1,000	1,158	1,439	1,299
354	144	120	239	126	114	81
243,324	146,448	38,880	194,195	104,004	123,444	26,439
687	1,017	324	813	825	1,083	326
968	1,215	924	1,169	975	1,113	1,075
1,099,210	1,255,808	1,032,960	1,398,541	1,041,131	1,183,963	1,209,218
1,136	1,034	1,118	1,196	1,068	1,064	1,125
18	12	4				10
28,771	22,680	4,061				10,659
1,598	1,890	1,015				1,066
130	104	77	153	33	75	110
78,840	57,132	40,824	81,648	17,496	49,680	58,320
606	549	530	534	530	662	530
117	107	48			97	50
269,916	147,032	46,656			173,536	46,655
2,307	1,374	972			1,789	933
86						
49,186						
572						

(3) 塩干・加工品

品目別・出荷地	計	4月	5月	6月	7月	8月
その他	630	122		57	58	4
兵庫	1,002,192	194,184		107,283	93,442	10,627
	1,591	1,592		1,882	1,611	2,657
和歌山	130	10	20		10	10
	233,280	16,848	33,696		16,848	16,848
	1,794	1,685	1,685		1,685	1,685
鳥取	5,235	568	361	414	322	412
	6,707,748	711,886	458,384	526,305	403,096	474,565
	1,281	1,253	1,270	1,271	1,252	1,152
広島	9					
	59,702					
	6,634					
山口	134	5	2	5	22	12
	153,890	10,476	7,722	11,340	24,030	13,413
	1,148	2,095	3,861	2,268	1,092	1,118
愛媛	401	12	20	6	83	84
	786,305	17,172	28,620	8,014	161,331	167,832
	1,961	1,431	1,431	1,336	1,944	1,998
福岡	267	51	33			11
	412,875	55,093	25,129			12,960
	1,546	1,080	761			1,178

上段：数量=kg
 单位 中断：金額=円
 下段：単価=円

9月	10月	11月	12月	1月	2月	3月
68 110,808 1,630	36 64,152 1,782	20 18,144 907	103 168,264 1,634	36 64,152 1,782	73 102,124 1,399	53 69,012 1,302
15 26,568 1,771	5 8,424 1,685	10 18,144 1,814	25 47,304 1,892	10 19,440 1,944	5 9,720 1,944	10 19,440 1,944
414 546,717 1,321	423 557,046 1,317	447 568,814 1,273	512 665,280 1,299	381 500,476 1,314	533 704,288 1,321	448 590,891 1,319
		5 30,672 6,134	3 11,534 3,845			1 17,496 17,496
4 4,666 1,167	13 19,581 1,506	50 36,029 721	12 13,997 1,166		0 7,452 0	9 5,184 576
100 208,720 2,087	36 76,032 2,112	8 14,040 1,755	8 14,040 1,755		28 62,424 2,229	16 28,080 1,755
8 10,368 1,296	6 7,776 1,296	27 31,104 1,152	68 195,277 2,872	15 18,144 1,210	29 33,696 1,162	19 23,328 1,228

市の花 つつじ
(昭和 48 年 3 月 20 日制定)



市庁舎の落成を記念して制定されました。
市内には、つつじで有名な公園や野生の群落があり、造園・盆栽などひろく一般に栽培され、開花時には美しい花が人々を楽しませています。